In Situ Technologies for the Remediation of Contaminated Sediments

Federal Remediation Technologies Roundtable Meeting June 5, 2008



Kelly Madalinski Office of Superfund Remediation and Technology Innovation madalinski.kelly@epa.gov or 503-326-6831

In Situ Treatment and Reactive Capping

- > Advantages
- Challenges
- Status
- Trends



In Situ Treatment – Continued Interest

- Permanence and preference for treatment
- Perceived cost advantages and implementation time
- > 2006 National Institute of Environmental Health Sciences (NIEHS) Funding Opportunity – Superfund Basic Research Program
- > 2004 SERDP/ESTCP Expert Panel Workshop (Charlottesville, VA)
- > 2004 EPA Remediation Technologies Development Forum Workshop (Baltimore, MD)

Means of Achieving Treatment


Based on mechanism

Sequestration

- Reducing contaminant exposure (bioavailability)
- » Focus on Activated Carbon
- » Hunters Point Naval Shipyard, San Francisco Bay, CA
- » Grasse River, Massena, NY

Biological and Abiotic Degradation

- » Destroying/transforming contaminants
- » Biological
- » Abiotic degradation



Challenges – Emplace, Contain, Assess

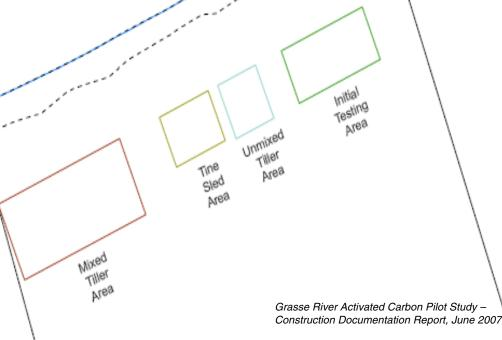
Engineering

- Deliver amendments/reagents
- Ensure adequate mixing
- Keep amendments/reagents in place
- "Process Level" Challenges
- Strong Adsorption
 - » High organic content
 - » Hydrophobic chemicals
- Low permeability
 - » High percentage of silts/clays



Grasse River, NY Demonstration

- PCB contamination (4-13 ppm) in 0.5 acre demonstration area
- Applied activated carbon (AC) to top 3 to 6 inches of biologic active zone
- PCB uptake testing in lab showed optimal reduction in benthic organisms with 2.5% AC (dry weight)
- Test roto-tiller and tine sled placement equipment



Grasse River Demonstration

- AC dosage ranged 3.2% to 5% (dry weight) in top 3 inches
- > 18,000 lbs of AC applied
- Water column PCB data indicated small increases adjacent and downstream of pilot study
- Greater small-scale variability observed with tiller than tine sled
- > 2 year post monitoring



PRP sponsored web link: http://www.thegrasseriver.com/2006_ActCarbon_Pilot.htm

Status and Trends

- Research efforts are underway (e.g., NIEHS SBRP and SERDP/ESTCP)
- Multiple field tests will continue to be necessary
- Questions (inevitable) on long-term performance
- Low-impact delivery systems being developed (e.g., SediMite[™])
 - » Menzie, Ghosh, et al.
 - » Agglomerate containing treatment reagents
 - Conceptually, sinks to sediment surface and resists resuspension



NIEHS – Superfund Basic Research Program

- Stanford: Activated Carbon as a Multifunctional Amendment to Treat PCBs and Mercury (Richard G. Luthy)
- UC Merced: Sequestration and Immobilization of Metal and Metalloid Contaminants in Sediments (Peggy A. O'Day)
- > UM Baltimore County: Pilot-scale Research of Novel Amendment Delivery for In-situ Sediment Remediation (Upal Ghosh)
- UT Austin: Funnel and Gate Innovations Stabilization and Treatment of Contaminated Sediments (Danny Reible)
- U Missouri Rolla: In-Situ Sediment Remediation Using Benthic Waterjet Amendment Placement (Joel G. Burken)
- Medical U South Carolina: Integrating microbial biostimulation and electrolytic aeration to degrade POPs (Harold May)
- Northeastern U: A reactive mat to remediate contaminated sediments and reduce health risks (Thomas Sheahan)

http://tools.niehs.nih.gov/sbrp/programs/index271.cfm

Capping

Functions

- » Physically isolate contaminated sediments
- » Stabilize sediments
- » Reduce chemical flux to benthic organisms and water column

Habitat Layer
Armor Layer
Isolation Layer
Mixing & Variation Allowance
Underlying Sediment

EPA Sediment Remediation Course 2005, Chicago, IL

- Sand material typical design
- Applied at a number of sites http://www.sediments.org/capping-chart.html

Why Reactive Caps?

Enhance control of contaminant migration (flux)

- » Increase sorption capacity
- » Facilitate degradation

Deliver amendments in a controlled manner

Potentially address

- » NAPL residual present or expected
- » Gas (NAPL) releases
- » Manage consolidation effects
- » Limit loss of water depth



Reactive (Treatment) Materials

Demonstrated

- Activated Carbon or other carbon sources
- > Organoclays
 - » NAPL control
- Phosphate additives (Apatite)
 - » Metals
- Zero valent iron
- Oxygen or hydrogen release compounds
- **Biopolymers** (Knox research)
 - » Can bind metals and organics

Speculative

Installation

http://www.aquatechnologies.com/projects_sedimentcap.htm



Cap Completion Report for Anacostia River, December 2004



Reactive Core Mat[™]

Nonwoven fabric filled with reactive material

http://www.sedimentremediation.com/rcm.htm







Demonstrations and Applications

Anacostia River, Washington, DC Sand » Demonstration of several Cell AquaBlok materials/designs Cell » Implemented in 2004 » PAHs and metal contamination Apatite Cell McCormick and Baxter Coke Control Breeze **Creosoting Site, Portland, OR** Cell Cell St. Louis River/Interlake/Duluth Tar Site, Duluth, MN EPA SITE Report (540R07008,

McCormick and Baxter Creosoting Company Superfund Site

Creosote NAPL contamination in soils, groundwater, and sediments



Control of NAPL groundwater seeps

- » Organoclay applied in bulk
- » 600 tons in 2004

Control of NAPL gas releases

- » Organoclay mats applied in 2005
- » 35,000 square feet

Reactive Cap Layout at McCormick and Baxter

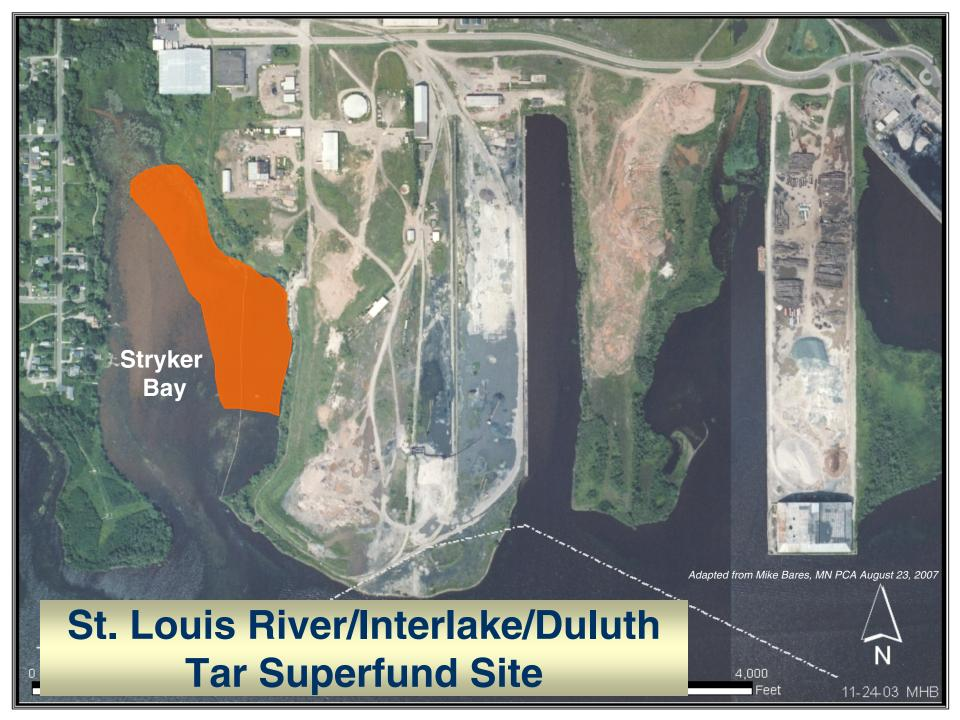
Legend

Gabourlace Camter Wall	
🚳 Boulder Cluders and Rock Wound	
BIB Riprop Amor	
🔄 Riprap Armon (elevations not eurosys	63
Sediment Cap Boundary	
🚾 Organoday Mata (double layer) 👘	
🔝 Organoday Mats (single layer)	
Cryanoday Granular	
🧱 Hist Spot Treatment (thickened cand)	299
Kritoulated Concrete Block	
6-inch Minus Rock Annor	
10-inch Minus Rock Armor	
Impermeable Cap	
Earthern Soll Cap Boundary	

HURSDAY AND TO MINUT ROOM CHEM DAYS THAT TO AT BOOM

Winsele Cov

Second Five-Year Review Report <u>McCormick and Baxt</u>er, September 2006



Reactive Cap Applied at Stryker Bay, MN



- Activated Carbon
- > 550,000 ft²

3-Foot Cap Mike Bares, MN PCA August 23, 2007 19

Surcharge Cap Material Placement at Stryker Bay, MN

10/14/2006

Mike Bares, MN PCA August 23, 2007

Status and Trends

Number of field applications

- » <10 (Reactive Mats)</p>
- » NAPL PAH contamination
- » Beach heads/shallower depths

Research efforts underway

Other "active" cap designs

- » Aquablok[™] (SITE evaluation report)
- » Geocomposite material
- » Funnel and gate approach

Concerns

- » Seepage (not a substitute for source control)
- » Monitoring/change out
- Start-up of EPA project to summarize applications



