# Yucca Mountain Project

Radionuclide getter materials (collaboration with Sandia National Laboratory)

High temperatures and rad flux precludes the use of organic ligands




#### Yucca Mountain

Need nanoporous getter materials to sequester any radionuclides that might escape from the SNF in the repository

#### Two parallel pathways:

- •Nanoporous ceramic oxides coated with reactive interfaces (SNL)
- •Nanoporous metal phosphates (PNNL)



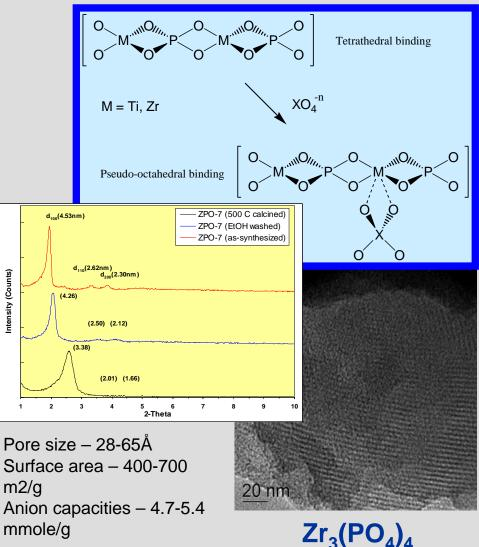
### Battelle

POC: Shas Mattigod

### **Mesoporous metal phosphates**

The major long-term concern at YMP are the actinides (esp. Np), as well as radioiodine and Tc-99.

- Mesoporous metal phosphates are inherently bifunctional (i.e. can bind both anions and cations)
- Maximize functional density while maintaining an open pore structure
- Literature precedent indicates that these materials are inherently cationic and have high anion exchange capacities.
- Structurally, they should be well-suited for TcO4sequestration, as well as actinides



#### Battelle

POC: Shas Mattigod

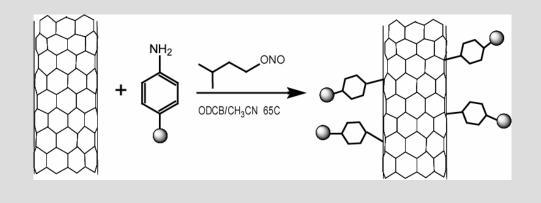
### Chemically Modified Carbon Nanotubes

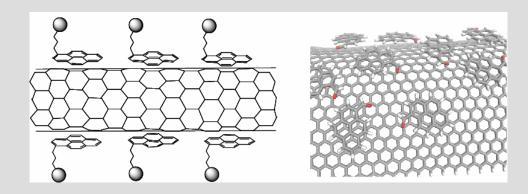
CNT's have high thermal and electrical conductivity and can be used for selective and reversible sorption.

There are two strategies being used to chemically modify CNT's:

Covalent and non-covalent functionalization

These functional CNT's are being studied for preconcentration of organic signature compounds, heavy metals, radionuclides and  $CO_2$ 

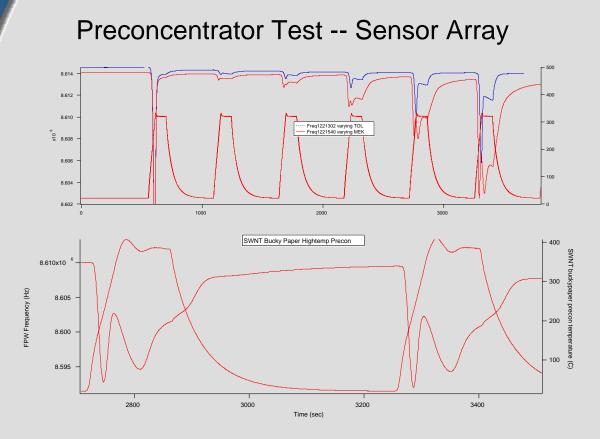





#### Battelle

POC: Chris Aardahl

### Preconcentration of Organic Signatures on Carbon Nanotube Composites



CNT's can serve as highly effective, and reversible, sorbent materials for preconcentration.



#### Battelle

POC: Chris Aardahl

### Fe and Fe-oxide Nanoparticles

Useful as an in situ reductant for DNAPL's, chromate, etc.

What do we need to know about Fe and Feoxide nanoparticles to understand their chemical properties?


What properties of iron nanoparticles change the reaction path and why?

Find appropriate ways to make, handle and characterizing the Fe and Fe-Oxide nanoparticles.


Unlike vacuum studies of supposedly inert materials, we are interested in the behavior and characterization of reactive metals in an aqueous environment.

Oxide covered Fe(0) iron surface

Battelle



Magnetron Sputtering




**RESS** grown particles

POC: Don Baer





Fe(CO)5




### Behavior of Fe and Fe-oxide nanoparticles

Suspending the particles in a solution of TTAB results in a predominantly magnetite(or maghemite) particles.





Suspending the particles in water results in mostly lepidocrocite spicules and some magnetite particles, which are often attached to the spicules.




Battelle

Toda

POC: Don Baer

Suspending the particles in a solution of TTAB results in a heterogeneous mixture of magnetite, lepidocrocite (crumpled sheet morphology).





Suspending the particles in water results in mostly lepidocrocite sheets and some magnetite.

Zhang

## **Nanomaterials Needs**

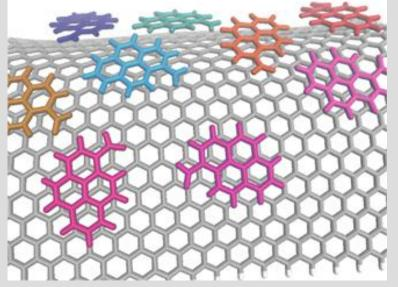
Recently (March 2004), an NIEHS workshop on nanomaterials and the environment concluded:

- Need additional work in the design and synthesis of new nanomaterial phases
- Better understanding of surface reactivity (environment, contaminants, etc.)
- Better understanding of how nanomaterials behave in the environment (mobility, dispersability, bio-fouling, etc.)
- Integration of nanomaterials with existing technology (e.g. nanoparticles into GAC)
- Nanomaterials to empower remote sensing, to support remediation efforts

### Nanomaterials for Environmental Remediation

- PNNL research is actively aimed at solving problems associated with contamination from heavy metals, radionuclides, organics, DNAPL's and greenhouse gases.
- Environmental remediation requires functional nanomaterials, and the ability to tune functionality
- PNNL is currently developing environmental remediation technologies based on MP ceramics, nanoparticles and CNT's.
- Multiple material foundations allows materials to be tailored for a wide variety of application conditions (both *in situ* and *ex situ*)

CNT's chemically modified through pi-stacking



#### Path forward – we need :

- Better and more sophisticated characterization tools
- Design and synthesis of new *functional* nanomaterial phases
- Better understanding of how nanomaterials behave in the environment

#### Battelle