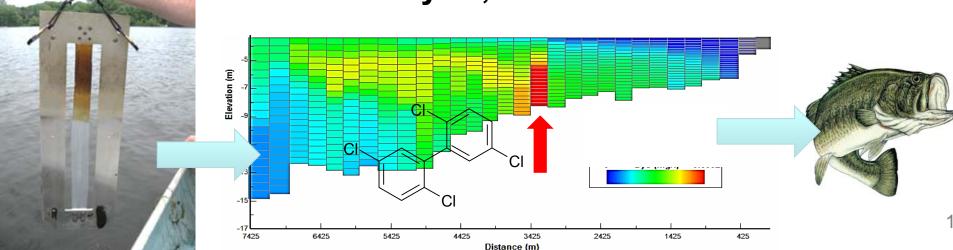


Combining Mass Balance Modeling with Passive Sampling at Contaminated Sediment Sites to Evaluate PCB Sources and Food Web Exposures

Philip Gschwend & Eric Adams, MIT Mandy Michalsen, ACoE, and Katherine von Stackelberg, NEK Assoc & HSPH Federal Remediation Technologies Roundtable May 11, 2016



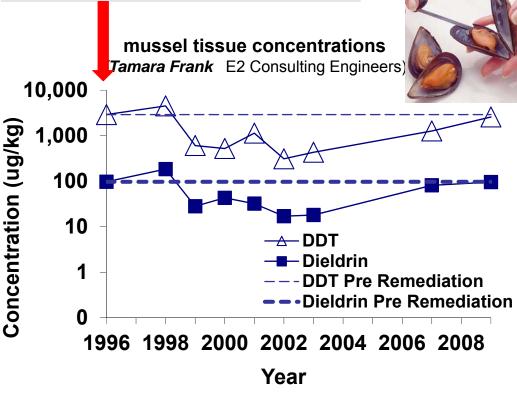


Bkgd: some "clean ups" don't work based on food web!

e.g., DDT



107,000 tons of sediment were removed from the waterways and transported to disposal facilities.



=> missed sources?

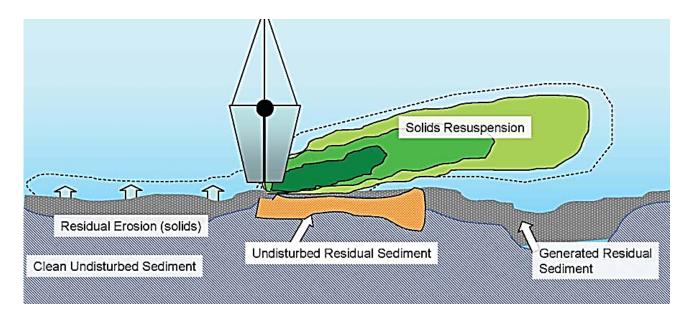


Bkgd: Sediments not always biggest source!

...for completed dredging projects...

post-dredging residual levels ...often greater than the cleanup levels

(Bridges et al., 2008)



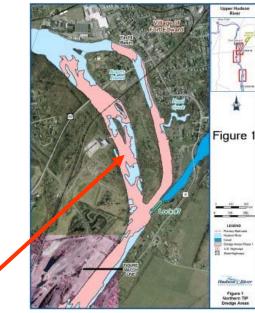
other **SOURCE(S)** can lead to re-contamination.

e.g. point sources 10/20, runoff 8/20, residual sediment 8/20; other 3/20 (Nadeau & Skaggs 2006)

Bkgd: Large \$\$\$\$\$\$

e.g., PCB clean up in the Hudson River



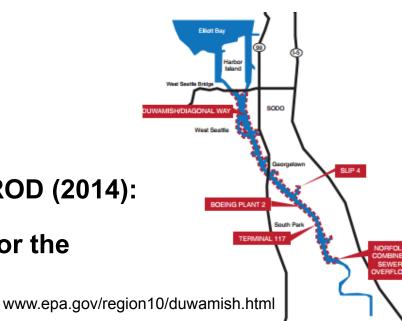


cost ~\$700 million

Copyright 2007 by United Press International

likewise for Lower Duwamish Waterway, ROD (2014):

"Total estimated net present value costs for the Selected Remedy are \$342 million..."

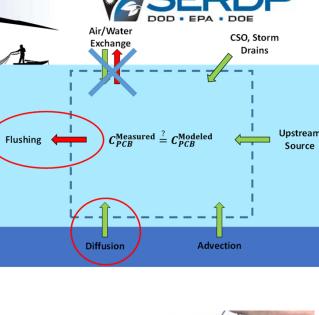


Objectives

i. Mass Balance Model (MBM) => do MBM estimated conc's match measures?

ii. Passive Sampler methods to ID hypothesized sources and "drive" the Mass Balance Model

iii. integrate with Food Web Model (FWM) using MBM description of exposure field, is FWM biouptake consistent with measured body burdens?

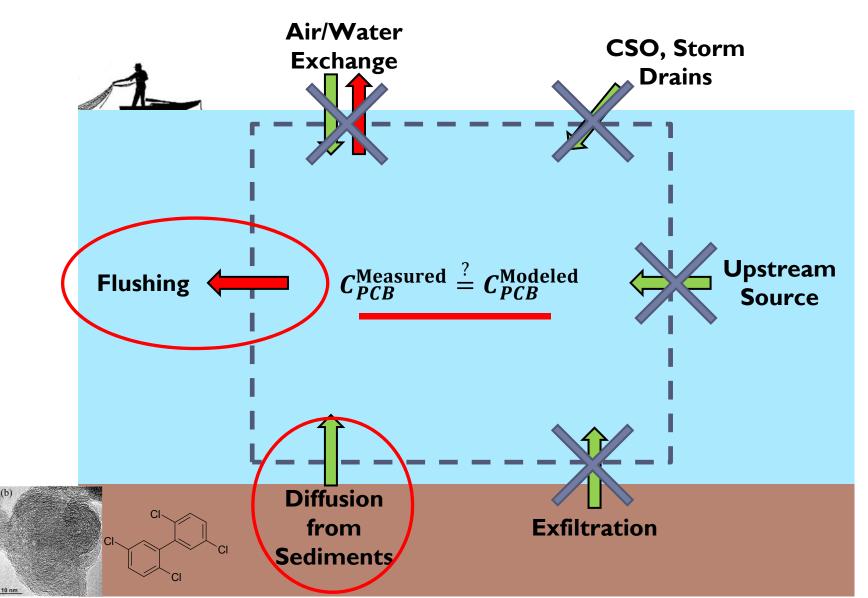








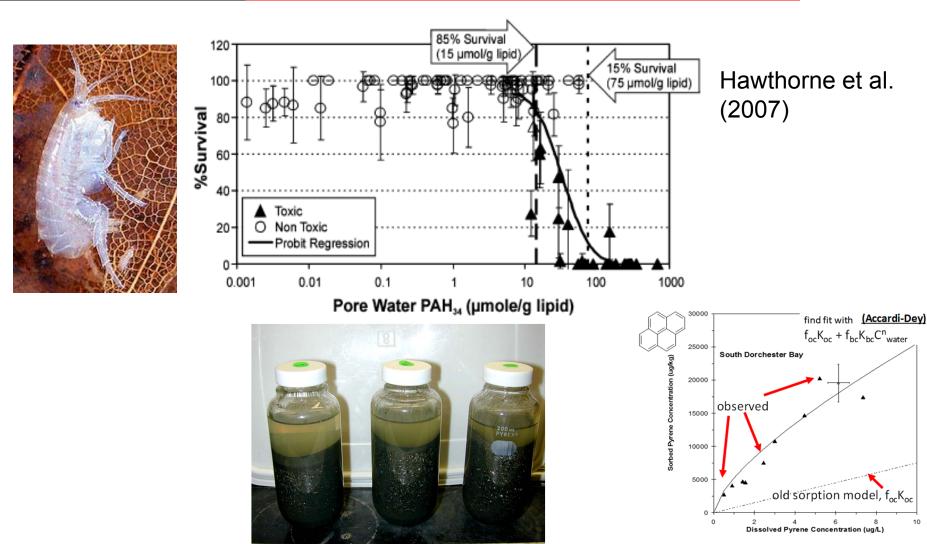
Approach: Start "Simple"



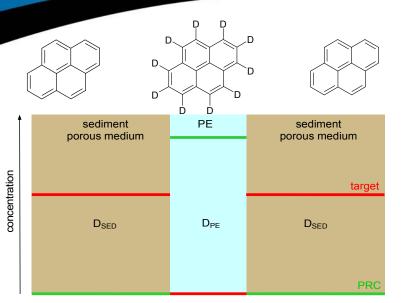
(b)



Bkgd: know mobility & tox' "freely dissolved conc's" => need water column AND porewater conc's





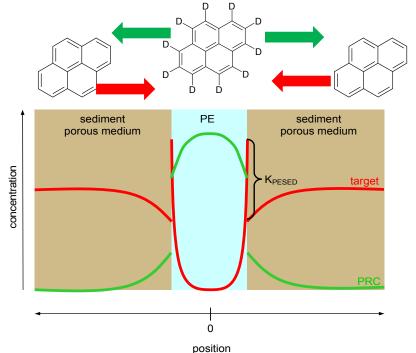




Fernandez et al. 2009, Apell & Gschwend, 2014

at time = 0 with PRCs





at later time

use **loss of PRCs** to calculate fractional approaches to equilibration (function of site & compound)

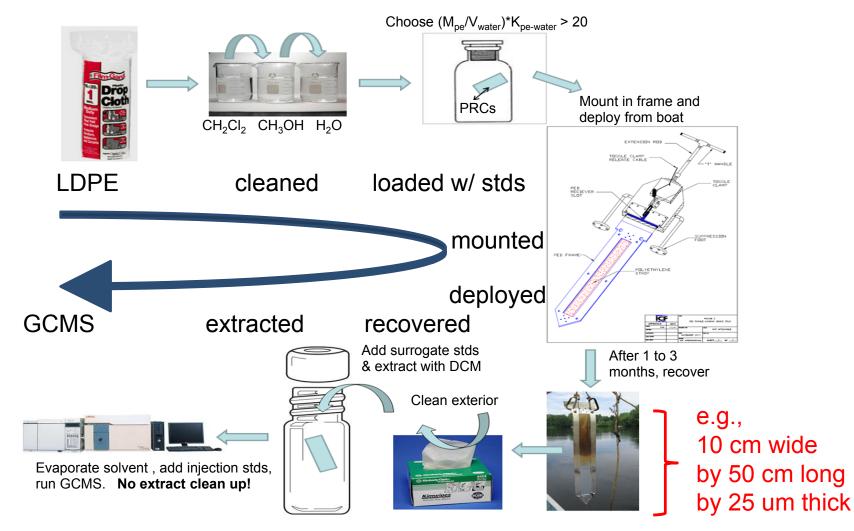
use that result, to extrapolate target uptake to $C_{pe}(\infty)$

=>
$$C_{water} = C_{pe}(\infty) / K_{pew}$$



Bkgd: PE Methods

Gschwend et al. 2012





Can deploy via divers, but also from vessels





bed & water samplers



deployment all depths ~10 min Bill Jaworski

Marine Sampling Systems Inc

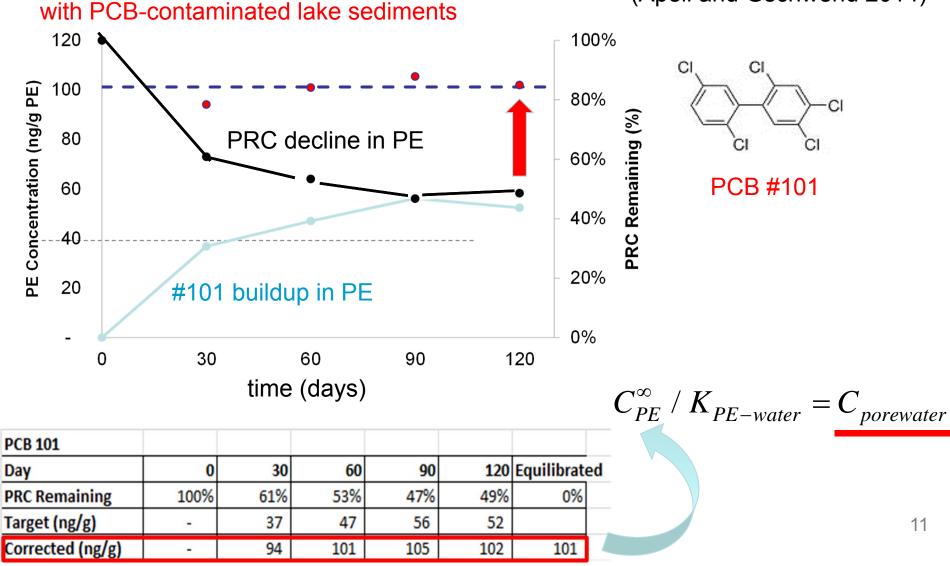
recovery system from boat

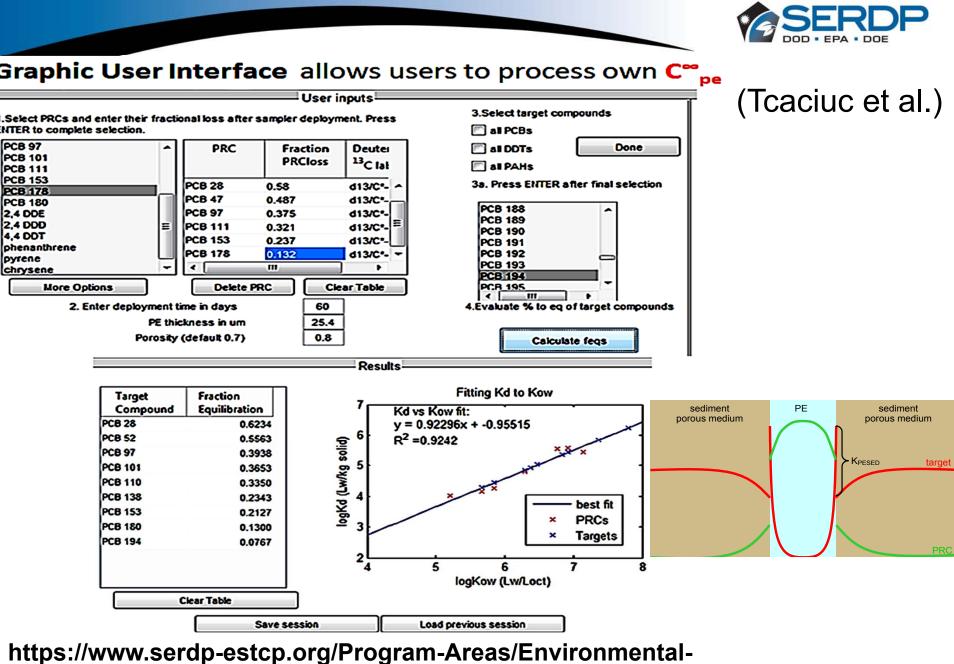
PE sheets 10 cm wide by 60 cm long by 25 um thick



Bkgd: Use PRCs to Find C^{∞}_{PE} (lab tests)

(Apell and Gschwend 2014)

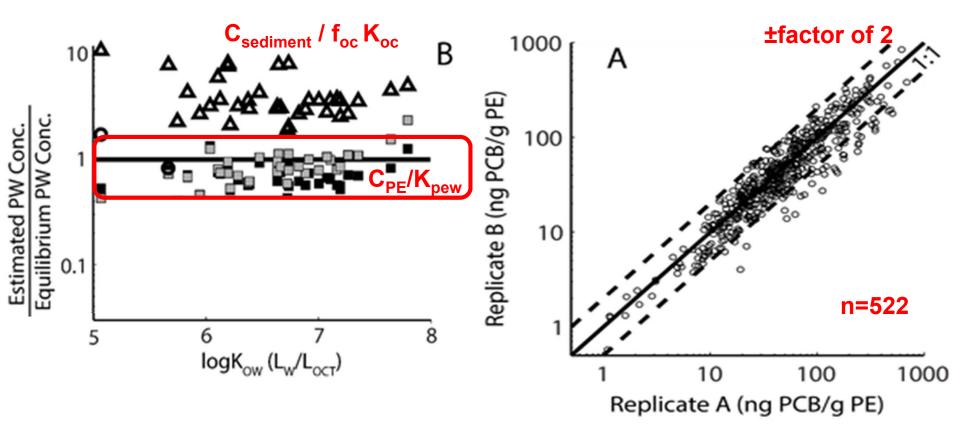


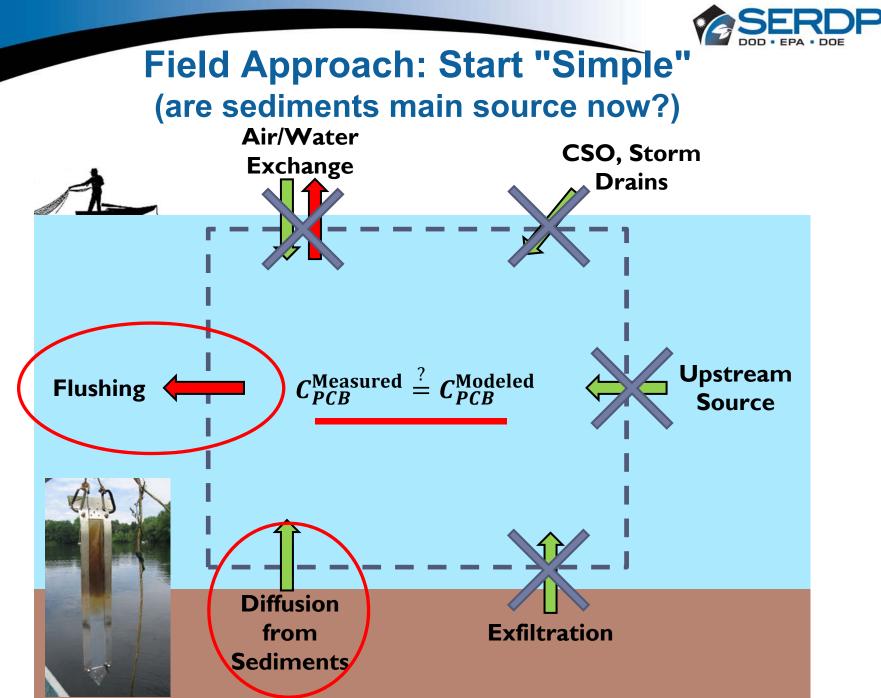


Restoration/Contaminated-Sediments/ER-200915 => User Manual & Matlab



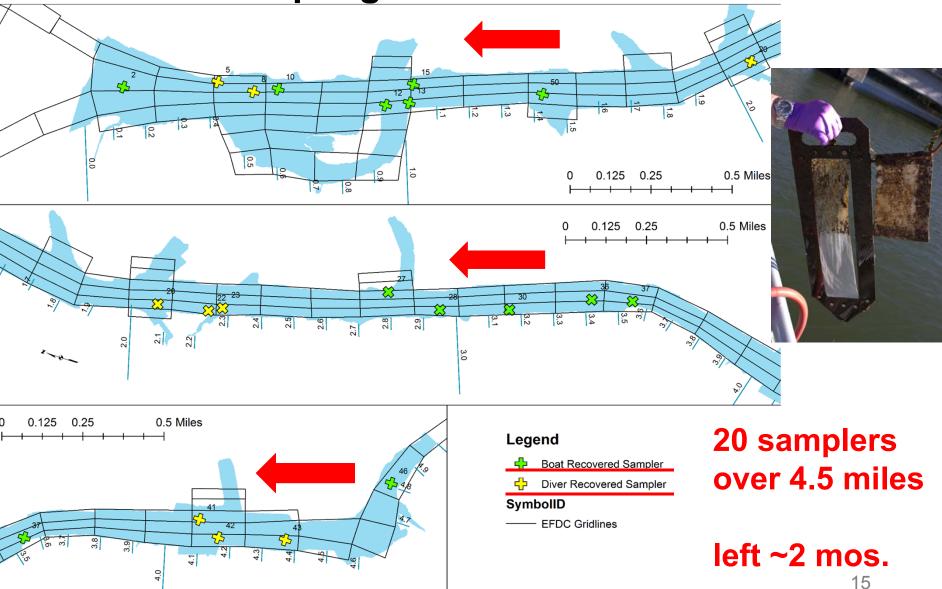
Accuracy and Precision *in situ* in the LDW (Apell) (Nov 2012-Jan 2013)

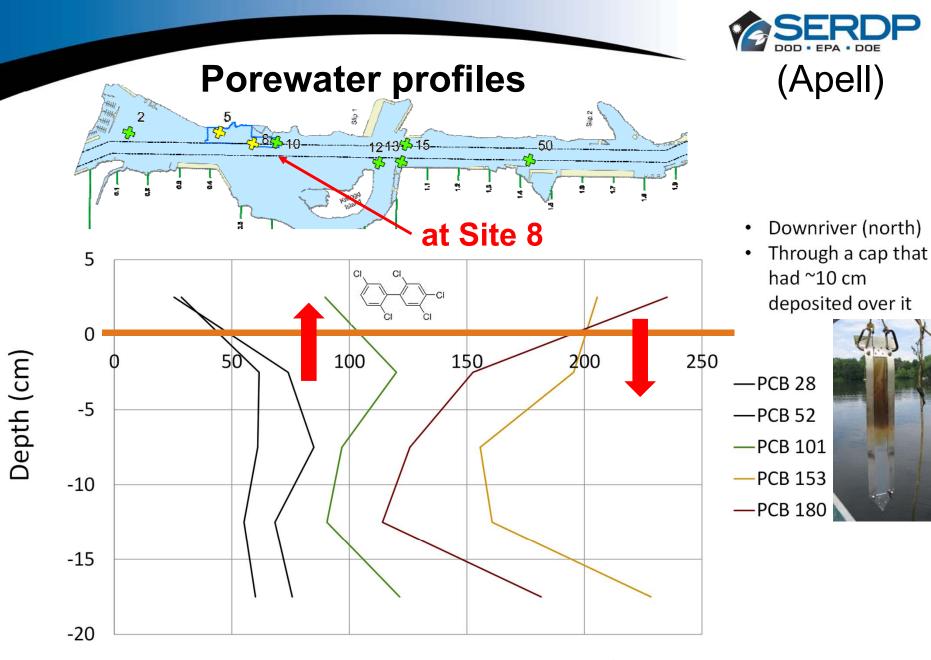






LDW sampling summer-fall 2014

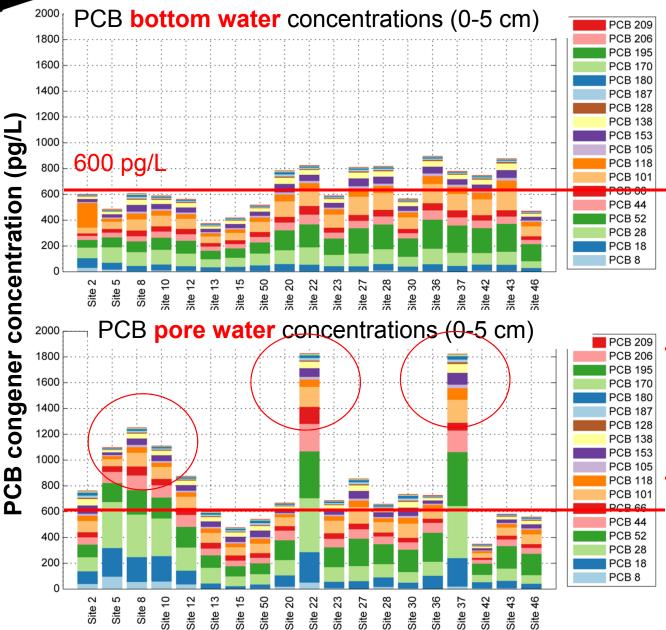




PE Concentration (ng/g PE)



LDW sampling



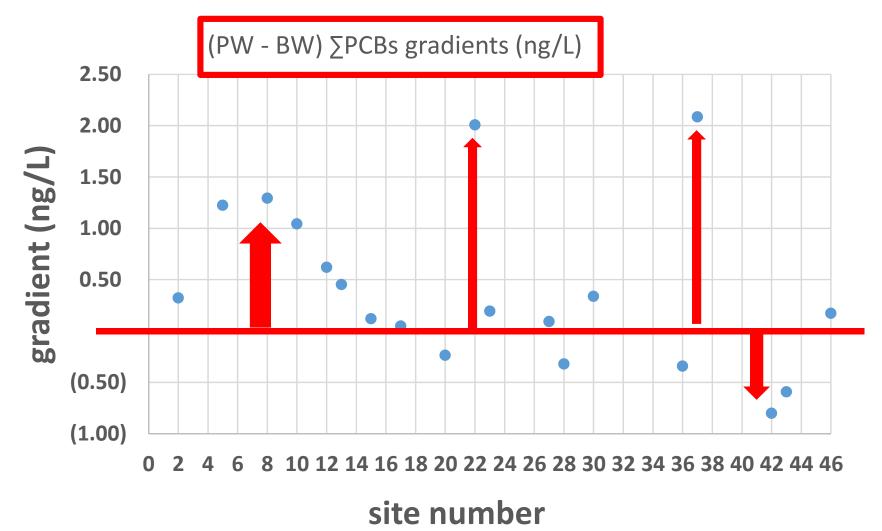
(Apell et al.) ∑"NOAA 18"

x 2 ≈ **1.4 ng/L**

see some "hotspots" factor of 2



Results => bed-water gradients





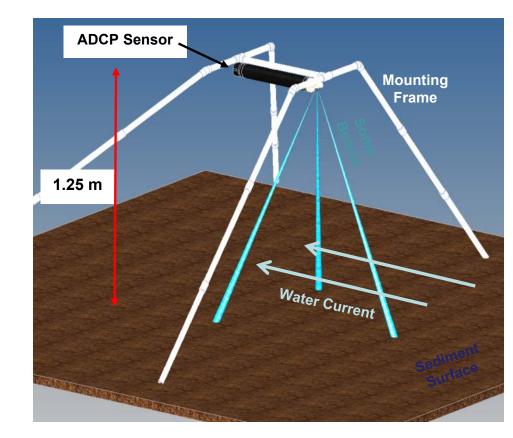
Results: Boundary Layer with ADCP (Prendergast)

If Flux = - D_{water} (C_{porewater} - C_{bottom water}) / δ_{boundary layer}

need $\delta_{\text{boundary layer}}$

- downward-facing ADCP deployed on river bottom
 - Eight locations

15 minute intervals





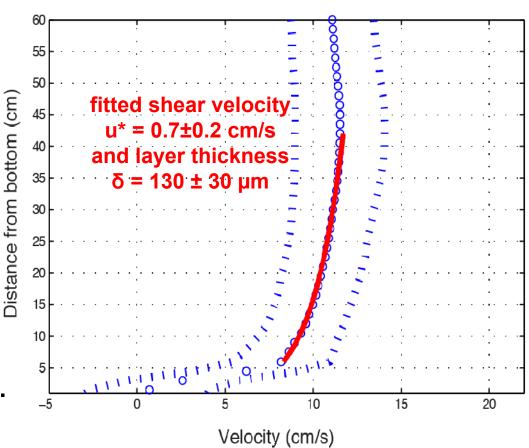
(Prendergast)

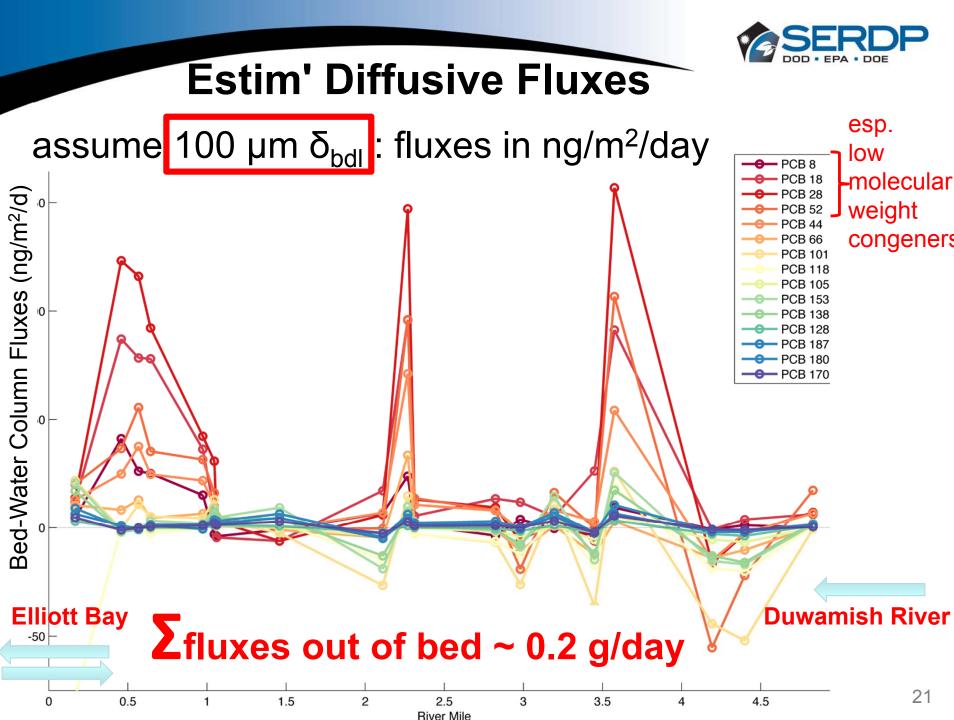
Results: Boundary Layer with ADCP

Eight locations water boundary range 50-250 µm

varying as expected with current/tide

results lower than
 2009 EFDC model calibrated value of 400 µm.

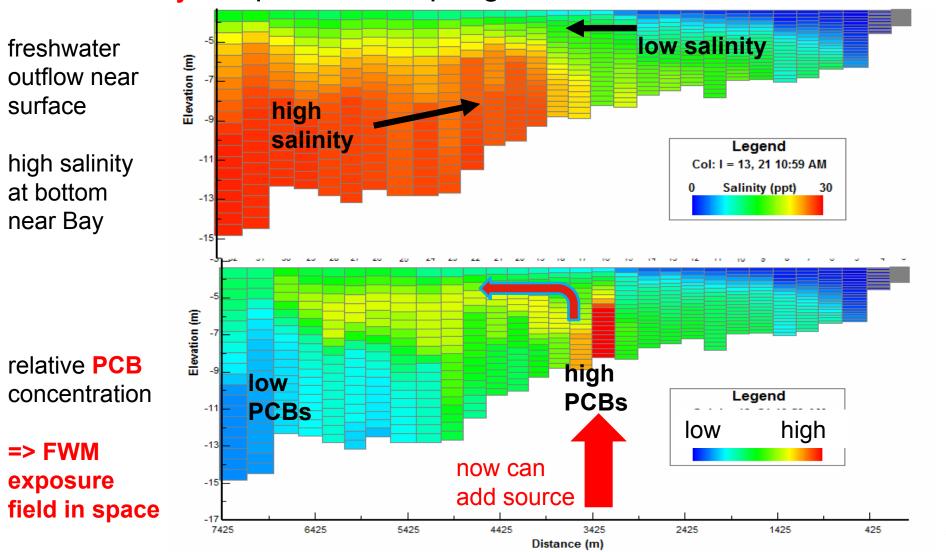


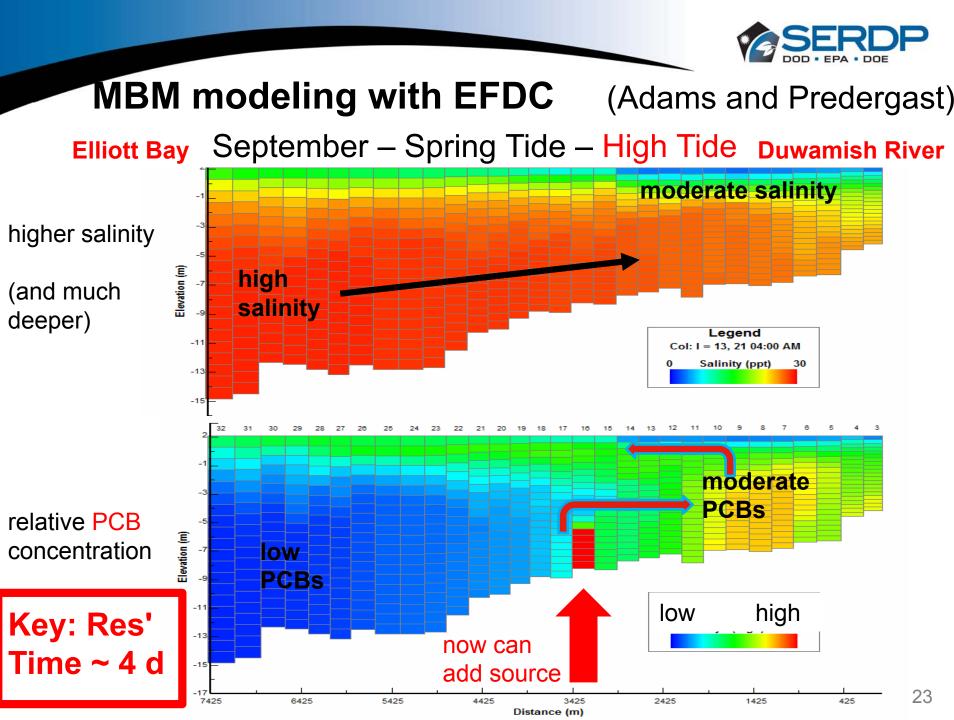




MBM modeling with EFDC (Adams and Predergast)

Elliott Bay September – Spring Tide – Low Tide Duwamish River







Putting in all together

Prendergast, Apell, et al.

1. average porewater-bottom water gradient was 400 pg ∑PCBs/L (N=19)

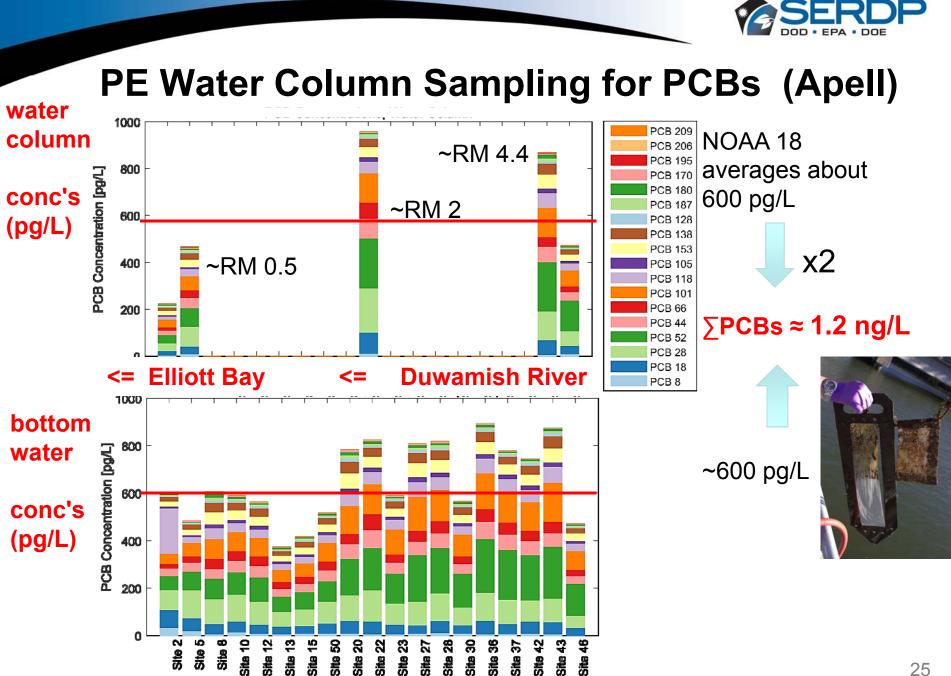
assuming water-side controlled diffusive exchange ($D_{water} = 4E-6 \text{ cm}^2/\text{s}$) (with a boundary layer thickness 0.01 cm)

computed flux: 1.5E-16 g∑PCBs /cm²/s

LDW bottom area (8000 m x 200 m) about 1.6x10¹⁰ cm² so total flux from the bed sediments about **0.2 g/day**

2. the EFDC suggests a hydraulic residence time of about ~4 days in LDW estuary

3. implies accumulate about **0.8 g** \sum PCBs at steady state in LDW





Putting in all together

Prendergast, Apell, et al.

- 1. total flux from the bed sediments about **0.2 g/day**
- 2. the EFDC suggests a hydraulic residence time of about ~4 days in LDW estuary
- 3. fluxes => accumulate about **0.8 g** \sum **PCBs** at steady state in LDW
- 4. using PE samplers in LDW water, "NOAA Status and Trend 18 PCBs" x 2

= about **1.2 ng/L**

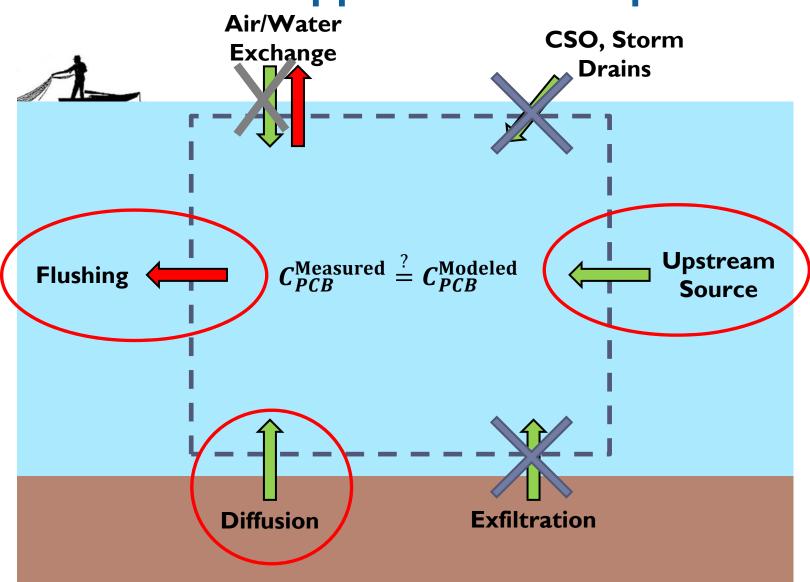
LDW volume is about 1.6×10^{10} L, so total PCB load in water is about $20 \text{ g} \sum \text{PCBs}$

5. with 4-day residence time, implies have input of PCBs 5 g/day!

Sediment diffusive fluxes ~20-30 times less!



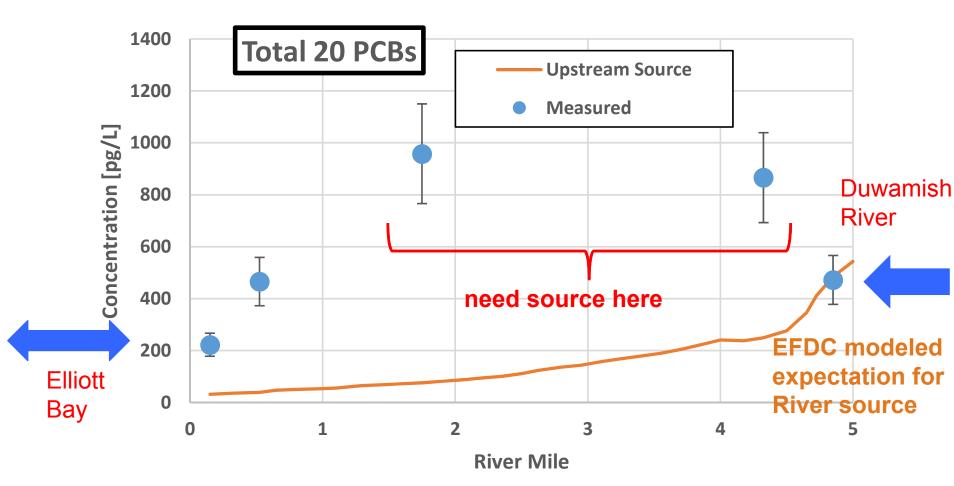
Technical Approach: Add Upstream





Upstream Source?

(Apell, Prendergast)





Option: Bed-Water Fluxes Inc' Due to Bio-irrigation

WASHINGTON STATE DEPARTMENT OF **ECOLOGY**

Using Sediment Profile Imaging (SPI) to Evaluate Sediment Quality at Two Cleanup Sites in Puget Sound

Part I – Lower Duwamish Waterway

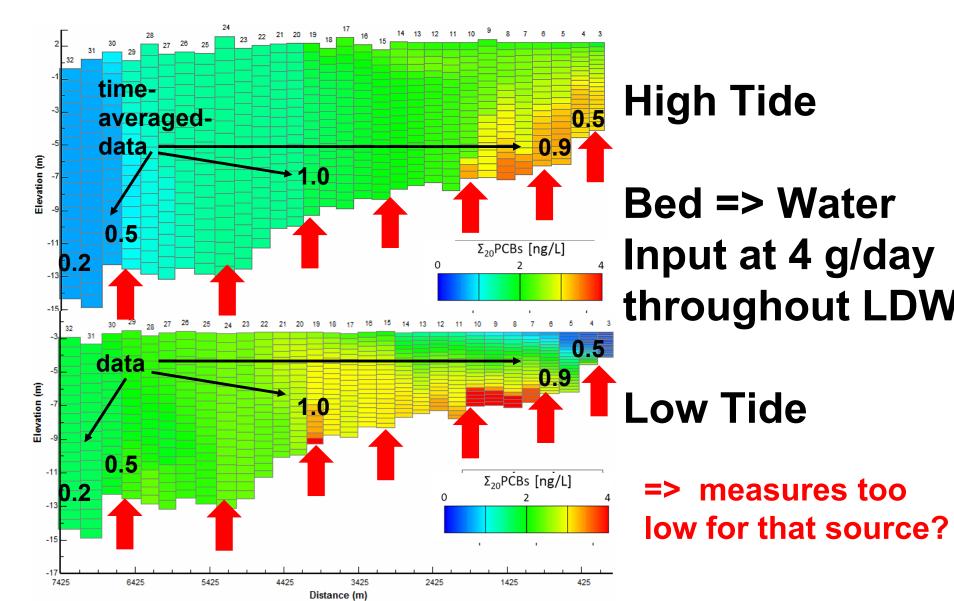
July 2007

Publication No. 07-03-025



Germano and Associates

Option: Bioturbation EnhancedImage: Constraint of the second second



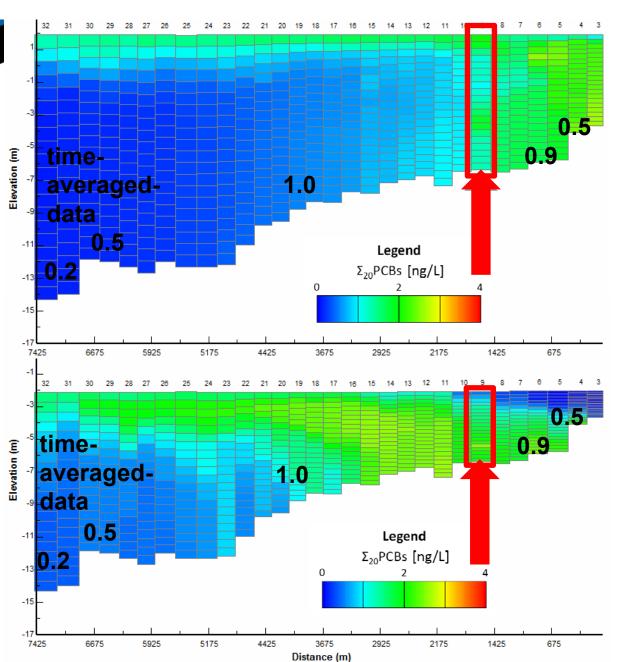




Option: Resuspension & Desorption?



Option: Local Resuspension Source





(Prendergast) **High Tide**

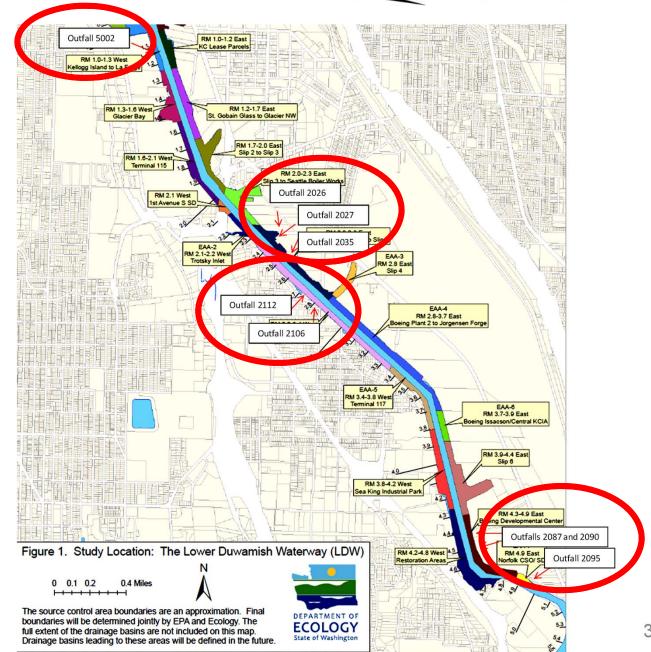
Bed => Water Input at only RM 3.5 adding 4 g/d Throughout Water Column

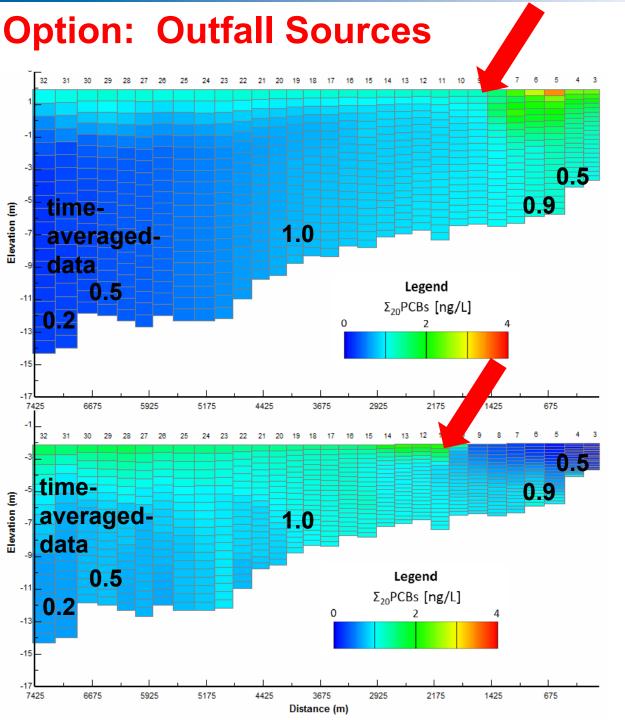
Low Tide

=> not too bad



Option: Outfall sources into LDW surface?







High Tide

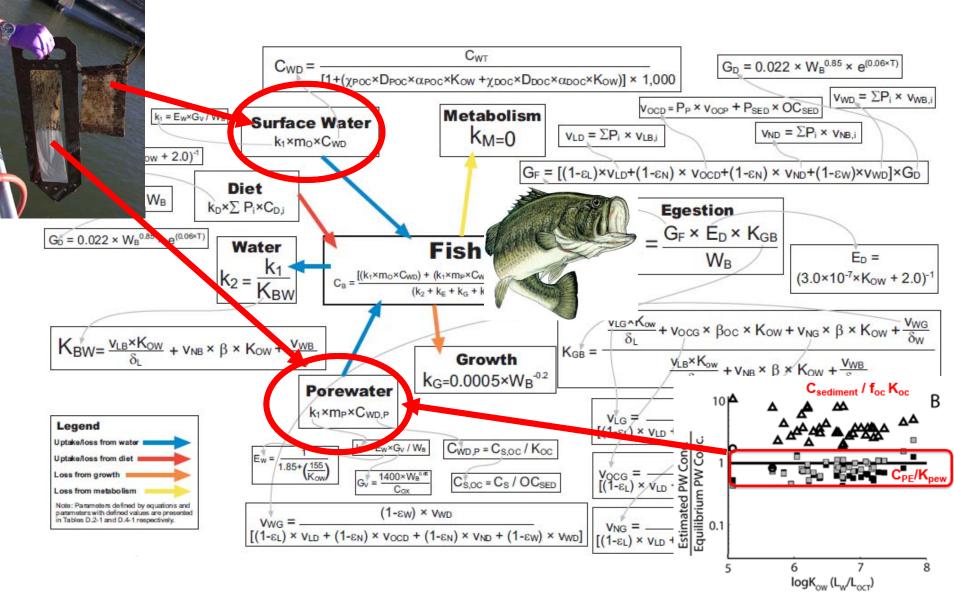
Bed => Water Input at Surface near RM 3.5 adding 4 g/d

Low Tide

=> need surface water data

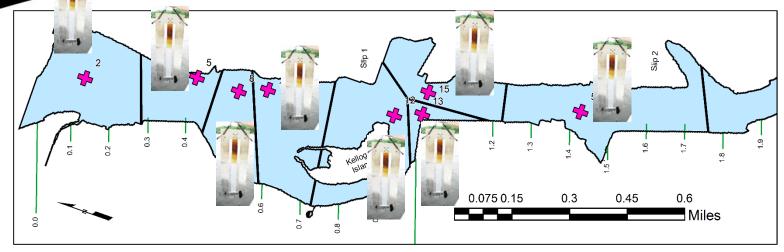


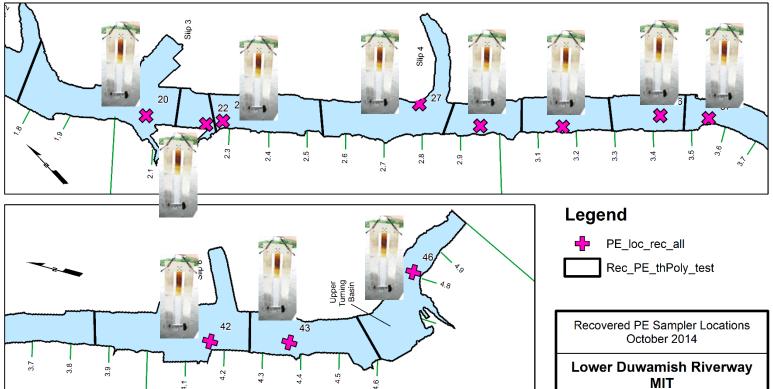
Exposures => Food Web Model (after Gobas)

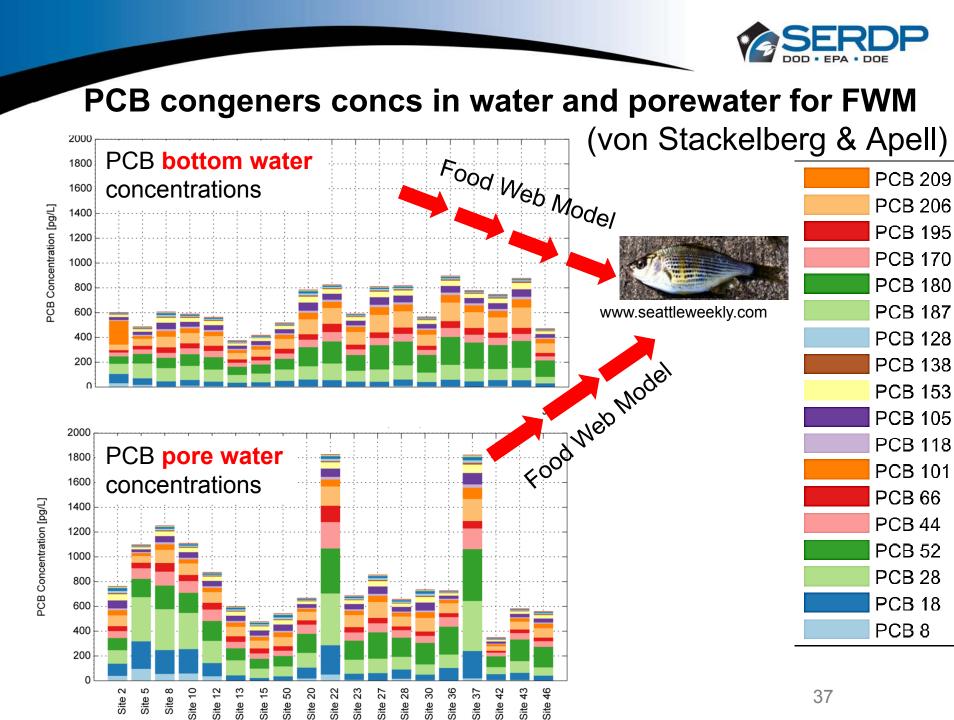


FWM: Thiessen polygons











Summary

 PE passive samplers => water and porewater concentrations (at sub parts per trillion levels! averaged over weeks)

2. Mass balance modeling integrates water data, "points" to most important sources (guide remediation) provides "exposure field" in space and time

3. Food web modeling should translate the exposure field to quantify risks (decisions)





Acknowledgments SERDP/ESTCP/US ACoE for funding

Kristen Kerns (ACoE) Dan Prendergast (MIT) Fidele Bingwa (MIT) Rose Wang (Tufts) Jenn Apell (MIT) John MacFarlane (MIT) Megan Burke (MIT) Tim Thompson (SEE) Earl Hayter (ACoE) Dave Michalsen (ACoE) EPA Divers (Sean Sheldrake et al.) Bill Jaworski (Marine Sampling) Analytical Resources Inc.

