

# Recognizing Critical Processes and Scales in Conceptual Site Models for Decision Support at Sites of Groundwater Contamination

Allen M. Shapiro U.S. Geological Survey, Reston, VA


Acknowledgements:

U.S. Geological Survey Toxic Substances Hydrology Program





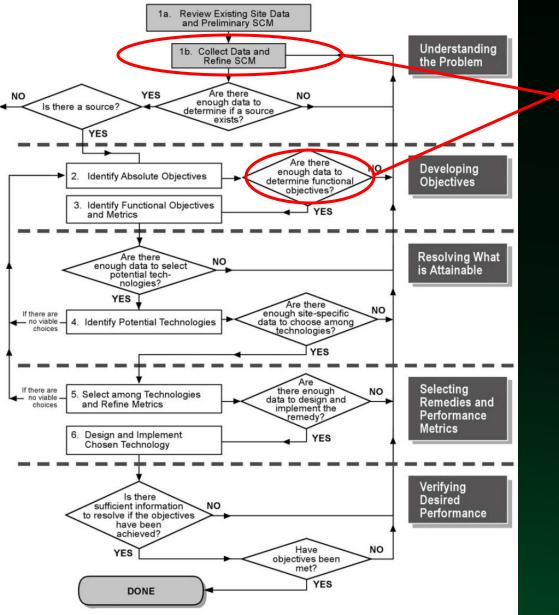
# Management Decisions at Sites of Groundwater Contamination



Absolute Objectives: Higher order community and societal (stakeholder) requirements (e.g., mitigate human and ecological adverse health effects, minimize disturbances to community, adherence to drinking water standards, etc.)

Functional Objectives: Operational goals that lead to successful achievement of absolute objectives (e.g., prevent off-site migration, source zone reduction/removal, reduction of concentrations to MCLs, etc.)

National Research Council, 2005, https://doi.org/10.17226/11146




*Functional objectives* are the driving force for establishing & refining a Conceptual Site Model (CSM) and data collection to implement functional objectives...

## Six-Step Process for Source Remediation

National Research Council, 2005

SCM = Site Conceptual Model

Functional objectives are like an elephant . . . they can appear to be large and cumbersome. . .



... require conceptualizing and synthesizing operational, physical, and biogeochemical processes over multiple spatial and temporal scales...

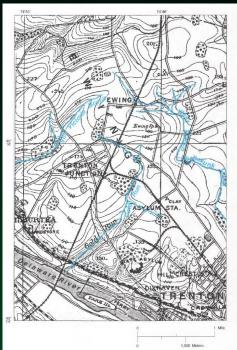
## Functional objective: Mitigating off-site migration

Source zone characterization...source zone architecture and fluxes, chemical phases, solid-phase reactions, biogeochemical process, etc...

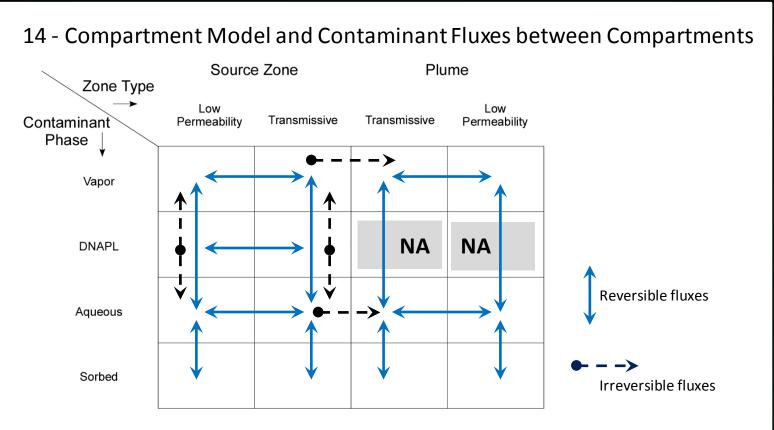


Local and regional groundwater flow and contaminant transport... local and regional geologic controls, hydrologic & topographic controls, surface water drainages, chemical attenuation processes, etc....






#### Conceptualization of Subsurface Contaminant Storage and Transport: Organic contaminants



(modified from Sale et al., 2008; Sale and Newell, 2011; ITRC 2011)


Functional objectives are like an elephant . . . they can appear to be large and cumbersome. . .



How do you eat an elephant ? . . . One bite at a time. . .

... identify those processes at spatial and temporal scales that dominate process outcomes...


#### Conceptualization of Subsurface Contaminant Storage and Transport: Organic contaminants




(modified from Sale et al., 2008; Sale and Newell, 2011; ITRC 2011)

#### □ Mitigating off-site contaminant migration in fractured rock


Discussions of the complexity of fractured rock aquifers (Site Characterization, Modeling, and Applications to Waste Isolation and Remediation)



National Research Council. 1996. https://doi.org/10.17226/2309.




National Research Council. 2013. https://doi.org/10.17226/14668.



National Academies of Sciences, Engineering, and Medicine. 2015. https://doi.org/10.17226/21742.

#### □ Mitigating off-site contaminant migration in fractured rock



Hierarchy of void space



Fault Zone

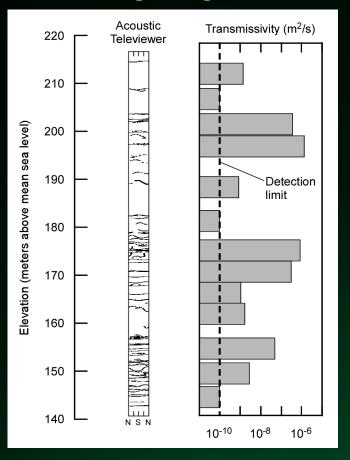


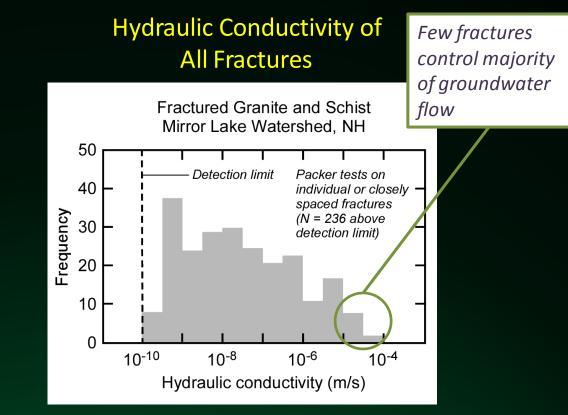
Fractures control groundwater flow. . . . . but, there are a lot of fractures. . .

...over dimensions of centimeters to kilometers...

# What do we know about fractures and their capacity to transmit groundwater?

#### Fractures Intersecting a Single Borehole





□ Mitigating off-site contaminant migration in fractured rock

#### Critical Process and Scales:

- Narrowed from looking at all fractures to only the most transmissive fractures & their connectivity
- Narrowed data collection and monitoring efforts
- Information critical to design of mitigation (e.g., hydraulic containment, constructed barriers, etc.)


# **Identifying Transmissive Fractures and Their Connectivity**

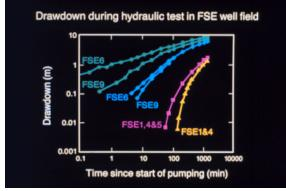
#### Advances over 25+ years

- Local and regional tectonic and lithologic controls on fracturing
- Surface and borehole geophysical methods
- Multilevel monitoring equipment
- Design and interpretation of hydraulic and tracer tests
- Modeling groundwater flow and parameter estimation methods

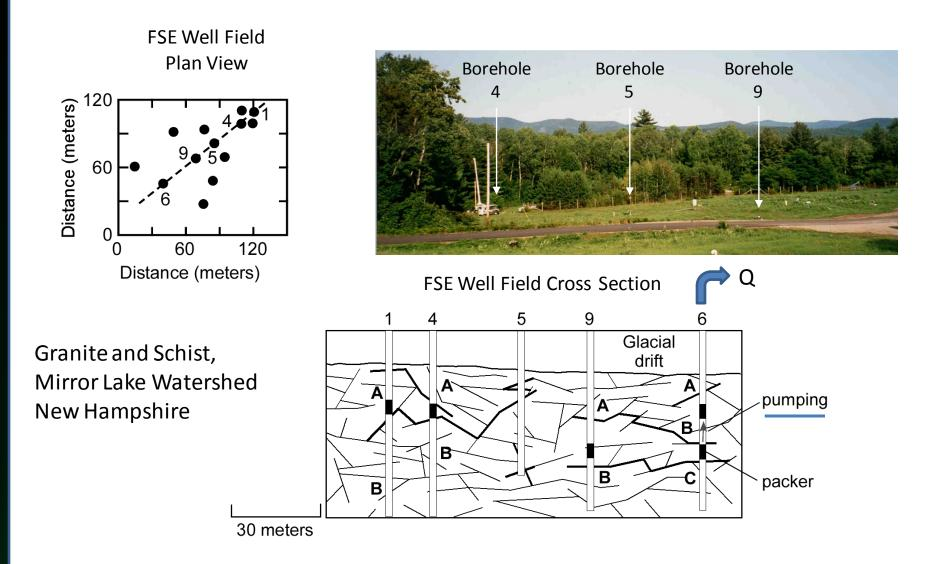




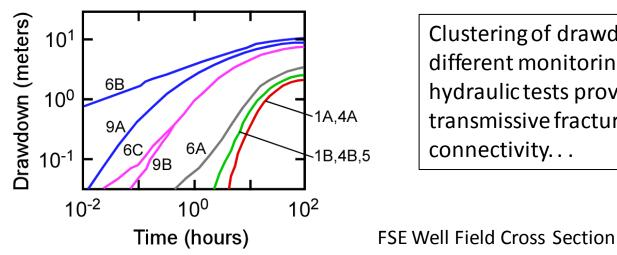




## **Identifying Transmissive Fractures and Their Connectivity**



## Identifying Transmissive Fractures and Their Connectivity



Clustering of drawdown records from different monitoring intervals during hydraulic tests provides evidence of transmissive fractures & fracture connectivity...

#### 5 9 6 4 Glacial drift pumping B B packer В 30 meters

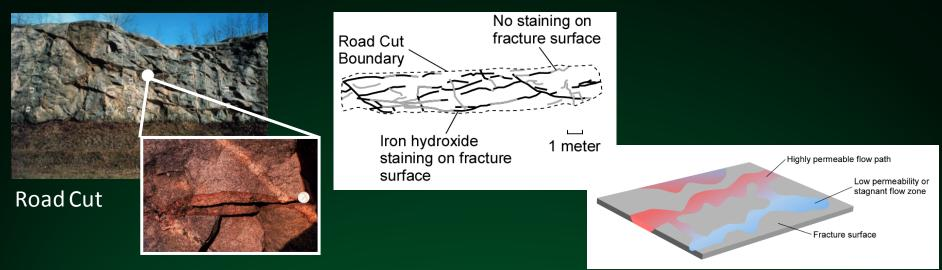
Mitigating off-site contaminant migration in fractured rock

• Identify the most transmissive fractures & their connectivity

... identify pathways of contaminated groundwater, but extent of contamination requires further analyses...

• Accounting for source zone inputs and attenuation processes

**One approach** -> incorporating biogeochemical processes into groundwater flow path models. . .conceptually complex & computationally intensive to account for mobile and immobile groundwater. . . parameterization is highly uncertain. . .



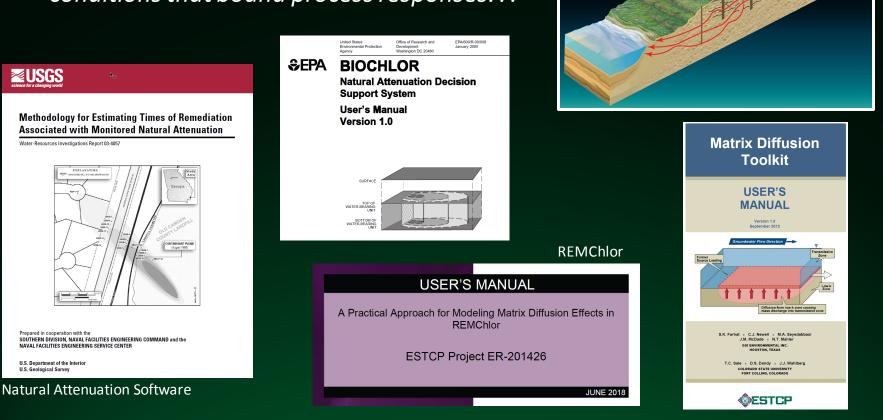
Mitigating off-site contaminant migration in fractured rock

Accounting for source zone inputs and attenuation processes

ractured

rock

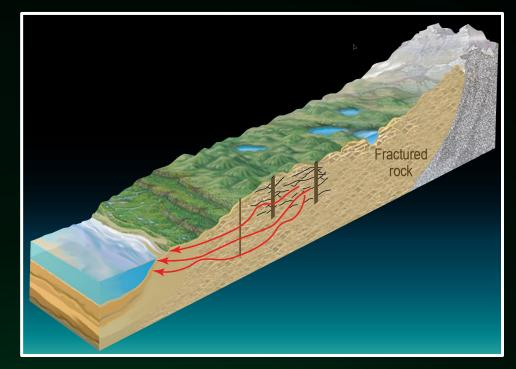
...alternatively -> conceptualize biogeochemical processes along <u>representative flow paths</u> and identify conditions that bound process responses...



□ Mitigating off-site contaminant migration in fractured rock

Conceptual Site Model:

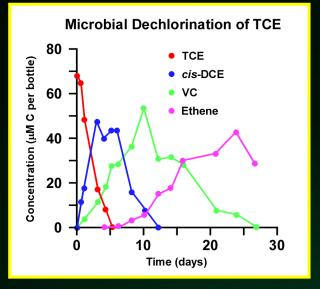
- <u>Critical process:</u> Chemical advection by most transmissive fractures
- Bounding process outcomes:



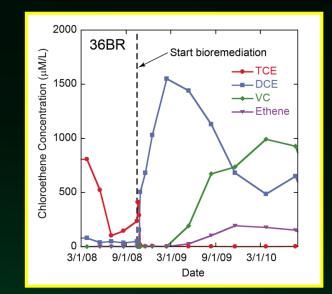
- Source zone and attenuation processes along representative groundwater flow paths
- Account for uncertainty in groundwater flow paths

An Example of Applying Functional Objectives Reduce/eliminate source zone contaminant mass Evaluating efficacy of source zone remediation in fractured rock

what we hope to see... vs.



results of microcosm experiment Bloom et al., ES&T, 2000 the reality at many sites. . .




*in situ* biostimulation and bioaugmentation *Shapiro et al., Groundwater, 2018* 

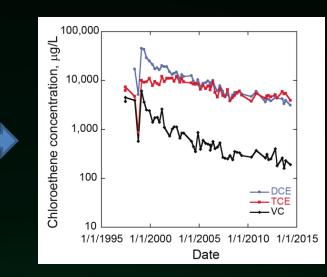
Decisions... how long and how much ?...next steps ?.. .additional treatments or continued hydraulic containment?

#### Challenges in Evaluating Source Zone Remediation in Fractured Rock

• <u>Majority of contamination</u> likely to reside in <u>rock matrix</u> in sedimentary rocks

TCE contamination in mudstone





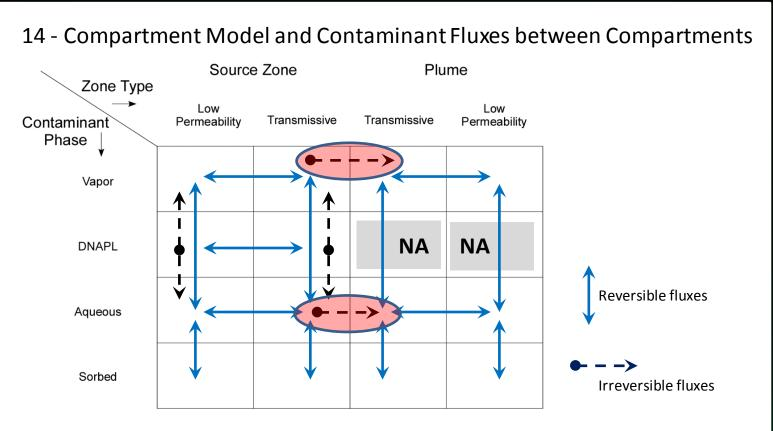
After 20 years of continuous pumping, TCE remains orders of magnitude above MCL .... "back diffusion" from rock matrix ...

- Monitoring conducted by <u>sampling</u> water extracted from <u>permeable fractures</u>
- Monitoring <u>sparsely distributed boreholes</u> may not provide an accurate distribution of contaminant mass

 <u>Residual remediation amendments</u> in boreholes may bias interpretation of the robustness of the remediation

"challenges". . . may limit our capacity to characterize processes at a given scale. . .

#### Conceptualization of Subsurface Contaminant Storage and Transport: Organic contaminants



(modified from Sale et al., 2008; Sale and Newell, 2011; ITRC 2011)

#### **TCE Contamination in a Fractured Mudstone**

#### Former Naval Air Warfare Center, West Trenton, NJ

TCE in rock matrix

TCE solubility

**TCE** Concentration

in groundwater pumped from fractures

Corehole<sup>1</sup>70BR

106

10<sup>8</sup>

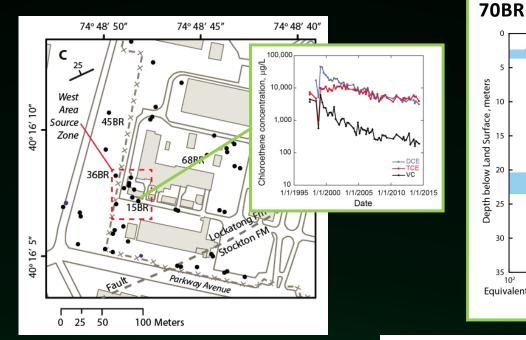
104

Equivalent Aqueous TCE Concentration

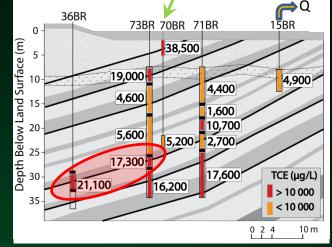
in Rock Core, µg/L



- Aircraft engine test ٠ facility operating between 1950's-1990's
- **Dipping mudstone units** ٠ characterized by different depositional conditions
- Groundwater flow ٠ dominated by bedding plane partings along rheologically weak, carbon-rich, mudstone units







Depth below Land Surface , meters

10

15

20

25

30

35

10<sup>2</sup>

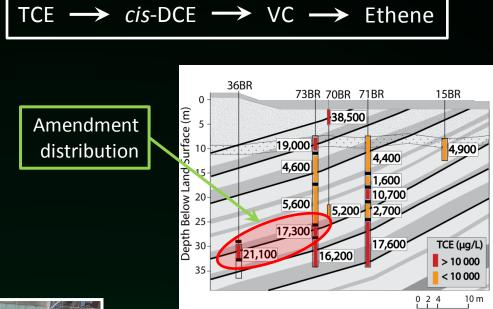
**TCE** in fractures

Pump-and --treat

#### Pilot Study: Biostimulation and Bioaugmentation

#### Accelerate reductive dechlorination

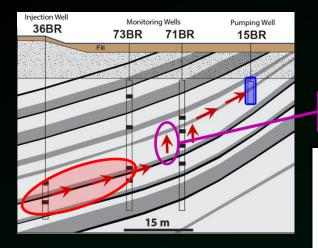






Inject electron donor (emulsified soybean oil) & microbial consortium known to degrade TCE

#### Characterizing the Groundwater Flow Regime

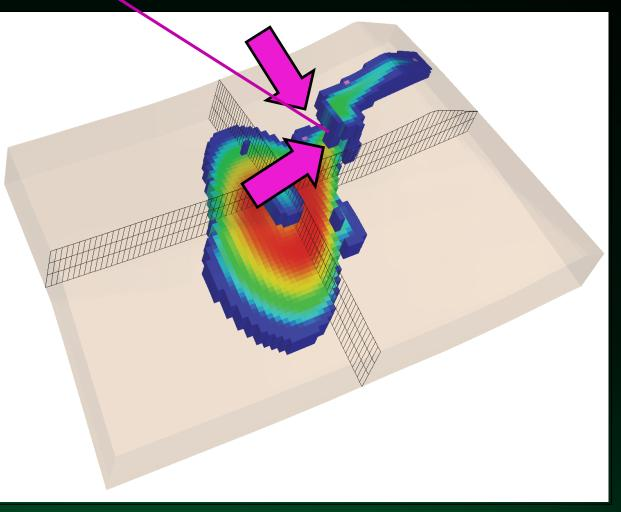


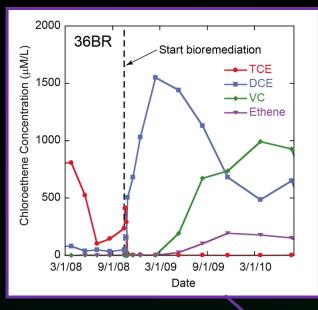
Groundwater flux through cross-bed fractures: 4% From Lower-K zone 96% From along strike

- → amendment concentrations diluted at up-dip monitoring wells
- → long residence time in treatment zone (lowpermeability)

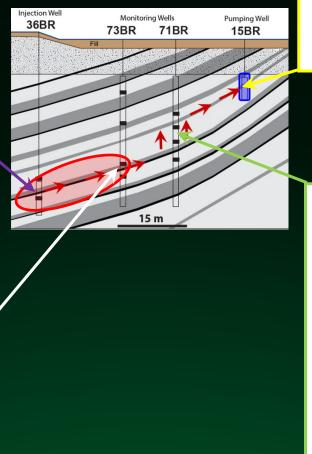
Characterizing groundwater fluxes to identify chemical fluxes

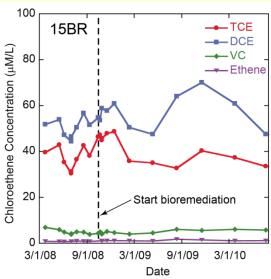
#### **Cross-bed fractures**

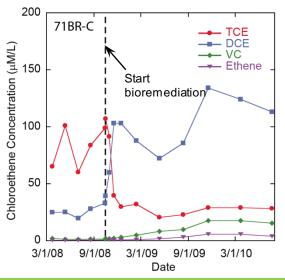


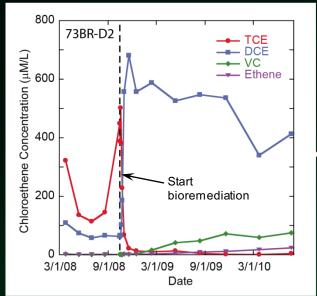


#### Biostimulation & Bioaugmentation: Results

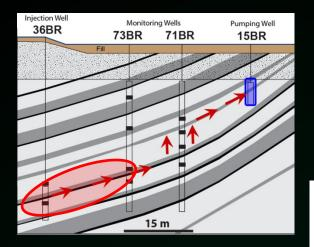




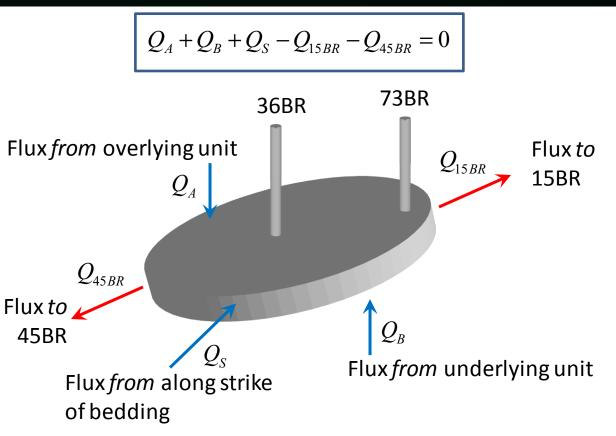




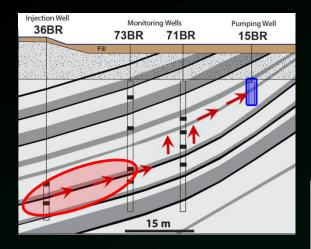
#### Monitoring and Evaluating the Bioremediation



Amendments injected into lower permeability strata have long residence time



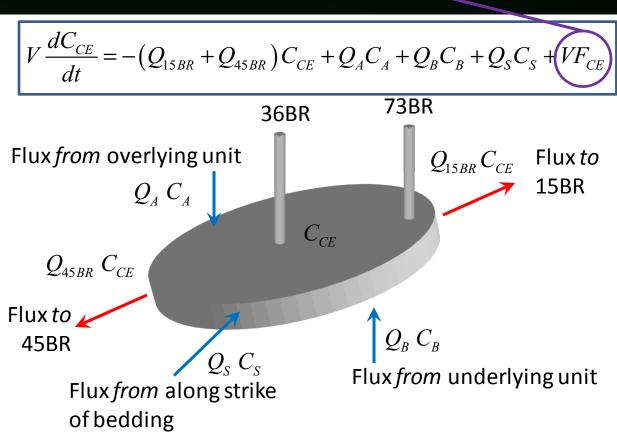
#### Monitoring and Evaluating the Bioremediation



 $C_{CE}$  – molar sum of chloroethene and ethene, concentrations representative of V

 $C_A$ ,  $C_B$ ,  $C_S$  – molar sum of chloroethene and ethene concentrations of fluxes into V CE = Chloroethenes

Sources of CE in V. . . Diffusion out of rock matrix, desorption, dissolution of NAPL TCE



**Chloroethene Mobilization Rate** 

$$V\frac{dC_{CE}}{dt} = -(Q_{15BR} + Q_{45BR})C_{CE} + Q_A C_A + Q_B C_B + Q_S C_S + VF_{CE}$$

	CE Mobilization Rate $V_F F_{CE}$ (kg TCE/yr)
Before start of remediation	4.2 - 7.3
After start of remediation	34.0 - 44.6

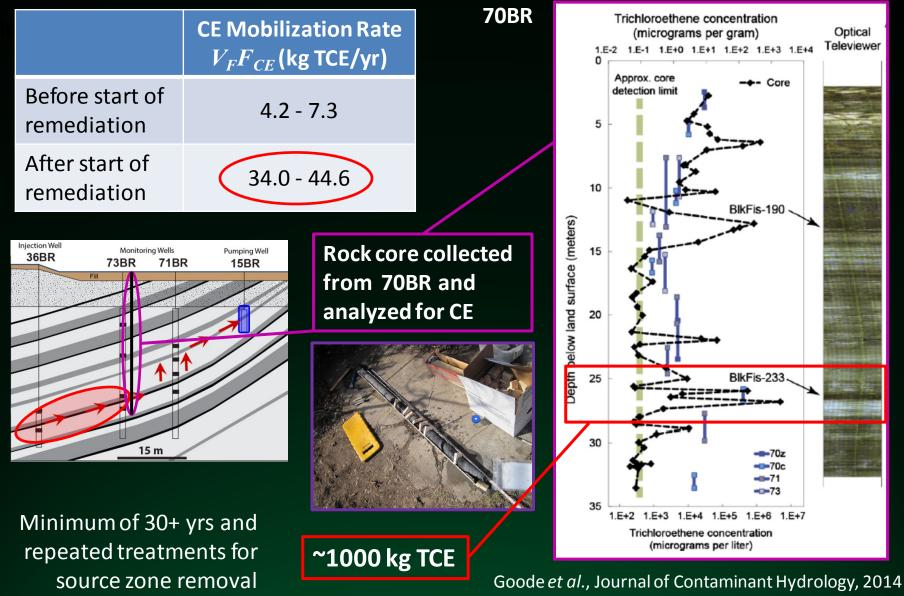
CE mobilized from rock matrix, desorption, dissolution of NAPL TCE

Biostimulation and bioaugmentation increase CE mobilization rate out of treatment zone by 5X – 10X

Shapiro et al., Groundwater, 2018 https://doi.org/10.1111/gwat.12586

Tiedeman et al., Groundwater, 2018 https://doi.org/10.1111/gwat.12585

#### Significance of the Chloroethene Mobilization Rate



https://doi.org/10.1016/j.jconhyd.2014.10.005

# An Example of Applying Functional Objectives Reduce/eliminate source zone contaminant mass Evaluating efficacy of source zone remediation in fractured rock

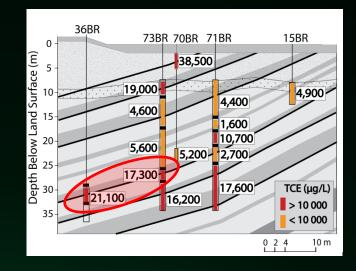
Conceptual Site Model:

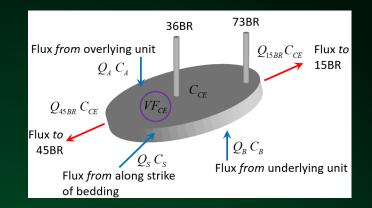
<u>Critical process:</u>

Chemical fluxes into and out of treatment zone

Chloroethene mobilization from rock matrix

Chloroethene mass in rock matrix



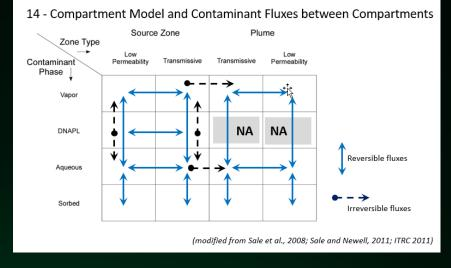


Recognizing Critical Processes and Scales in Conceptual Site Models for Decision Support at Sites of Groundwater Contamination

# Summarizing...

Beneficial to have understanding of all processes and scales that affect contaminant fate and transport. . .

To address specific functional objectives. . .all processes and scales do not need to translate into a forecasting/predictive model. . .



Recognize critical processes and fluxes – constrains data collection efforts, couple less complex models to bound process outcomes...

Recognize critical processes and fluxes – address spatial and temporal scales consistent with limitations of complexity and data availability. . .