

# Enhanced *In Situ* Bioremediation – State of the Practice

Steve Rosansky, P.E., PMP Battelle

### **Presentation Overview**

# Introduction

- Review of Enhanced Bioremediation
- Best Practices for Successful Application, Distribution, and Mixing of Amendments
- Technological Advances to Address Complex Sites
- Innovation in Amendment Formulations
- Best Practices and Advances in Monitoring
- BioPIC A Tool to Select, Evaluate, and Convince
- Wrap-Up

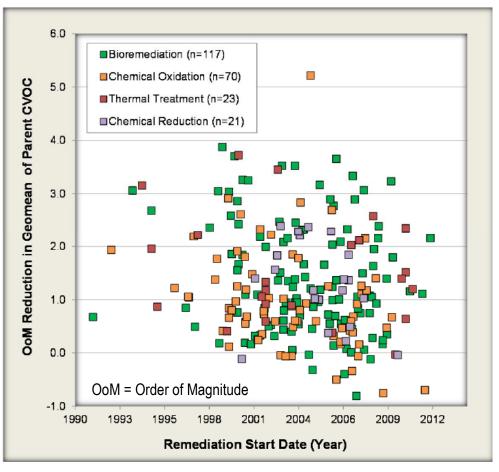
- Highlight recent technological advances in EISB to address complex sites
- Provide best practices to maximize and measure treatment effectiveness
- Identify long-term impacts and challenges of EISB
- Introduce a recently developed tool that can aid practitioners to select an appropriate bioremediation strategy



### What's in it for me?

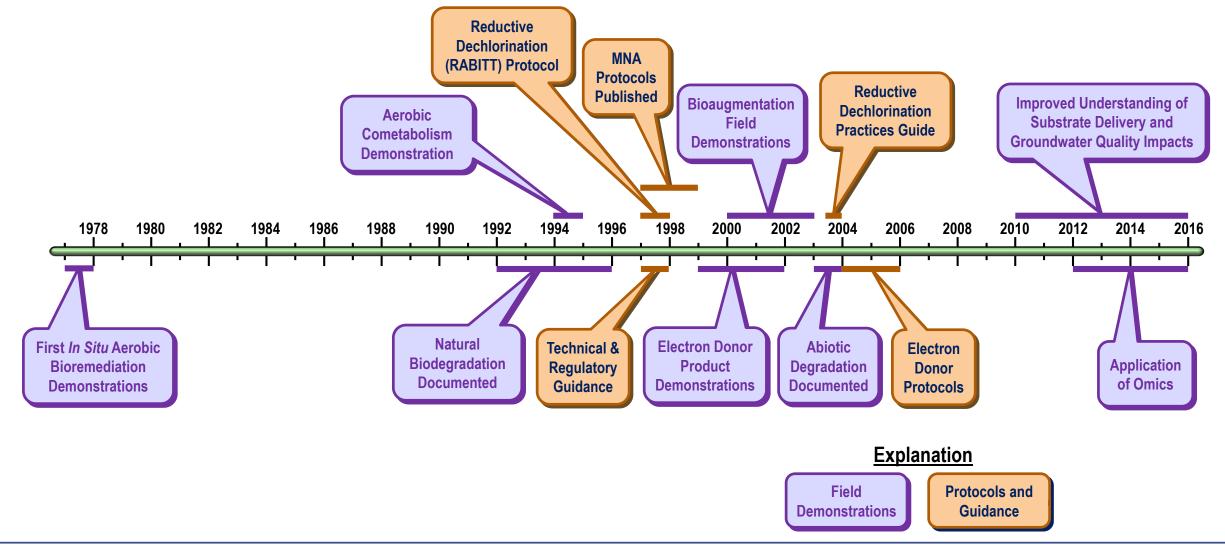
- Chlorinated solvents in groundwater remain a key issue at impacted sites and that enhanced *in situ* bioremediation (EISB) is a frequently selected treatment remedy
- EISB has been proven to be an effective technology, but there is much room for improvement





Source: ESTCP ER-201120 Final Report

### **History of Bioremediation**



**RITS 2017: Enhanced In Situ Bioremediation – State of the Practice** 

#### 5 Introduction

### **Presentation Overview**

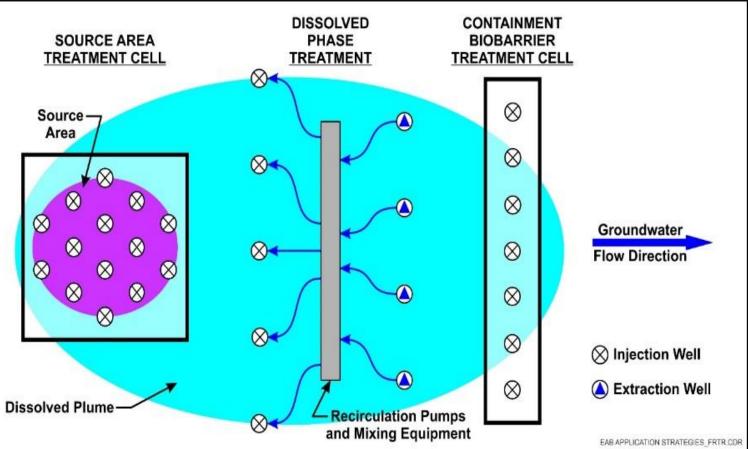
### Introduction

Review of Enhanced Bioremediation

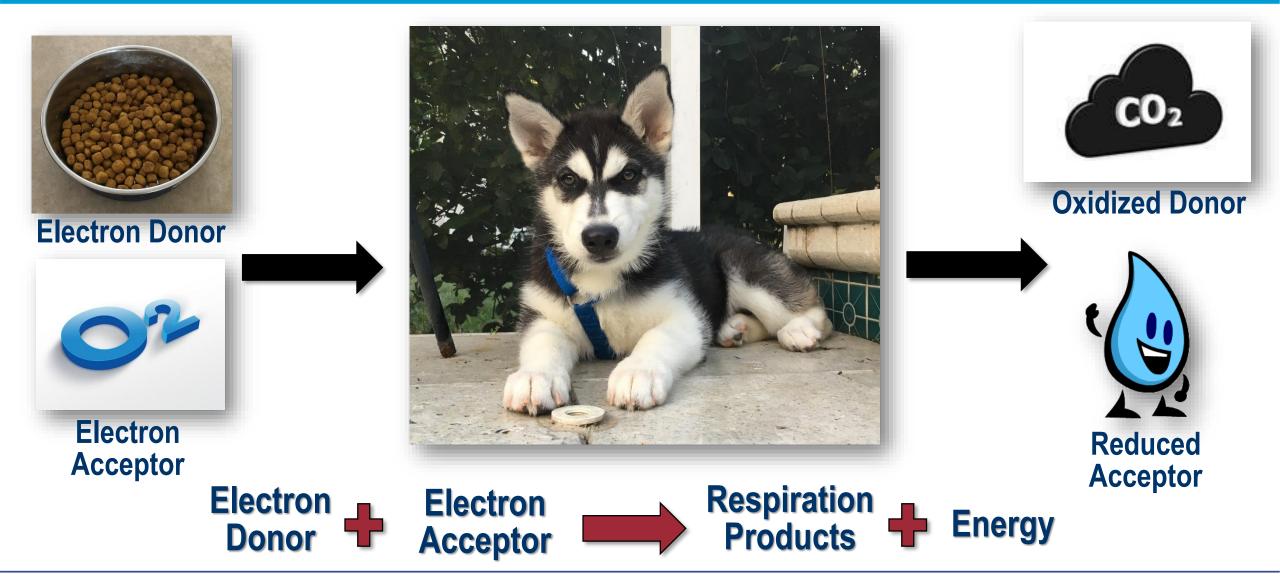
- Best Practices for Successful Application, Distribution, and Mixing of Amendments
- Technological Advances to Address Complex Sites
- Innovation in Amendment Formulations
- Best Practices and Advances in Monitoring
- BioPIC A Tool to Select, Evaluate, and Convince
- Wrap-Up

# Enhanced In Situ Bioremediation (EISB)

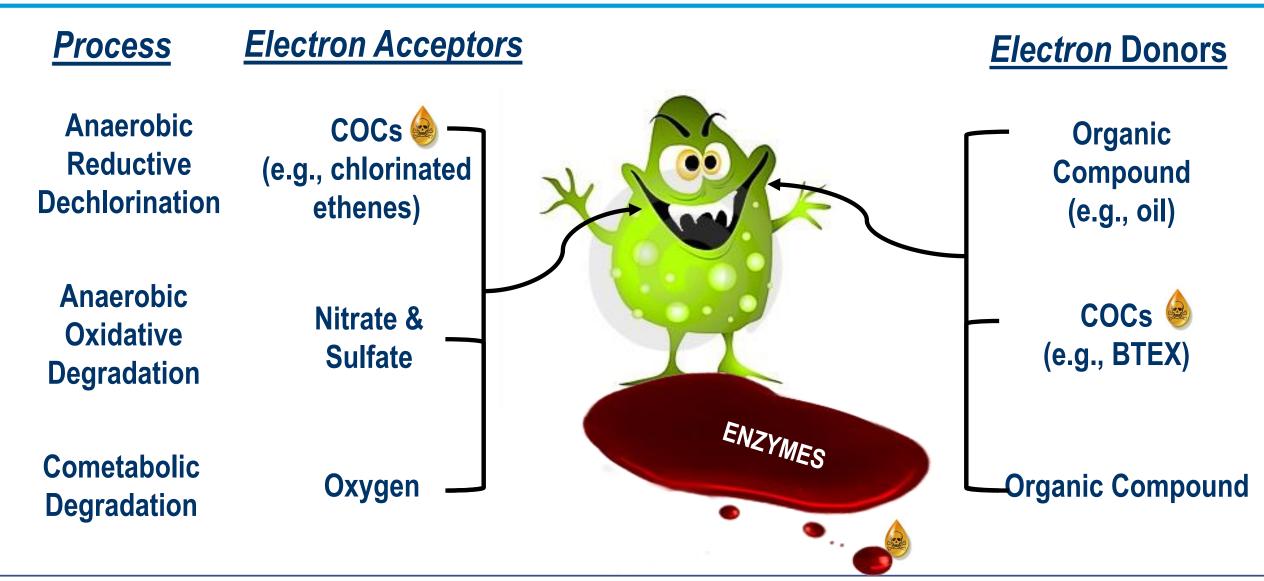
- Relies on naturally occurring microbial processes via indigenous or amended (bioaugmented)
   microorganisms
- Generally relies on introduction of amendments
- Initially used for dissolved-phase plume treatment and control
- Increasingly used for source area treatment and control
- Complementary with other remedial technologies



### **Aerobic Biodegradation Process**



## **Other Common Biodegradation Processes**

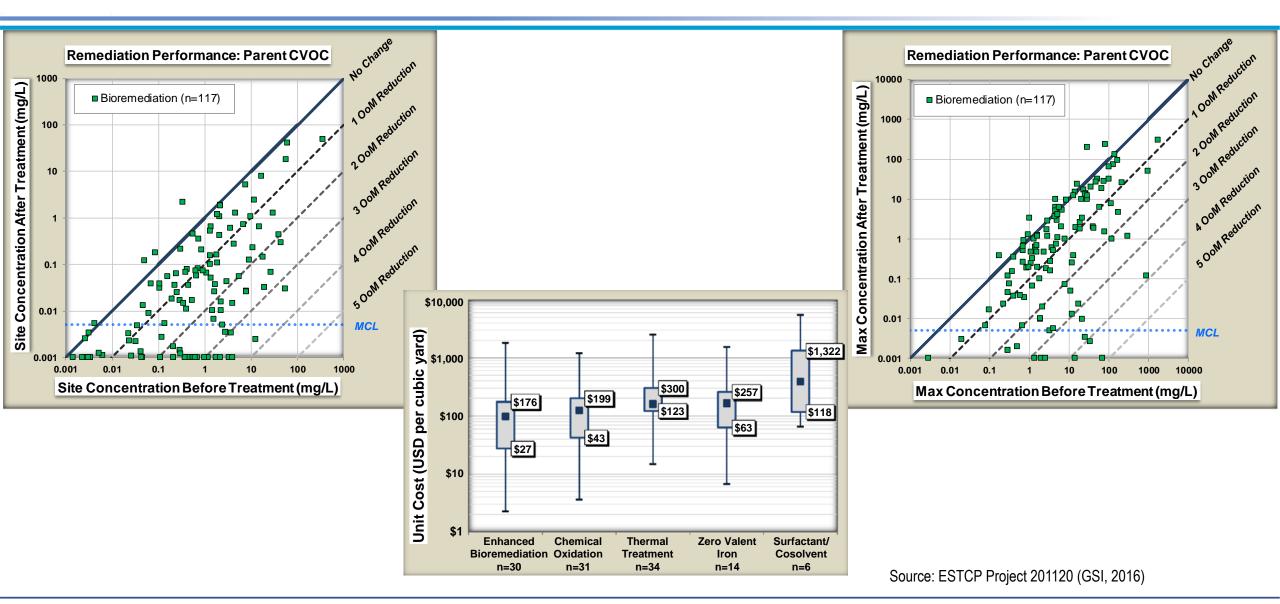


RITS 2017: Enhanced In Situ Bioremediation – State of the Practice

### **Contaminants of Concern Degraded by Each Process**

Class	Common Contaminant	Aerobic Oxidation	Anaerobic		Cometabolic
Class			Oxidation	Reduction	Degradation
	Non-halogenated alkenes/alkanes	Х			
Petroleum	BTEX	Х	Х		Х
Hydrocarbon Related	Simple PAHs (e.g., naphthalene)	Х	Х		X
	Cyclic PAHs		Х		Х
	MTBE	Х			Х
Oblaria etc. d. Etherae	PCE & TCE			Х	Х
Chlorinated Ethenes	DCE & VC	Х		Х	Х
Chlorinated Ethanes	1,1,1-TCA, 1,2-DCA, 1,1-DCA			Х	X
Chlorinated Methanes	Carbon tetrachloride				Х
	Chloroform & methylene chloride			Х	Х
Pesticides	Some Pesticides	Х		Х	Х
Ethers	1,4-dioxane				X
Energetics	TNT	X			Х

### How effective is bioremediation? (ESTCP ER-201120)



- Distribution of *In Situ* Amendments (Spring 2014)
- Environmental Molecular Diagnostics: Current Capabilities and Future Trends (Spring 2013)
- Application of Molecular Biological Tools for Site Remediation (Spring 2009)
- Bio State of the Practice (Fall 2007)
- Anaerobic Bioremediation using Biobarriers (Fall 2006)

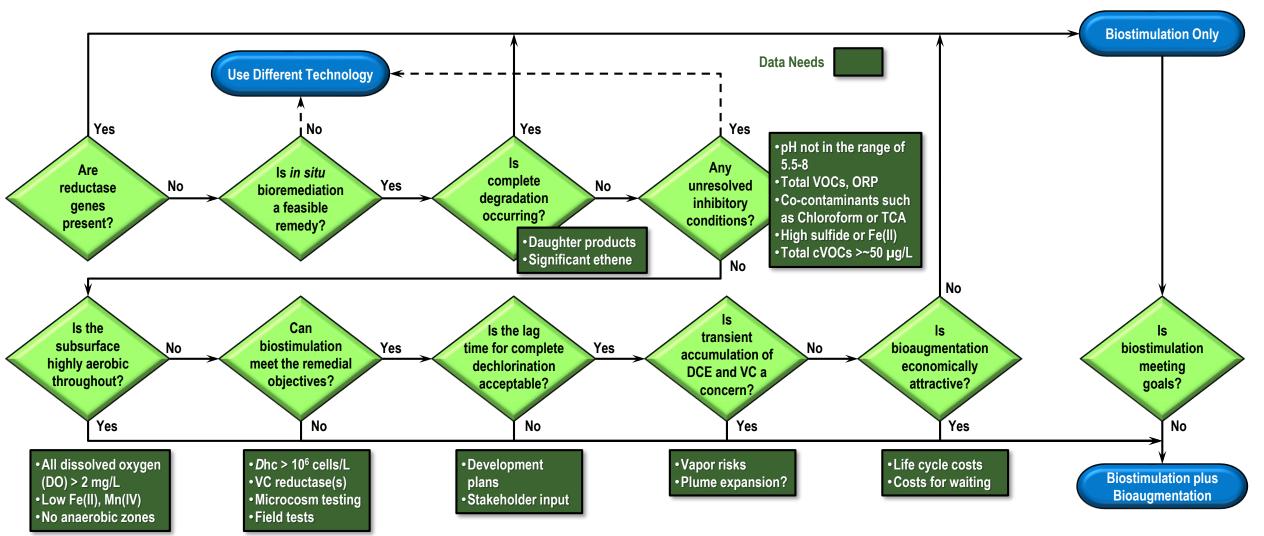
https://www.navfac.navy.mil/navfac\_worldwide/specialty\_centers/exwc/products\_and\_s ervices/ev/erb/rits/pastrits.html

- Introduction
- Review of Enhanced Bioremediation

Best Practices for Successful Application, Distribution, and Mixing of Amendments

- Technological Advances to Address Complex Sites
- Innovation in Amendment Formulations
- Best Practices and Advances in Monitoring
- BioPIC A Tool to Select, Evaluate, and Convince
- Wrap-Up

### Are Conditions Favorable for Biostimulation and Bioaugmentation?

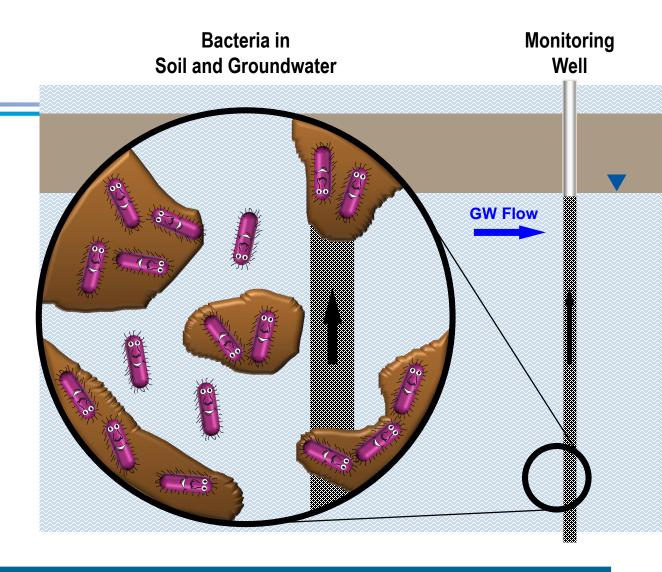


Source: Adapted from *BioPIC Final Report* (Lebron et. al, 2016)

14 Best Practices for Successful Application, Distribution, and Mixing of Amendments

### Solid-Aqueous Phase Distribution Considerations

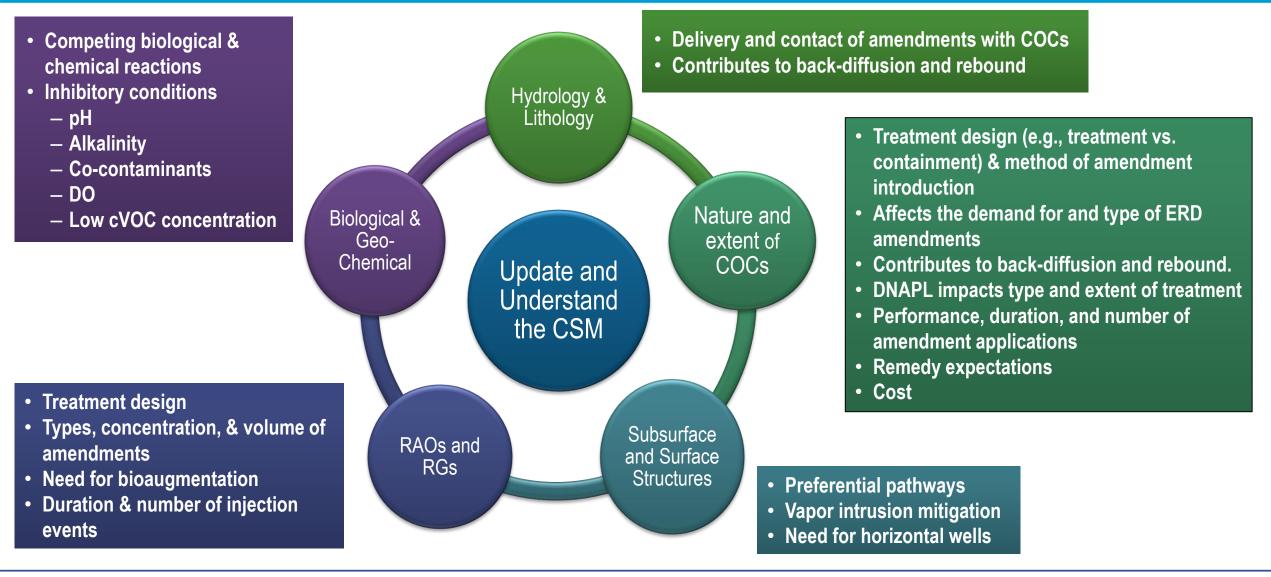
- Distribution of microbes between the solid and aqueous phase is not uniform
- qPCR analysis of groundwater can underestimate the total abundance of *DHC* cells by orders-ofmagnitude (SERDP ER-1231)
  - Majority of cells during "non-growth" conditions may be in aqueous phase
  - Majority of cells may be attached to solids during/subsequent to biostimulation
- Sampling is biggest source of variability



Key Point

qPCR may underestimate cell density, but does not overestimate. Failure to detect sufficient levels of *DHC* in groundwater is not sufficient to prove complete dechlorination will not occur.

## **Key Conceptual Site Model Elements and Design Impacts**



**16** Best Practices for Successful Application, Distribution, and Mixing of Amendments

# **Tools to Improve the CSM for EISB Applications**

- High Resolution Site Characterization (RITS Spring 2015)
  - Groundwater profiling and soil coring
  - Geophysical tools
- Mass Flux Tools (RITS Spring 2011)
- Rock Matrix Characterization
- Molecular Diagnostic Tools (RITS Spring 2013)
  - CSIA (Compound specific isotope analysis)
  - qPCR (quantitative polymerase chain reaction)



Apply high resolution site characterization and innovative diagnostic tools to improve the CSM and optimize the remedial design and performance

### **Amendment Delivery & Contact – the Biggest Challenge**

- No one approach, very site-specific
- Design should always be based on an <u>UP-TO-DATE</u> CSM
- Always develop an amendment delivery plan

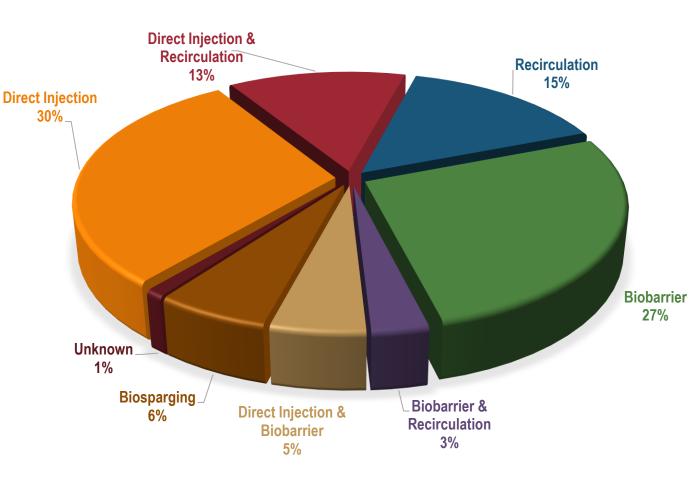
### **Amendment Delivery Plan Minimum Requirements**

- Amendment dosing and longevity
- Number of injection events
- Injection/extraction well layout
- Equipment specifications
- Procedures to introduce amendments
- Process and performance monitoring requirements
- Treatment milestones and endpoints
- Contingencies for potential deviations

Naval Facilities Engineering Cor Engineering and expeditionary warfa	
TECHNICAL MEMORANDUM	
TM-NAVFAC-EXWC-EV-1501	
DESIGN CONSIDERATIONS FOR ENHA REDUCTIVE DECHLORINATION	NCED
Pre pared for NAVFAC EXWC under Contract No. N62583-11-D-0515 March 2015	<section-header><text><text><text><text></text></text></text></text></section-header>
	Eastelle Memorial Institute and NAV FAC Alternative Restoration Technology Team March 2013
	Distribution, Submont A. Approved for public values, dist instance is unlimited

# **Substrate Delivery Design Approach**

- Multiple approaches used
  - Direct injection
  - Recirculation
  - Hydraulic or pneumatic fracturing
- Consider site-specific factors
- Understand advantages & limitations
  - Radius of influence
  - Cost
  - Time
  - Amendment type & dosage




### **Bioremediation Remedies Selected 1998 – 2008 at NPL Sites**

Source: Introduction to In Situ Bioremediation of Groundwater (EPA, 2015)

# **Best Practices for Delivery of Bioaugmentation Cultures**

- Ensure appropriate aquifer conditions prior to introduction (pH, ORP, DO, TOC)
- Design and inject sufficient culture (10<sup>7</sup> cells/L as a rule of thumb)
- Introduce microbes anaerobically
  - Nitrogen or argon blanket
  - Sandwich between donor and/or anoxic water
- Wait and monitor



**Bioaugmentation Equipment** 



 Increasing culture dosage does not necessarily result in less time for dechlorination
 Field applications demonstrate that within a few months *DHC* can proliferate and distribute downgradient over considerable distance

20 Best Practices for Successful Application, Distribution, and Mixing of Amendments

# **Design Considerations for Buffering Agents**

- pH generally declines during application due to formation of hydrochloric and carbonic acids
- Buffering capacity tests should be performed using site soil/groundwater
- Frequency of application and distribution may be different than electron donors
- Design tools that are available to estimate buffering requirements

Sodium Bicarbonate	AquaBupH	Neutral Zone		
<ul> <li>Highly soluble</li> <li>Can increase sodium content of aquifer</li> <li>Inexpensive</li> <li>BUCHLORAC dosing tool available</li> </ul>	<ul> <li>Alkaline buffering suspension &amp; emulsified oil</li> <li>More recalcitrant than bicarbonate</li> <li>Design tool available from EOS Remediation</li> </ul>	<ul> <li>Colloidal suspension of calcium carbonate</li> <li>Highly recalcitrant</li> </ul>		

### Three Common Buffering Agents<sup>1</sup>

1) Other types of buffering agents are available. The Navy does not endorse any particular type. Selection should be based on site-specific conditions and project objectives.

21 Best Practices for Successful Application, Distribution, and Mixing of Amendments

# **Problems, Pitfalls, and Site-Specific Considerations**

- Preferential pathways, daylighting of fluids, and media contact
- pH control
- Fouling
- Adverse byproducts and secondary water quality impacts
  - Methane and hydrogen sulfide
  - Long-term reduction of ORP
  - Mobilization of metals

### Best Practices to Reduce Likelihood of Preferential Pathways

- Inject at low flowrates and pressures
- Offset injection locations between injection events if direct injection application
- Alternate injection/extraction well combinations if recirculation
   application
- Space points/wells more closely in low permeability formations

Key Point

Beware of overdosing! Work closely with substrate suppliers and use substrate design tools when possible.

22 Best Practices for Successful Application, Distribution, and Mixing of Amendments

### **Presentation Overview**

- Introduction
- Review of Enhanced Bioremediation
- Best Practices for Successful Application, Distribution, and Mixing of Amendments
- Bioremediation Case Study, Seal Beach Site 40 A Success Story
- Technological Advances to Address Complex Sites
- Innovation in Amendment Formulations
- Best Practices and Advances in Monitoring
- BioPIC A Tool to Select, Evaluate, and Convince
- Wrap-Up

### **Technological Advances to Address Complex Sites**

### Application of Shear Thinning Fluids

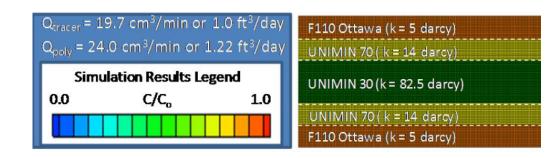
- Electrokinetic Bioremediation
- Heat-Enhanced Bioremediation
- Bioremediation in Fractured Bedrock
- Bioremediation of 1,4-Dioxane

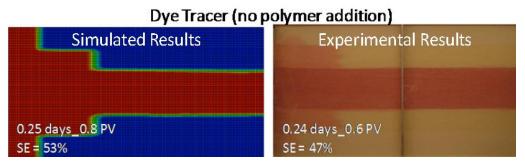
# **Shear-Thinning Fluids**



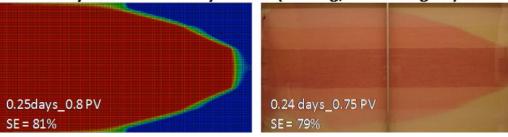
### Non-Newtonian

- Greater viscosity reduction in lowpermeability zones compared to high-permeability zones
- Creates transverse gradient from high- to low-permeability zones
- Food-grade water soluble polymers
- Mix and apply with substrate





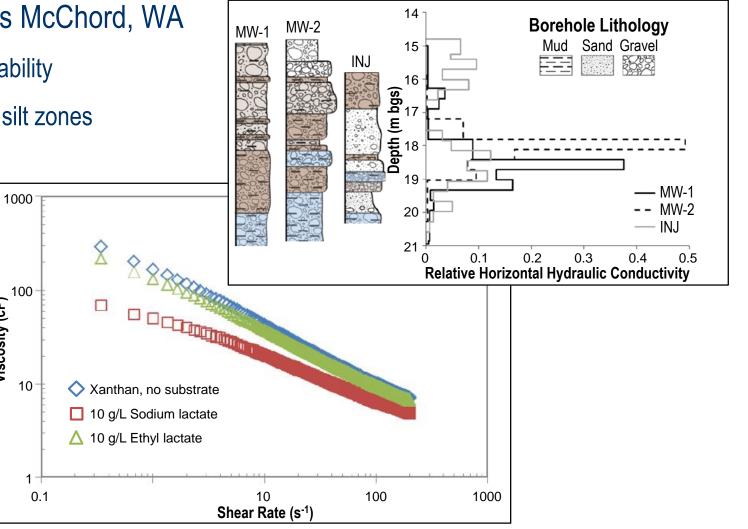
Polymer-Amended Dye Tracer (500 mg/L xanthan gum)



# Using Shear Thinning Enhancements to Improve Distribution (ESTCP ER-200913)

Viscosity (cP)

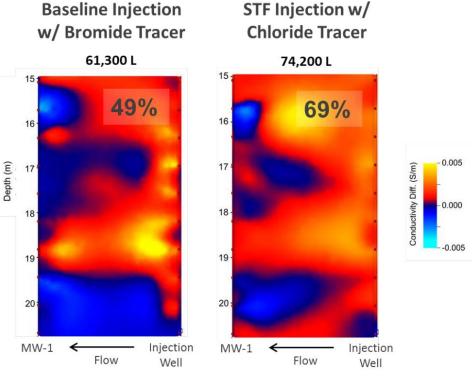
- Area D TCE plume at Joint Base Lewis McChord, WA
  - Glacial outwash & till with varying permeability
  - Low levels TCE present in till and higher silt zones
- Treatability tests to determine amendment type and dose
  - Ethyl lactate (1 g/L)
  - Chloride tracer (230 mg/L)
  - Xanthan gum (800 mg/L) injected



### 26 Technological Advances to Address Complex Sites

# Using Shear Thinning Enhancements to Improve Distribution (ESTCP ER-200913) (cont.)

- Demonstrated improvement to uniformity of amendment distribution
- Evidence of enhanced persistence of TOC in low-permeability layers
- TCE effectively removed below action levels without rebound
- Lessons learned
  - Cannot directly inject into low k layers
  - Target aquifers with permeability contrasts <2 orders of magnitude and/or low-k layers thinner than ~0.5 m to facilitate distribution throughout low-k layer
  - Design injection pressure can be estimated by multiplying the water only injection pressure by the viscosity of the shear thinning fluid under the injection conditions

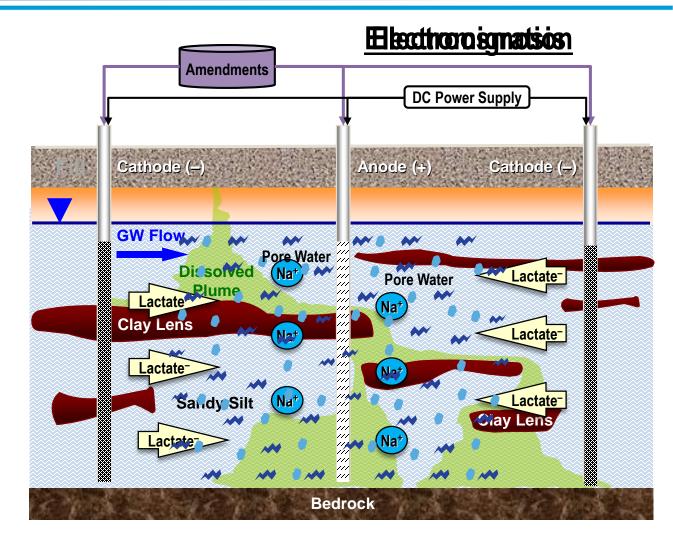


### **Technological Advances to Address Complex Sites**

- Application of Shear Thinning Fluids
- Electrokinetic Bioremediation
- Heat-Enhanced Bioremediation
- Bioremediation in Fractured Bedrock
- Bioremediation of 1,4-Dioxane

# **Electrokinetic (Ek) Bioremediation**

- Low permeability silts and clays (K <10<sup>-7</sup> m/s) present challenge for amendment distribution
- This technology leverages the electrical properties of the amendments to promote distribution
- Technology applies an electric current to facilitates electromigration and electro-osmosis
- Successfully demonstrated in Denmark to treat PCE
  - Generated lactate flow of 3 to 5 cm/day through clay

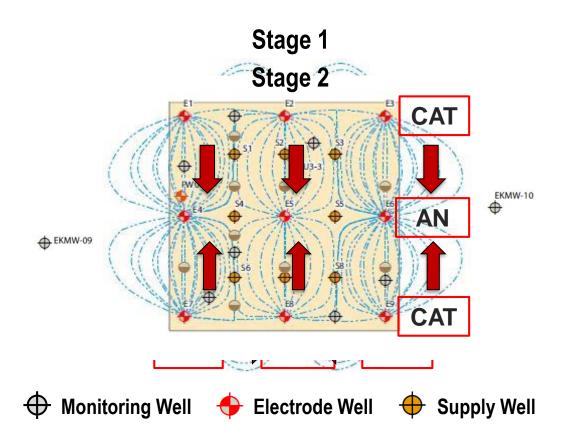


### **Ek-Bio Demonstration at NAS Jacksonville, FL** (ESTCP ER-201325)

- Potassium lactate and KB-1 (2 Stages)
- Stage 1
  - 100 gallons, 60% lactate
  - 4 L KB-1 into each of 8 supply wells & 2 L KB-1 into each of 9 electrode wells
  - Introduced over 6 months



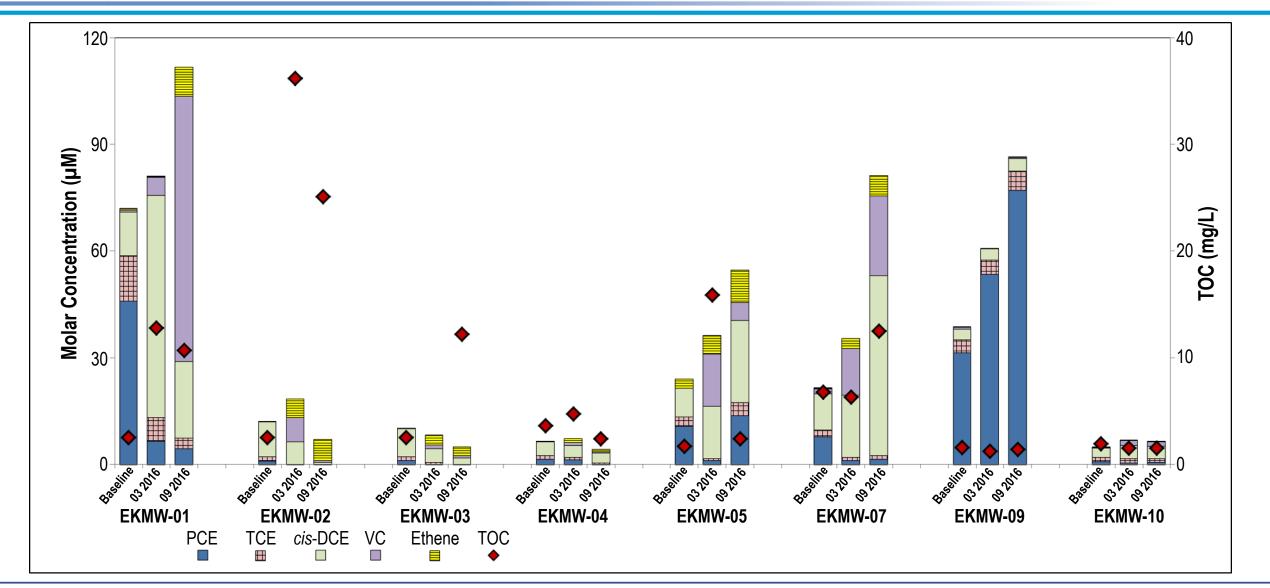
Source: Courtesy of Geosyntec



### **RITS 2017: Enhanced In Situ Bioremediation – State of the Practice**

### 30 Technological Advances to Address Complex Sites

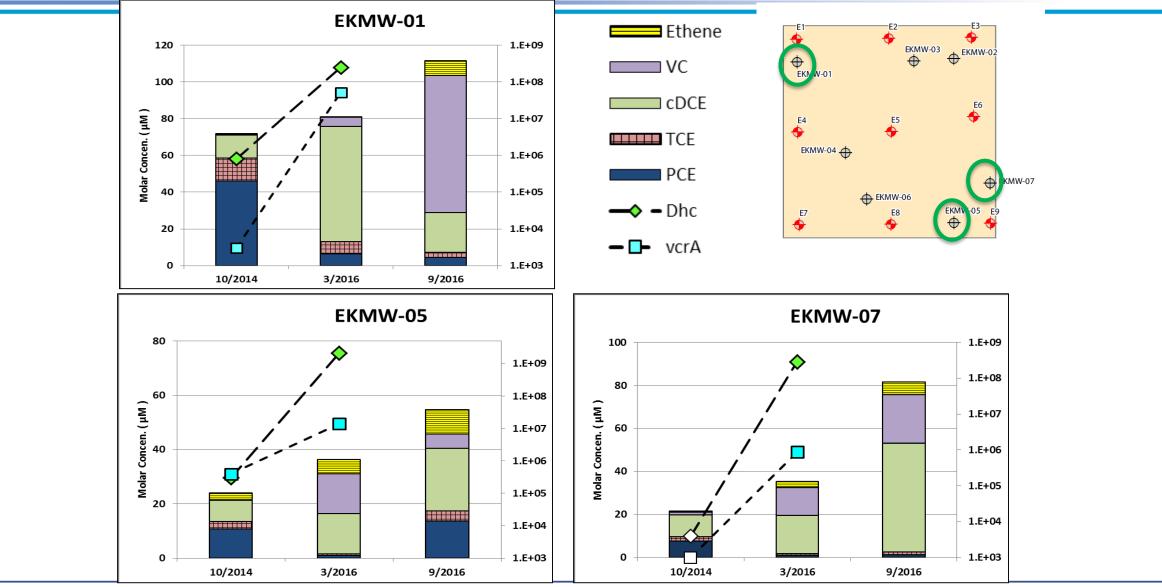
### Ek-Bio Demonstration at NAS Jacksonville, FL (ESTCP ER-201325) Preliminary Results



#### 31 Technological Advances to Address Complex Sites

**RITS 2017: Enhanced In Situ Bioremediation – State of the Practice** 

### Ek-Bio Demonstration at NAS Jacksonville, FL (ESTCP ER-201325) Preliminary Results (cont.)



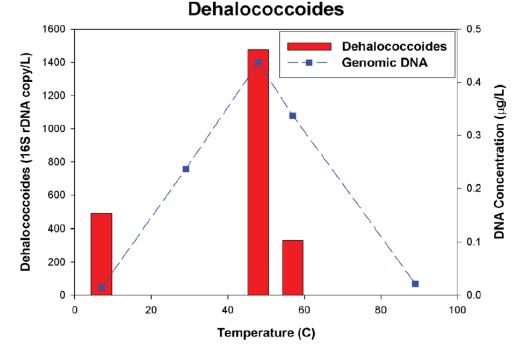
32 Technological Advances to Address Complex Sites

### **Technological Advances to Address Complex Sites**

- Application of Shear Thinning Fluids
- Electrokinetic Bioremediation
- Heat-Enhanced Bioremediation
- Bioremediation in Fractured Bedrock
- Bioremediation of 1,4-Dioxane

### Why heat?

- Biologically-mediated reaction kinetics increase
- Increased mass transfer rates
  - DNAPL dissolution
  - Desorption
  - Volatilization
- Aboveground treatment generally not required



Effect of Temperature on Total DNA and

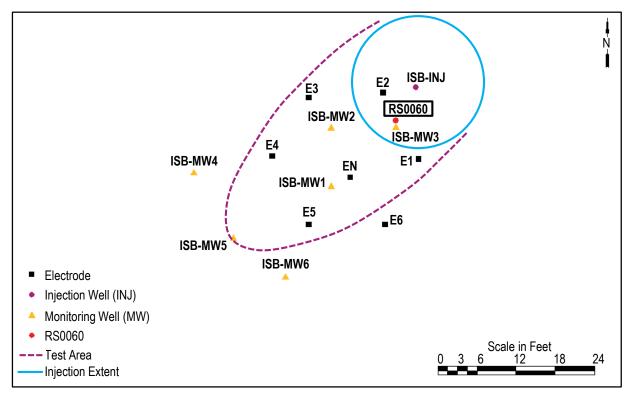
Source: ESTCP ER-200719 Final Report



Key

# **Evaluation of Thermally Enhanced Bioremediation (ESTCP ER-200719)**

- Comparison of EISB with and without heating
- Joint Base Lewis-McChord Landfill 2 (TCE, NAPL/residual saturation)

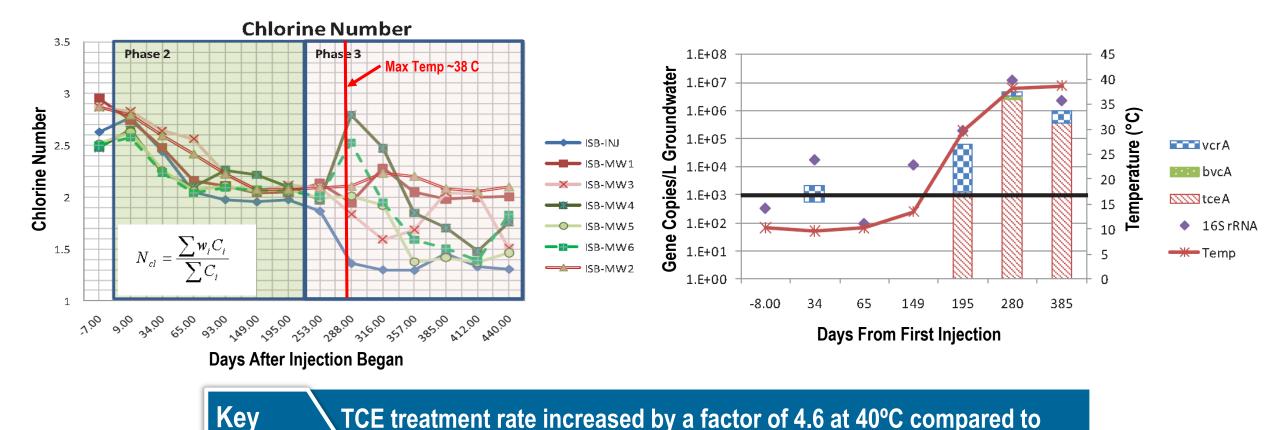


**EISB Design** 

- Target treatment depth of 9 to 20 ft bgs
- Emulsified oil (EOS<sup>®</sup>) & AquaBupH (2 injections)
- Whey powder & sodium bicarbonate (9 injections)
- 1 injection well, 6 monitoring wells
- Seven 12-ft-long heating electrodes, spaced 11.5 ft apart, and installed to a depth of 20 ft bgs
- Low temperature heating (30° to 40° C) evaluated

Source: ESTCP ER-200719 Final Report

### Evaluation of Thermally Enhanced Bioremediation (ESTCP ER-200719) Results



TCE treatment rate increased by a factor of 4.6 at 40°C compared to rate at 10°C based on empirical correlation

#### 36 Technological Advances to Address Complex Sites

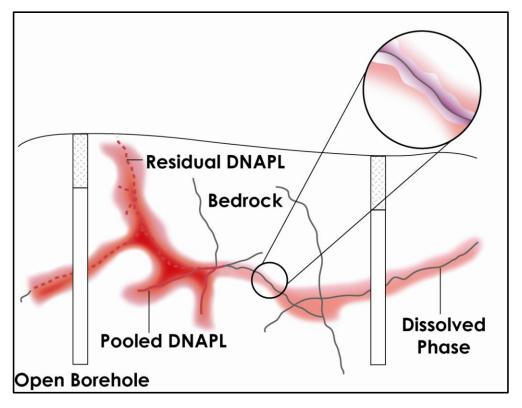
Point

#### **Technological Advances to Address Complex Sites**

- Application of Shear Thinning Fluids
- Electrokinetic Bioremediation
- Heat-Enhanced Bioremediation
- Bioremediation in Fractured Bedrock
- Bioremediation of 1,4-Dioxane

### **Challenges of Bioremediation in Fractured Bedrock**

- COC distribution is likely to be less well understood
- Remedial behavior will be less predictable
- Longer treatment duration required to address
   matrix-diffusion
- Low TOC and other naturally occurring electron acceptors
- Difficult to achieve good hydraulic connectivity to deliver amendments



Source: Courtesy of Geosyntec

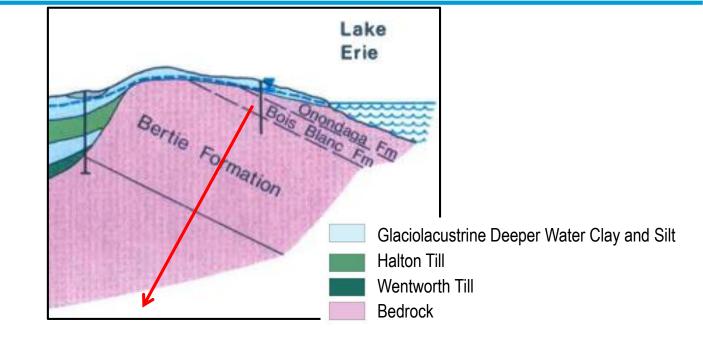
# **Best Practices for Applying Bioremediation in Fractured Bedrock**


- Consider applying high resolution site characterization techniques
  - Identify horizontal and vertical extent of COCs in groundwater and bedrock
    - e.g., discrete sampling, rock matrix characterization
  - Groundwater flow pathways and velocities
    - e.g., borehole geophysics, heat pulse flow meter
- Inject into isolated zones, establish dense injection grids
- Use long-lasting amendments
- Inject amendments over extended intervals and/or plan for multiple (possibly frequent) injection events
- Consider alternative delivery techniques to facilitate contact & mixing
  - -e.g., hydraulic fracturing, pull-push, horizontal barriers

#### Case Study Fractured Bedrock – Site Characterization

- Identify data gaps/uncertainty
  - -Source (overburden, bedrock or both?)
  - -How deep are impacts to bedrock?
  - -Connectivity?
  - -Do vertical fractures play a role?
- Characterization tools
  - -Transducer deployment, geophysics, packer testing
  - -Tracer testing

Case Study Courtesy of Geosyntec



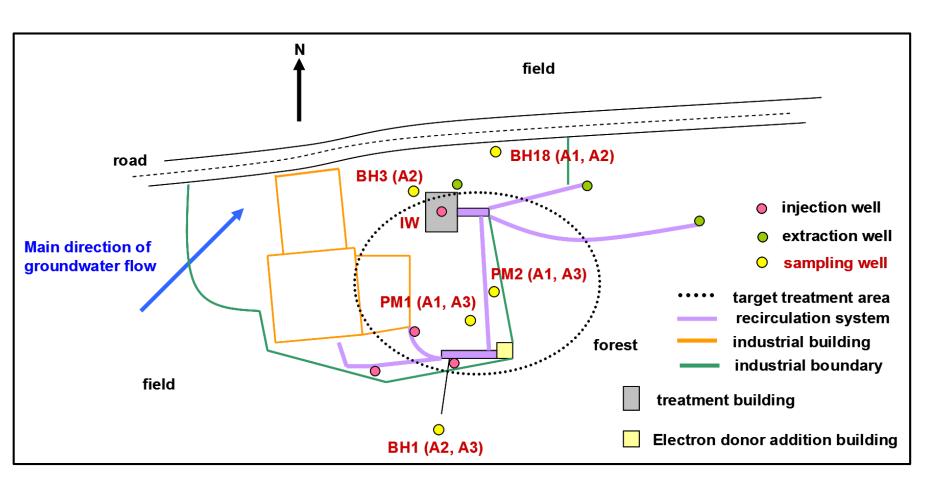


Source: Courtesy of Geosyntec

#### 40 Technological Advances to Address Complex Sites

#### **RITS 2017: State of the Practice in Bioremediation**

# Case Study Fractured Bedrock Amendment Application



#### • Amendments

- Ethanol (95%)
- Chlorine Dioxide to control fouling
- KB-1<sup>®</sup>
- Operation
  - Recirculation system controls groundwater flow and enhances flushing of source to reduce clean up times
  - Recirculation helps to keep nutrients and microbes in contaminated zones

Source: Courtesy of Geosyntec

# Case Study Fractured Bedrock **Results**

**PM1-A1** Deep Bedrock **Reinjected Groundwater** 1000-10000b) PM1-A1 (Deep Bedrock) a) IW KB-1 added KB-1 added Chlorinated VOC Concentration (µg/L) Chlorinated VOC Concentration (µg/L) 400 400 8000 750 -300 300 Ethene (µg/L) Ethene (µg/L) 6000 500 200 200 4000 250 100 100 2000 Dec Feb Apr Jun Aug Oct Dec Feb Apr Jun Oct Aug Aug Oct Dec Feb Apr Jun Aug Oct Dec Feb Apr Jun ♦ TCE CDCE Anaerobic conditions maintained • Vinyl Chloride **Ethene** 

- Growth of bacteria observed concurrent with COC treatment
- Reduction of DCE/VC and >4-fold increase in ethene concentration after KB-1 bioaugmentation

Source: Courtesy of Geosyntec

#### **RITS 2017: State of the Practice in Bioremediation**

#### Case Study Fractured Bedrock Summary

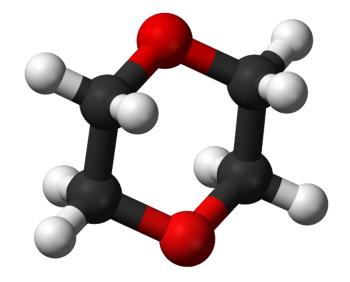
- EISB well-suited to address challenging geologies
- Good characterization and creativity key to achieve goals
- May need to evaluate multiple approaches, expect iterative approach in challenging conditions
- Hydraulic control is important to deliver amendment to target zone in both bedrock and low-permeability media

#### **Technological Advances to Address Complex Sites**

- Application of Shear Thinning Fluids
- Electrokinetic Bioremediation
- Heat-Enhanced Bioremediation
- Bioremediation in Fractured Bedrock
- Bioremediation of 1,4-Dioxane

### **Bioremediation of 1,4-Dioxane**

- Direct metabolic oxidation
  - Dioxane serves as substrate
  - May be better suited for higher concentrations
  - Pseudonocardia dioxanivorans sp. Strain CB1190, Rhodococcus sp., Amycolata sp., Mycobacterium vaccae)
  - Bioaugmentation cultures now available
- Co-metabolic oxidation



1,4-Dioxane ( $C_4H_8O_2$ )

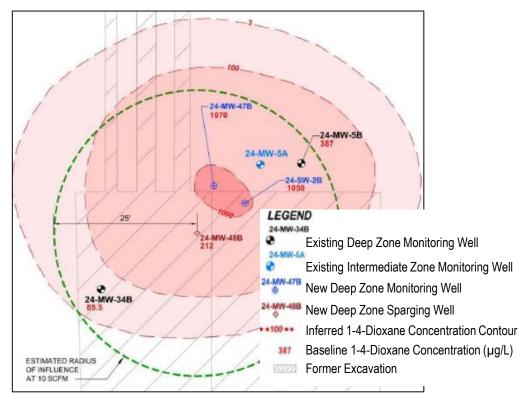
- Primary substrates include hydrocarbons such as ethane, propane, & toluene
- May be more effective for lower concentrations
- Pseudonocardiacae strain CB1190, Pseudonocardia sp. strain ENV487, Mycobacterium sp. ENV421, Nocardia sp. ENV425)

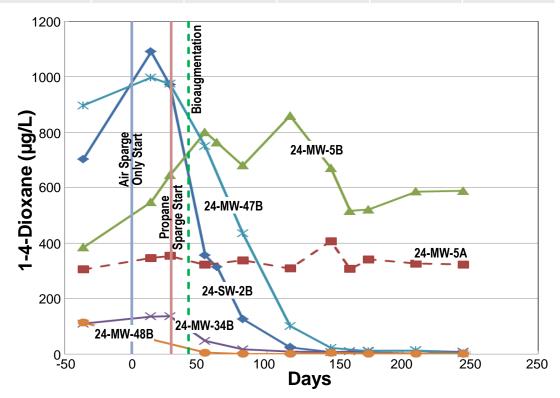
## New Developments in 1,4-Dioxane Site Management (SERDP ER-2307)

- Most 1,4-dioxane plumes are dilute, but not as long as originally thought
- Storage in low permeability zones may contribute to 1,4-dioxane persistence
- There is evidence of attenuation at field sites
  - Positive correlation between increasing oxygen concentrations in groundwater and 1,4-dioxane attenuation
  - Negative correlation with high levels of metals and cVOCs
- Treatment train approach may be necessary
  - ISCO followed by EISB
  - Direct and co-metabolic aerobic treatment may be effective when 1,4-dioxane concentrations are high
- MNA may be a valuable tool for remediation at low concentration sites (e.g., <100 ppb)

### Cometabolic 1,4-Dioxane Bioremediation – Vandenberg AFB, CA

Soil Sample I	Location	24-PMW-44	24-PMW-44	24-PMW-44	24-PMW-44	24-PMW-45	24-PMW-45	24-PMW-45	24-PMW-45	24-PMW-45	24-PMW-45
Sample Depth (ft bgs)		10-12	10-12	15-17.5	15-17.5	10-15	10-15	10-15	20-21	20-21	20-21
Amendment		propane	methane	propane	methane	propane	methane	ethane	propane	methane	ethane
1-4-Dioxane	Time = 0	376	334	405	383	341	366	362	682	350	373
Concentration (µg/L)	7 days	<12.5	356	<12.5	332	<12.5	356	<12.5	<12.5	305	101





Source: Lippincott, D.R., R. Steffan, S. Streger, J. Hinkle, J. Stromo, K. Gerber, and A. Nelson. 2014. "Field-scale Demonstration of *In Situ* 1,4-Dioxane Bioremediation," In *Proceedings of the Battelle Ninth International Conference on Remediation of Chlorinated and Recalcitrant Compounds,* Monterey, CA, May 19-22.

#### 47 Technological Advances to Address Complex Sites

## **NAVFAC EXWC 1,4-Dioxane Remediation Research and Development**

- NESDI Project 545 North Island, CA (Spring 2017)
  - Biotreatment of 1,4-dioxane 'source' area (ppm concentrations)
  - Conducting laboratory biotreatability tests
  - Scale-up of best lab tech to be evaluated
  - Pilot test
- ESTCP Project ER-201733 North Island, CA (Spring 2017)
  - Comingled plume 1,4-dioxane (ppm levels) and chlorinated solvents
  - Aerobic cometabolism with multiple primary substrates
  - Potential limited effectiveness of single primary substrate (competitive inhibition)
- Headquarters-Funded Project Bedford, MA; Brunswick, ME; North Island, CA; Whidbey Island, WA (Current)
  - Testing for 1,4-dioxane biomarkers and performing laboratory MNA tests
  - Two sites have already been sampled with the other two later in the spring



### **Other 1,4-Dioxane Research and Development**

#### • Pilot test at Former Air Force Plant 3

- -Two biobarriers in sequence, upgradient anaerobic barrier (to produce methane), downgradient barrier to generate oxygen for methanotrophs to generate methane monooxygenase
- SERDP ER-2300 *In Situ* Biodegradation of 1,4-Dioxane: Effects of Metals and Chlorinated Solvent Co-Contaminants
- SERDP ER-2303 Evaluation of Branched Hydrocarbons as Stimulants for *In Situ* Cometabolic Biodegradation of 1,4-Dioxane and Its Associated Co-Contaminants
- SERDP ER-2306 Cometabolic Aerobic Biodegradation of 1,4-Dioxane by Methanotrophs in a Co-Mingled Chlorinated Solvent Plume

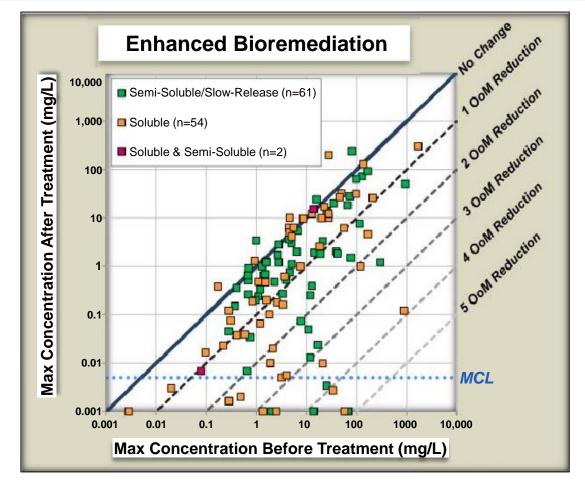
- Introduction
- Review of Enhanced Bioremediation
- Best Practices for Successful Application, Distribution, and Mixing of Amendments
- Technological Advances to Address Complex Sites

Innovation in Amendment Formulations

- Best Practices and Advances in Monitoring
- BioPIC A Tool to Select, Evaluate, and Convince
- Wrap-Up

# **Electron Donors – Which Should I Use?**

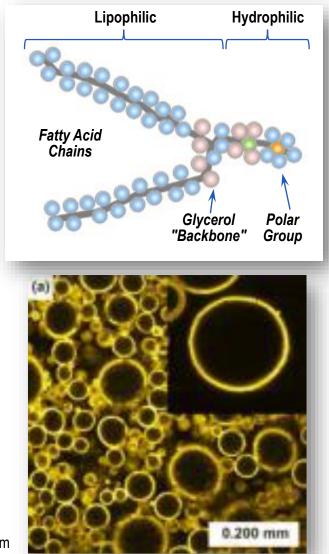
- Wide variety of electron donor amendments available
  - Soluble substrates
  - Slow release substrates
  - Solid substrates
- Soluble and slow release demonstrated to perform similarly
- Type of amendment should be based on sitespecific factors and objectives
- Work closely with vendors, use available dosing design tools



Source: ESTCP ER-201120, Final Report, GSI International, March 2016

# **Example – Emulsified Lecithin Substrate**

- ELS<sup>™</sup> microemulsion lecithin-based food grade carbon
- Amphiphilic (has hydrophobic and hydrophilic ends)
- Composed of fast release and slow release electron donor
- Provides nitrogen and phosphorous
- Small size for easy distribution (60% <1  $\mu$ m, 85% <2  $\mu$ m)
- High yield of hydrogen



Source: Courtesy of Peroxychem

#### **Quick Release Electron Donors**

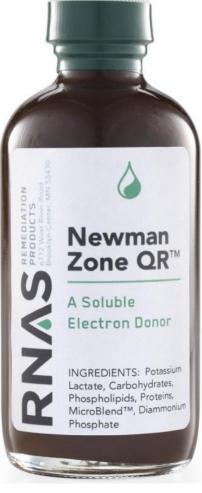
- Complex blend of food grade carbon source, nutrients, cofactors, and vitamins
- Average longevity (typically months)
- Stimulates rapid microbial growth
- RNAS (Newman Zone QR), EOS (EOS QR), Tersus (EDS QR) have developed proprietary formulas<sup>1</sup>

#### Example – Newman Zone QR

- Contains lactate, complex carbohydrates, phospholipids, soluble protein, Microblend<sup>™</sup>, and phosphate
- Viscosity similar to water
- Highly soluble in groundwater

1) A wide range of electron donors are available. The Navy does not endorse any particular type. Selection should be based on site-specific conditions and project objectives.

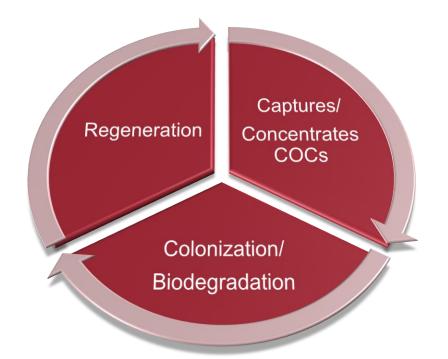




Source: Courtesy of RNAS

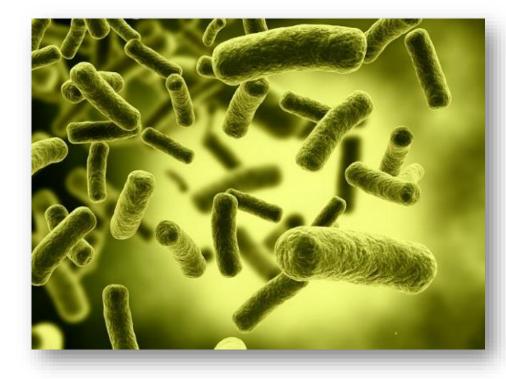
### **PlumeStop® Colloidal Liquid Activated Carbon**

- Colloidal biomatrix 1- to 2-µm particles of activated carbon
- Distributes well under low injection pressures (thin film of large carbon loading)
- Long lasting therefore addresses matrix diffusion
- Resists clumping
- No fracturing necessary
- No plugging of formation
- Can be applied in conjunction with an electron donor



### **Bioaugmentation Cultures**

- Many bioaugmentation cultures to choose from
- Mixtures of a variety of bacteria
  - -Can help address issues with co-contaminants
- Low-pH tolerant cultures more commonly available -KB-1 Plus (pH 5.8)
- Cultures continue to be developed and optimized
  - -Aerobic degradation of 1,4-dioxane
  - -Anaerobic benzene degradation



# Pocket Reference for Commercially Available Bioaugmentation Cultures for Reductive Dechlorination

Vendor <sup>1</sup>	Culture	Target Contaminants	Other	Vendor Web Address
Sirem	KB-1 KB-1 Plus	Chlorinated ethenes, ethanes, methanes, propanes, RDX, chloroflourocarbons	Well-suited for low pH (5.8 to 6.3) aquifers	http://siremlab.com/kb-1-kb-1-plus/ http://siremlab.com/kb-1-kb-1-plus/
Regenesis	<b>BDI Plus</b>	Chlorinated ethenes/ethanes		https://regenesis.com/remediation-products/
EOS Remediation	BAC-9	PCE, TCE, <i>cis</i> - & <i>trans</i> -DCE, VC, Freon 113, mixed plumes containing 1,1,1-TCA & 1,1,2-TCA, dichloroethane isomers, CT, chloroform, and bromine compounds		http://www.eosremediation.com/bac-9-product- information/
	BCI-e	Chlorinated ethenes	Variations of cultures are	
BCI Inc.	BCI-a	TCA, 1,1-DCA, and chlorinated ethenes	available, which are not inhibited	http://www.bcilabs.com/s.bioaug.html
Borino.	BCI-t	Trichlorobenzene and Dichlorobenzenes	by chloroform, high PCE conc., TCA, and brackish water	<u>ntp://www.boliabo.com/o.bloadg.ntmi</u>
Taura	TSI DC	Chlorinated ethenes, ethanes, 1,1,1-trichloroethane, 1,1-dichloroethane, chloroethane, carbon tetrachloride and chloroform		http://www.terrasystems.net/bioremediation2.html
Terra Systems	TSI DC-TCA	Chlorinated ethenes, 1,1,1-trichloroethane (1,1,1- TCA), 1,1,2-trichloroethane (1,1,2-TCA), 1,2- dichloroethane (1,2-DCA), and 1,1-dichloroethane (1,1-DCA)	Equal concentrations Dhc and Dehalobactor	http://www.terrasystems.net/bioremediation2.html
Redox Tech	RTB-1	Chlorinated ethenes		http://www.redox- tech.com/Products/bioaugmentaion-with-rtb-1.html


1) Other cultures may be available. The Navy does not endorse any particular type. Selection should be based on site-specific conditions and project objectives.

56 Innovation in Amendment Formulations

## **Methane Inhibiting Amendments?**

• Methane

- Production indicates that the electron donor was consumed by methanogens instead of target microbes
- Potential to create explosive concentrations of methane?
- Vapor intrusion
- Greenhouse gas
- Amendments formulated using red yeast rice extract
  - Contains statins, mono-unsaturated fatty acids, vitamins and nutrients
- Provect-CH<sub>4</sub>
  - Water soluble powder
  - Persists 1 to 3 months in aquifer



Well Location	Time after Addition	CH₄ PID (ppm)	CH4 FID (ppm)
MW-4	0 min	297	>50,000
(ABC Only)	5 min	439	>50,000
MW-207s (Provect CH₄ )	0 min	82	Out of range
	5 min	41	1,599

Source: Courtesy of Provectus

#### 57 Innovation in Amendment Formulations

- Introduction
- Review of Enhanced Bioremediation
- Best Practices for Successful Application, Distribution, and Mixing of Amendments
- Technological Advances to Address Complex Sites
- Innovation in Amendment Formulations

Best Practices and Advances in Monitoring

- BioPIC A Tool to Select, Evaluate, Convince
- Wrap-Up

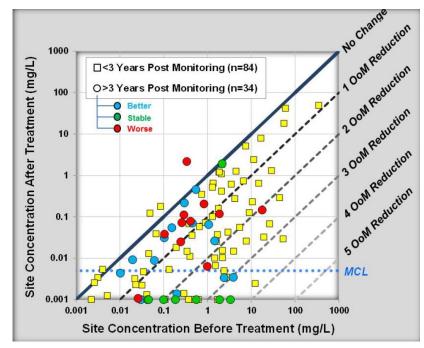
### **Process and Performance Monitoring Parameters**

Measurement	Process	Performance	Common Evaluation Purposes
Pressures, Volumes, & Flowrates	Х		Amendment dosage, formation of fractures, fouling
COC Concentrations		Х	Treatment progress, rebound
Soil Gas Vapors	Х	Х	Biodegradation and vapor intrusion
Groundwater Levels	Х	Х	Distribution of amendments, preferential pathways, fouling, radius of influence
Groundwater Quality and Alkalinity		Х	Amendment distribution, suitability of aquifer for survival and proliferation of microorganisms (e.g., suitable pH and buffering)
Total Organic Carbon	Х	Х	Electron donor distribution and supply
Visual Observations	Х		Amendment distribution (e.g., presence in wells, gas bubbles)
Dissolved Hydrocarbon Gases		Х	Degradation progress, high methane can be hazardous to bacteria and present health and safety issues.
Dissolved Metals		Х	Evaluate redox conditions, metals mobilization
Bacteria & Gene Counts		Х	Assess quantities of microorganisms and/or specific degradative genes

59 Best Practices and Advances in Monitoring

## What period of long-term monitoring is adequate?

• No statistically significant trend that median concentration reduction is greater at sites with <3 years of monitoring compared to 3 to 12 years



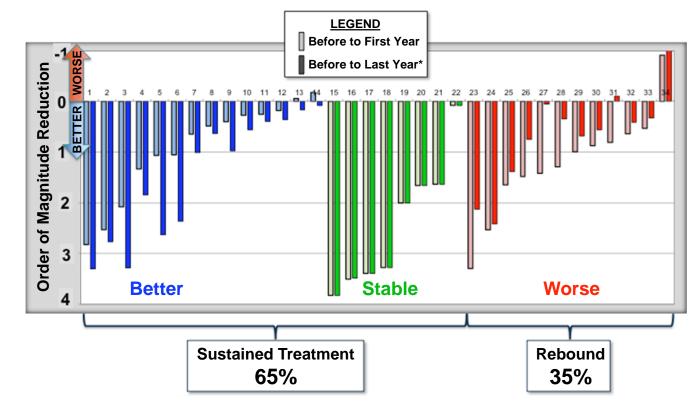
Source: ESTCP ER-201120

Key 3 years of long-term monitoring likely is sufficient to demonstrate Point efficacy of the remedy

#### 60 Best Practices and Advances in Monitoring

## What about monitoring for rebound?

- In general, sustained treatment observed at sites that achieved at least 2 OoM reduction within one year of treatment
- Only a small percentage of sites able to achieve an additional OoM after first year
- Extent of rebound, when occurred, was generally less than 1 OoM
- At all but 2 sites, concentration after final year was less than pretreatment value
- At sites where rebound occurred, median concentration reduction decreased from 90% to 67%



\* Average time between first year and last year = 6 years

Source: ESTCP ER-201120

# Monitoring of Secondary Water Quality Impacts (SWQI) (SERDP ER-2341)

- Application of enhanced bioremediation can have long-term impacts to groundwater
  - -Potential adverse impacts on future groundwater use
  - Potential to exceed secondary maximum contaminant levels for iron, manganese, and total dissolved solids
  - -Potential to mobilize hazardous compounds such as arsenic
  - -Health and safety (e.g., formation of methane and hydrogen sulfide)
- Evaluated long-term performance data at 47 sites
  - –Distinguished between upgradient, injection zone, and downgradient (<10, 10 to 25, 25, to 50, and >50 m) locations

SWQIs of Interest
Oxygen (O <sub>2</sub> )
Nitrate (NO <sub>3</sub> -)
Sulfate (SO <sub>4</sub> <sup>2-</sup> )
Manganese (MN <sup>2+</sup> )
Dissolved Iron (Fe <sup>2+</sup> )
Arsenic (As)
Methane (CH <sub>4</sub> )
Sulfide (S <sup>2-</sup> )
Total Organic Carbon (TOC)
рН

#### SWQI (SERDP ER-2341) Key Results

- Most SWQI attenuate rapidly outside of the injection area
- SWQIs unlikely to adversely impact potable water supplies
  - Significant SWQIs were located in or less than 10 m of the injection area
  - Large percentage (92%) of SWQIs were within cVOC plume
- Elevated levels of As were highly correlated with dissolved iron
- The reduced iron and sulfur and organic carbon will cause the downgradient aquifer to remain anoxic for years

SWQI	<b>O</b> <sub>2</sub>	NO <sub>3</sub> -	SO42-	\$ <sup>2-</sup>	Fe <sup>2+</sup>	MN <sup>2+</sup>	As	CH <sub>4</sub>	тос	рΗ
Injection Area	NS	NS	-	+	+++	+++	+	++	+++	-
Downgradient (0 to 10 M)	NS	NS	NS	+	+	+++	+	+	++	NS
Downgradient >10 M	NS	NS	NS	NS	+	+	+	+	+	NS

## **Advanced Monitoring Tools to Assess EISB Performance**

alyze relative abundance of isotopes ( <sup>13</sup> C & <sup>12</sup> C) antification of target genes louresecent dye is appended to a particular gene of interest. burescent light emitted is used to determine abundance aluate community composition based on the presence of 16S NA genes	Is biodegradation occurring? Are necessary organisms present in sufficient quantity? What impact does amendment addition have on the community? What other microorganisms are present in the environment, and what impact do they have on the microorganisms or processes of interest? Does the microbial community change in response to an amendment? How diverse is a community and what functional genes are present? What competing organisms are present?
louresecent dye is appended to a particular gene of interest. burescent light emitted is used to determine abundance aluate community composition based on the presence of 16S	What impact does amendment addition have on the community? What other microorganisms are present in the environment, and what impact do they have on the microorganisms or processes of interest? Does the microbial community change in response to an amendment? How diverse is a community and what functional genes are present?
ourescent light emitted is used to determine abundance aluate community composition based on the presence of 16S	<ul><li>impact do they have on the microorganisms or processes of interest?</li><li>Does the microbial community change in response to an amendment?</li><li>How diverse is a community and what functional genes are present?</li></ul>
	what competing organisms are present:
acement of isotopically modified ( <sup>13</sup> C & <sup>15</sup> N) contaminants in uifer, followed by subsequent analysis of byproducts	Is biodegradation occurring? Can biodegradation occur under modified conditions? Are organisms present capable of degrading the contaminant?
es surrogate compounds that are transformed by target zymes into distinct and readily detectable products.	Which known organisms are present and active? What is the rate of contaminant degradation?
alysis of the proteins (enzymes) produced by a microbial mmunity	Is a specific organism actively degrading the contaminant of concern?
es zyn aly	surrogate compounds that are transformed by target nes into distinct and readily detectable products. sis of the proteins (enzymes) produced by a microbial

64 Best Practices and Advances in Monitoring

RITS 2017: Enhanced In Situ Bioremediation – State of the Practice

# **Monitoring EISB with Omics**

- Next generation sequencing
  - Differentiates community composition (qualitative)
  - Does not detect every genus
- qPCR (presence)
  - Quantitative measurement of specific organisms or functional genes
  - Need to know what you are looking for
- Proteomics (activity)
  - Provides a direct measurement of microbial activity
  - Are bacteria actively degrading COCs?

#### **Omics Provides Answers**

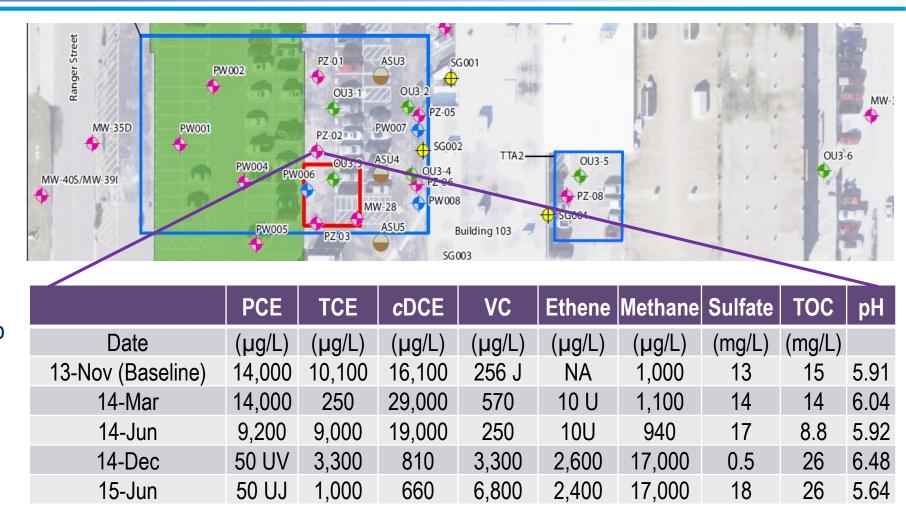
- What is the composition of the microbial community and which organisms are thriving?
- How does the community change with time and/or environment?
- Should bioaugmentation be performed?
- Is active degradation occurring?
- Why is VC stall occurring?
- If/when should amendments be reapplied?



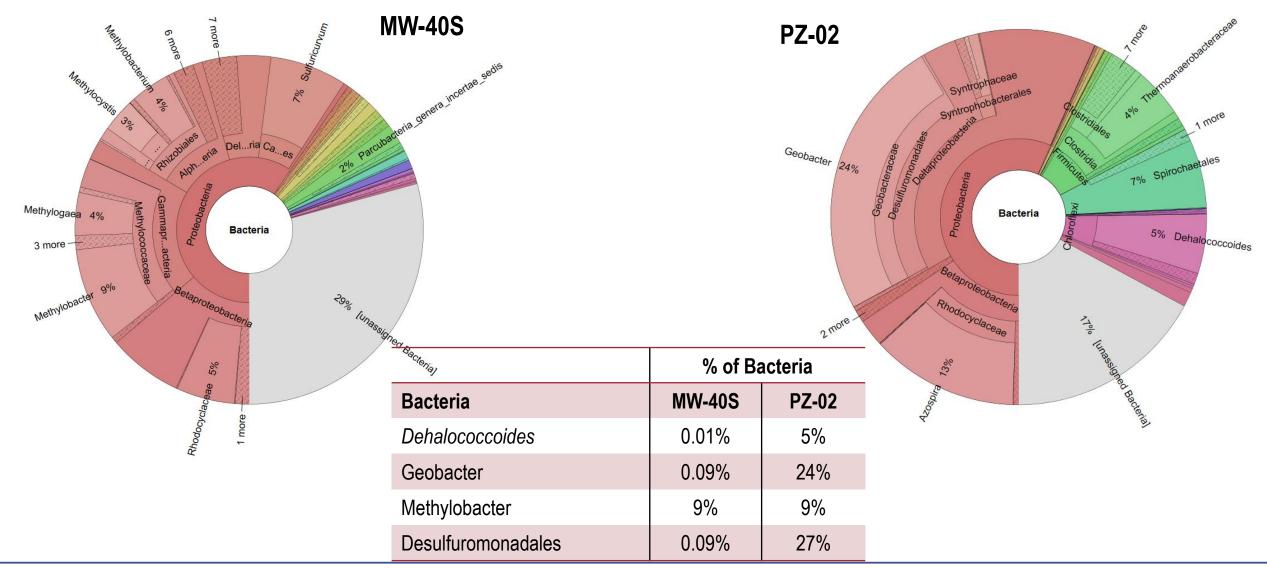
## **Case Study Naval Air Station, Jacksonville, FL**

- Injections conducted in December 2013
- 50 injection points in two treatment areas (TTAs)
- Injection at 2 depth intervals
- ~146,610 gallons of 0.7% emulsified vegetable oil solution injected (~ 99% of design volume)

#### ~100 liters of KB-1<sup>®</sup> injected



#### **NAS Jacksonville Omic Results**



67 Best Practices and Advances in Monitoring

### NAS Jacksonville Omic Results (cont.)

- qPCR results indicated 3 x 10<sup>7</sup> C/L vcrA genes in treatment area
  - Increased exponentially December 2014
- vcrA and bvcA peptides detected at high levels in treatment area indicating active degradation was occurring

	PCE	TCE	cDCE	VC	Ethene	Methane	Sulfate	тос	рН	vcrA Gene	vcrA Peptide	bvcA Peptide
Date	(µg/L)	(µg/L)	(µg/L)	(µg/L)	(µg/L)	(µg/L)	(mg/L)	(mg/L)				
13-Nov (Baseline)	14,000	10,100	16,100	256 J	NA	1,000	13	15	5.91	3,000		
14-Mar	14,000	250	29,000	570	10 U	1,100	14	14	6.04	6,000		
14-Jun	9,200	9,000	19,000	250	10U	940	17	8.8	5.92	4,000		
14-Dec	50 UV	3,300	810	3,300	2,600	17,000	0.5	26	6.48	3 x 10 <sup>7</sup>	Detected	Detected
15-Jun	50 UJ	1,000	660	6,800	2,400	17,000	18	26	5.64	7 x 10 <sup>7</sup>		

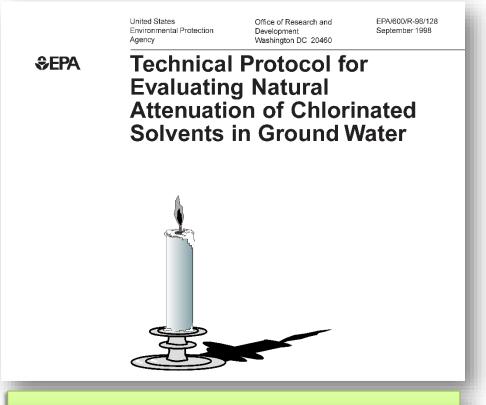
- Introduction
- Review of Enhanced Bioremediation
- Best Practices for Successful Application, Distribution, and Mixing of Amendments
- Technological Advances to Address Complex Sites
- Innovation in Amendment Formulations
- Best Practices and Advances in Monitoring

BioPIC – A Tool to Select, Evaluate, and Convince

• Wrap-Up

# What is BioPIC (ESTCP ER-201129)?

- <u>**Bio**</u>remediation <u>**P**</u>athway <u>I</u>dentification <u>**C**</u>riteria
- Updated protocol for evaluating natural attenuation
- Guides users in the selection of MNA, biostimulation and/or bioaugmentation or other remedial technology
- Spreadsheet driven (Excel™)
- Currently limited to chlorinated ethenes



Based on EPA/600/R-98/128 (Sep 1998)

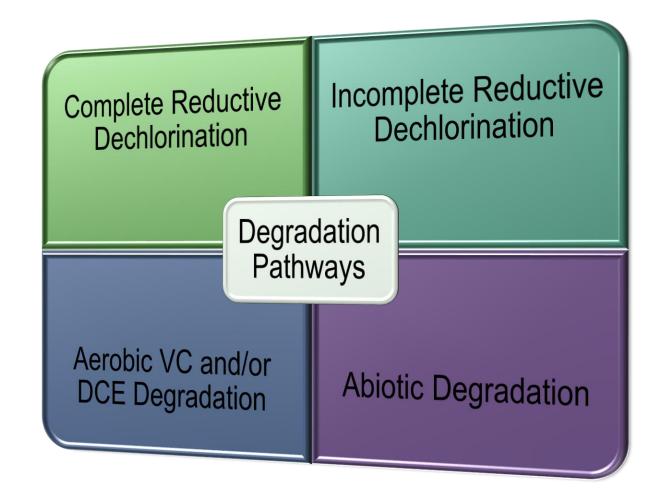
To Obtain BioPIC

https://serdp-estcp.org/content/search?cqp=Standard&SearchText=ER201129&x=0&y=0

Or search under ER-201129 Report

### **Reaction Pathways Covered in BioPIC**

- Leverages relationships between biogeochemical parameters and degradation rates to deduce major degradation pathways
- Considers biotic AND abiotic processes
- Provides decision criteria for evaluating the need for biostimulation and bioaugmentation



#### **Parameters of Interest**

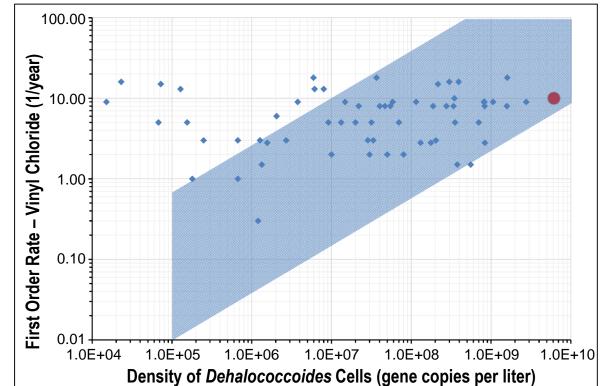
- Team compared attenuation rates of PCE, TCE, *cis*-DCE, and VC to a comprehensive list of bioremediation parameters
- DHC density (TCE, *c*DCE, and VC only), magnetic susceptibility, FeS, CH<sub>4</sub>, and Fe (II) were found to have a direct correlation to attenuation rates
- BioChlor was used to calculate rate constants

Paramet	ters of Ir	nterest	Evaluat	ted

- DHC cell density Fe (II)
- DHC/total bacteria
- Rdases
- Rdases/DHC
- DO
- ORP
- Magnetic susceptibility
- Ethene TOC (in water)
- VC conc.
- Rdases vs. VC conc.
- FeS

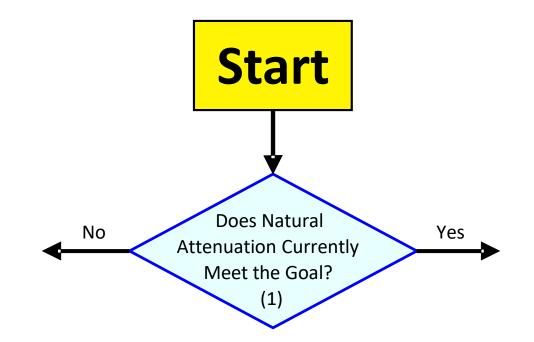
• *Mn(II)* 

• CH₄



#### 72 BioPIC – A Tool to Select, Evaluate, and Convince

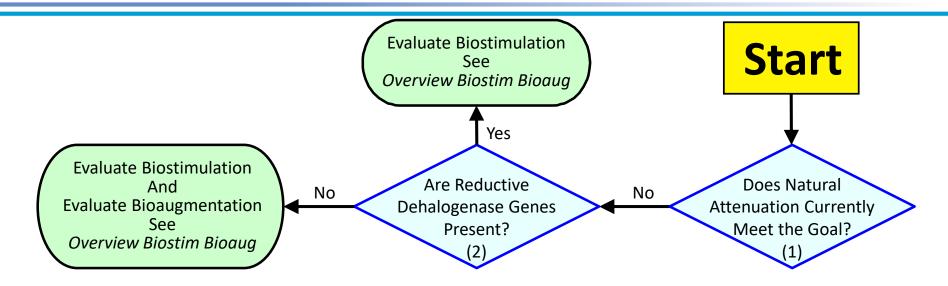
### **BioPIC Tour: 1st Question**



1	Does Natural Attenuation Currently Meet the Goal?		Yes	No		ision erion	Help				
			Yes	No		ision erion	Help	Back			
		-	PCE) Yes	(TCE) Yes	(DCE) Yes	(VC) Yes	No		ision erion	Help	Back

#### 73 BioPIC – A Tool to Select, Evaluate, and Convince

# **BioPIC Tour: 2nd Question**

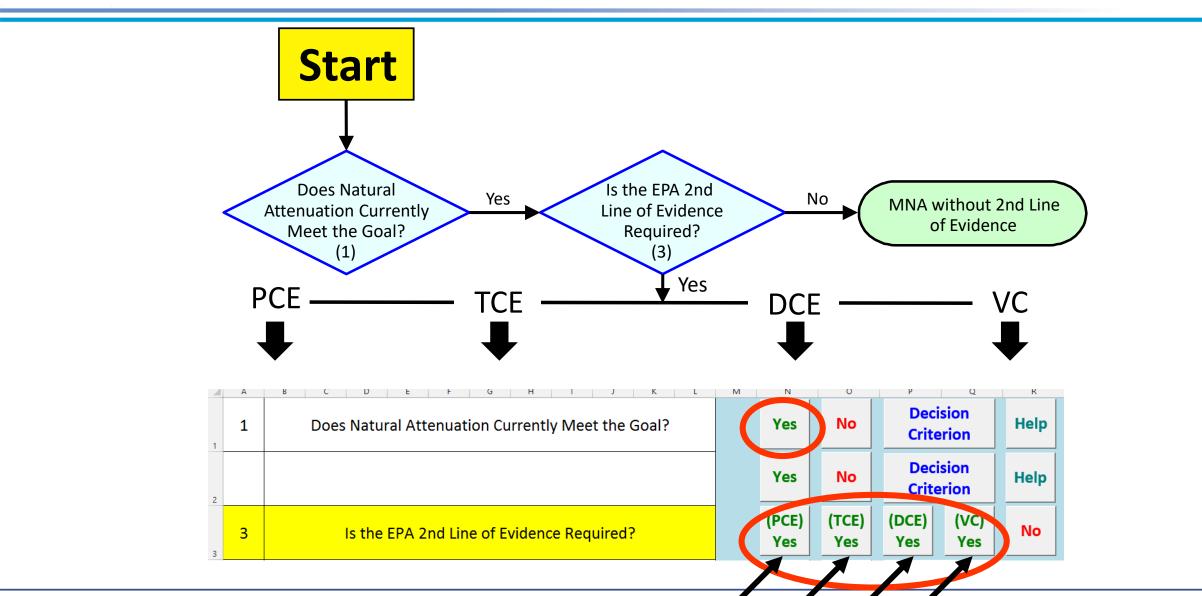


- Decision Criteria: qPCR data is used to identify DHC presence
- If the density of the pceA, tceA, bvcA, or vcrA genes are greater than 1,000 gene copies per liter of groundwater, that gene is considered to be present

1	Does Natural Attenuation Currently Meet the Goal?	Y	'es	No		ision erion	Help	lelp			
2	Are Reductive Dechlorination Genes Present?	Y	'es	No	Decision Criterion		Help	Back			
		-	CE) 'es	(TCE) Yes	(DCE) Yes	(VC) Yes	No		cision erion	Help	Back

#### 74 BioPIC – A Tool to Select, Evaluate, and Convince

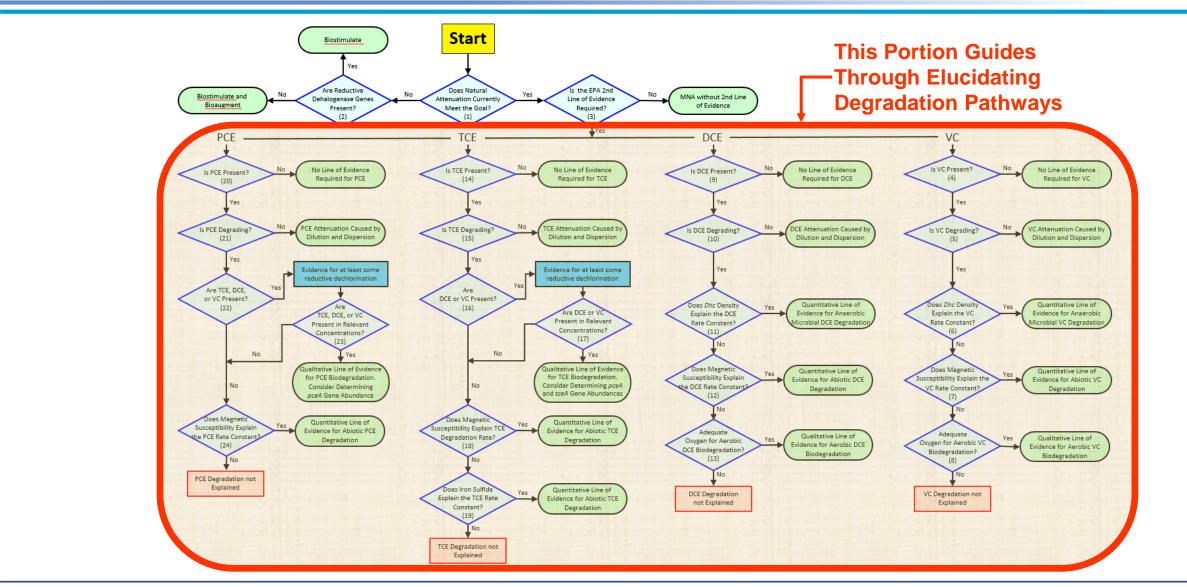
## **BioPIC Tour: 2nd Line of Evidence**



#### 75 BioPIC – A Tool to Select, Evaluate, and Convince

RITS 2017: Enhanced In Situ Bioremediation – State of the Practice

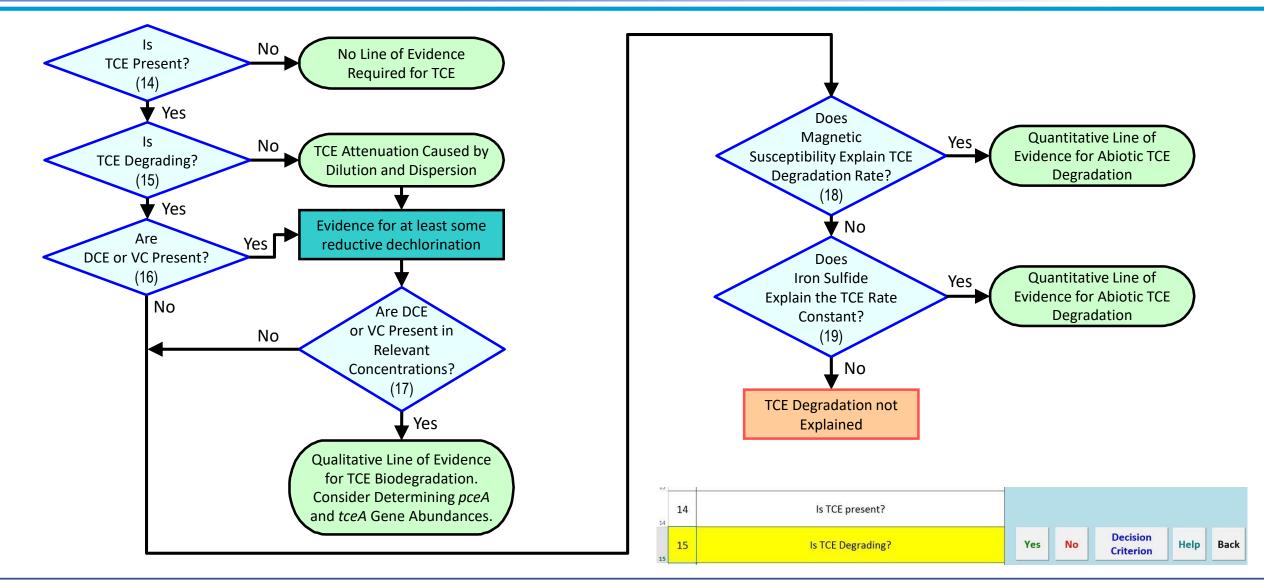
# **BioPIC Tour: Identifying Pathways**



76 BioPIC – A Tool to Select, Evaluate, and Convince

**RITS 2017: Enhanced In Situ Bioremediation – State of the Practice** 

# **TCE Pathway**

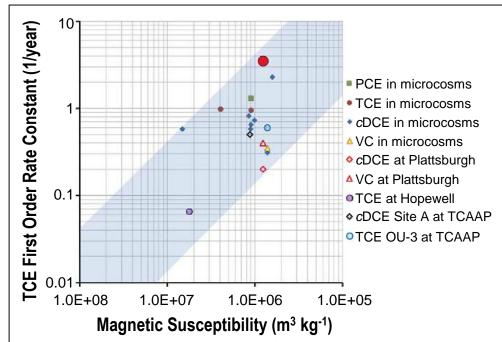


#### 77 BioPIC – A Tool to Select, Evaluate, and Convince

# **Required Data to Determine Pathways**

- Data needed to evaluate rate constants
  - -Determine rate constant using BioChlor
- DHC density (for TCE, cDCE, and VC only) using qPCR
- Magnetic susceptibility either from a soil sample or water sample using a sonde (if abiotic pathways are suspected)
- FeS
- CH<sub>4</sub>

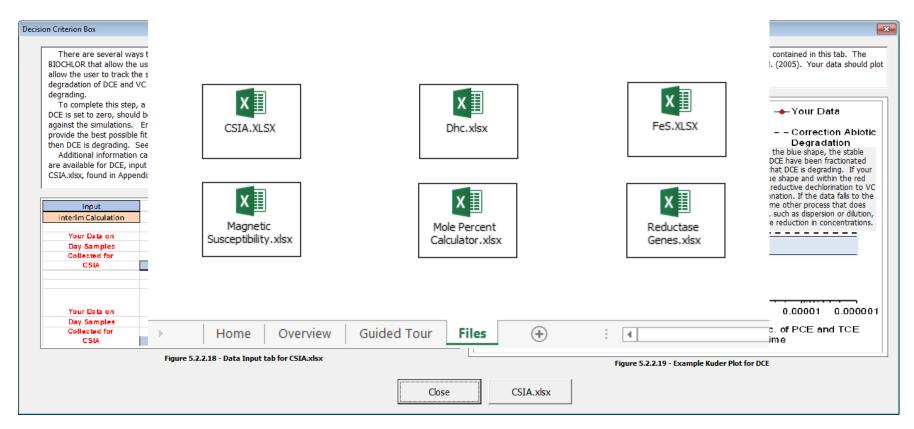
### Does Magnetic Susceptibility Explain TCE Degradation Rate?



<sup>•</sup> Fe(II)

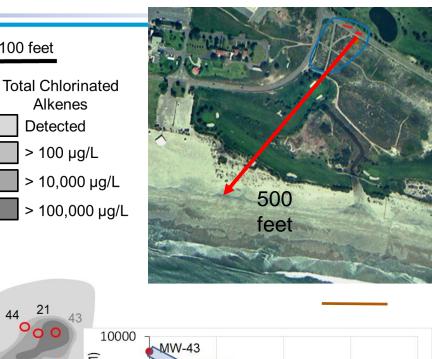
# **BioPIC Tour: Decision Criteria Files**

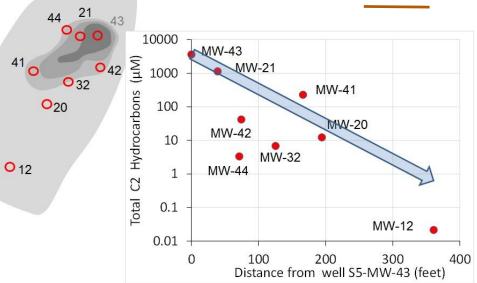




# **BioPIC Case Study Site 5, Unit 2 NASNI, CA**

- Background
  - Served as a solid-waste disposal facility from 1940s until 1968
  - 1,000 to 2,000 tons of unseparated debris
  - Developed into a golf course in 1984
- Chlorinated ethene contamination
- Regulatory driver
  - Receptor is the high tide line (waters of State of California)
  - Will TCE, DCE and Vinyl Chloride (VC) reach the receptor at concentrations in excess of the surface water standards?



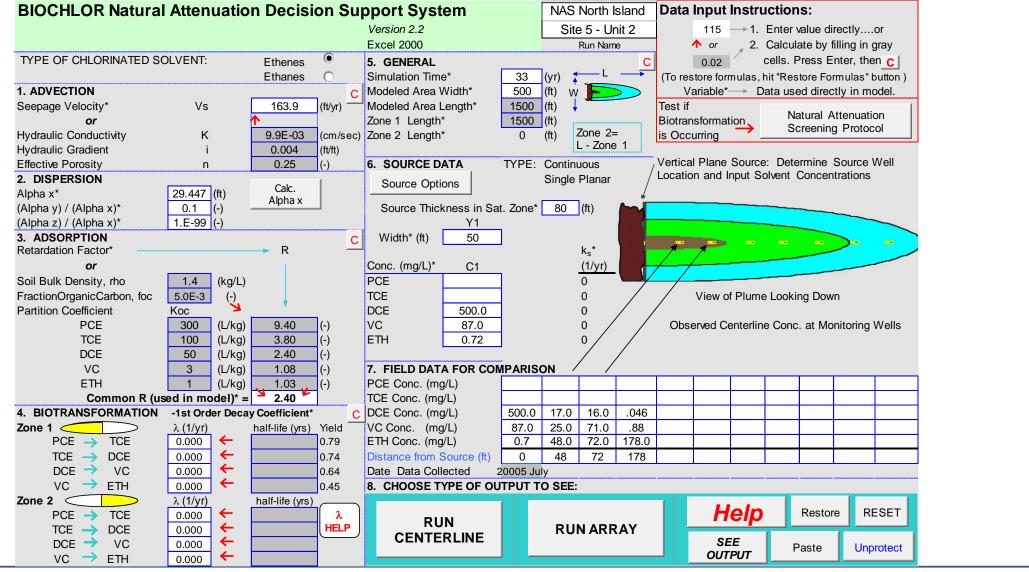


100 feet

Alkenes

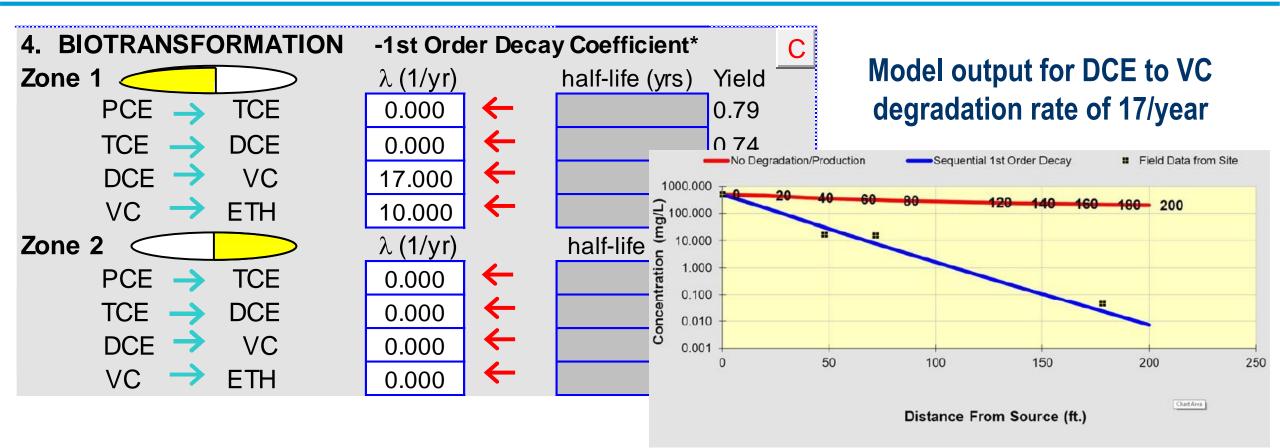
Detected

### Case Study Site 5 NASNI Does Natural Attenuation Address Site Goals?



81 BioPIC – A Tool to Select, Evaluate, and Convince

### Case Study Site 5 NASNI Optimum Rate Constants for Degradation of DCE



Key Natural attenuation can be expected to keep concentrations of DCE and VC below the regulatory standard at the receptor

82 BioPIC – A Tool to Select, Evaluate, and Convince

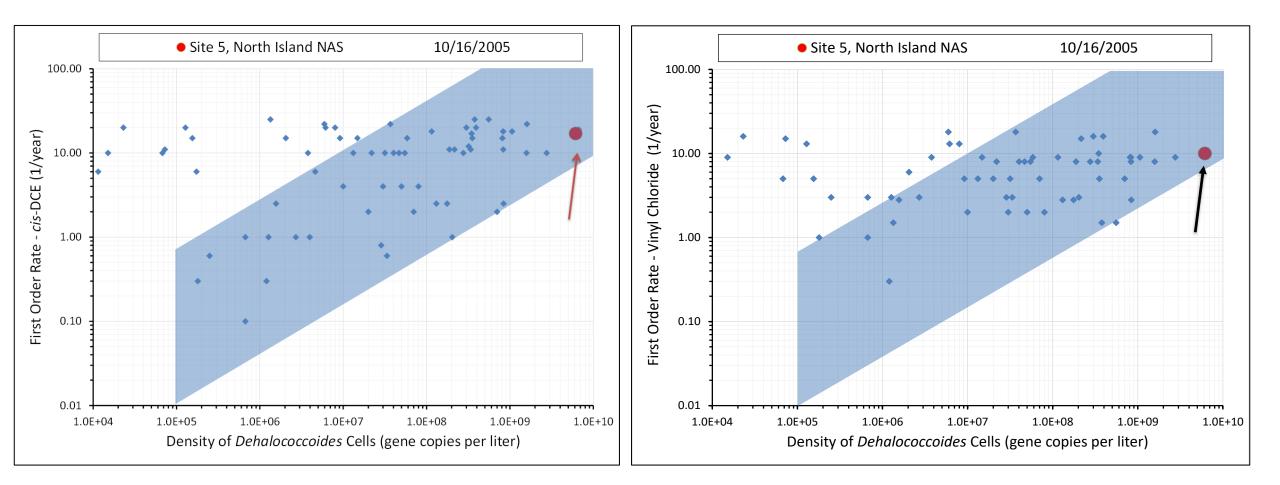
### Case Study Site 5 NASNI Are DHC bacteria responsible for the rate of reductive dechlorination?

			Overwrite input cells	The BASELINE rate constant
oPCR data is used to	o identify DHC presence and dense	sitv	with data	is the slowest rate constant
q. or data is dood to			specific to your site	that is plausibly associated
			Input	with Dehalococcoides DNA (Dhc)
				Fraction of rate constants in the
MW-21			First order rate constant	benchmark data set that
		for degradation	exceed the BASELINE to a	
MW-30	10-6-2005		per year	extent than this rate constant
0	Density of Dhc 16s ribosomal	cis-DCE	17	>80%
DNA		Vinyl Chloride	10	>80%
Gene Copies per Liter			qPCR assay	
			Gene copies per liter	
	MW-21 has 6.15E + 09			
		Dehalococcoides 16s rRNA	6.15E+09	
	MW-30 has 3.47E + 08			
		Location and Site	Site 5, North Island NAS	
		Date	10/16/2005	
0	Is DCE procent?			

9	9	Is DCE present?					
10	10	Is DCE Degrading?					
11	11	Does Dhc Density Explain the DCE Rate Constant?	Yes	No	Decision Criterion	Help	Back

83 BioPIC – A Tool to Select, Evaluate, and Convince

### Case Study Site 5 NASNI Determine if DHC are Responsible for the Dechlorination Rate



- Introduction
- Review of Enhanced Bioremediation
- Best Practices for Successful Application, Distribution, and Mixing of Amendments
- Technological Advances to Address Complex Sites
- Innovation in Amendment Formulations
- Best Practices and Advances in Monitoring
- BioPIC A Tool to Select, Evaluate, and Convince



# Key Points and Take-Home Messages – EISB Design & Implementation

- Design of EISB applications must be developed based on site-specific conditions and RAOs/RGs
  - -Wide range of amendments with varying properties
  - -Bioaugmentation. Is it necessary?
  - -Consider active, passive, and hybrid application techniques
- BioPIC is a useful tool to aid in design and implementation of an EISB remedy
- Achieving adequate contact between amendments and COCs remains one of the most challenging aspects of EISB
- Different amendments will achieve different radii of influence, will be consumed at different rates, and may need to be reapplied at different intervals

## Summary of Key Site-Specific Factors that Impact Bioremediation Design and Amendment Distribution

Site-Specific Factor	Impact
Hydrogeology	<ul><li>Amendments distribution and mixing</li><li>Amendment type (aqueous vs. slow release)</li></ul>
Nature and Extent of Contamination	<ul> <li>Overall remedial design and approach         <ul> <li>Treatment vs. containment</li> <li>Amendment types and dosage</li> <li>Number, spacing, and design of wells/injection points</li> <li>Frequency of re-application</li> </ul> </li> </ul>
Biological and Geochemical Conditions	<ul> <li>Need for bioaugmentation</li> <li>Buffer requirements</li> <li>Low temperatures (&lt;10°C) can inhibit biological reactions</li> <li>Metals can be solubilized</li> </ul>
Location and Infrastructure	<ul><li>Well/injection point design</li><li>Vapor monitoring and recovery</li></ul>
Remedial Action Objectives	<ul> <li>Type of system <ul> <li>Active vs. passive</li> <li>Treatment vs. containment</li> </ul> </li> <li>Types and number of application of amendments</li> <li>Frequency of re-application</li> </ul>

# **Key Points and Take-Home Messages – Monitoring**

- Always develop a monitoring plan
  - Monitor potential changes outside of the treatment area
  - Consider using high-resolution site characterization and innovative diagnostic tools
  - Monitor health and safety impacts



- Secondary groundwater quality impacts are not likely to occur outside of the treatment area; however, the treatment area may remain anoxic/reducing for years
- Metagenomics and proteomics are powerful monitoring tools that can be used to develop the CSM and monitor remedy performance



Monitoring between and after injections is much more than monitoring changes in COC concentrations!

# **Key Points and Take-Home Messages – Recent Developments**

- New technologies such as Ek-Bio, heat-enhanced bioremediation, and application of shear thinning fluids are being developed, which can be used to address complex sites
- Formulations of amendments (electron donors, bioaugmentation cultures, and buffers) continue to be developed and optimized.
- Advanced MBTs, especially "omics" continue to be developed at a rapid rate and provide powerful tools to assess bioremediation (e.g. proteomics)
- 1,4-dioxane is degradable by direct and cometabolic mechanisms
  - Attenuation is positive correlation between increasing oxygen concentrations in groundwater, but negatively correlated with high levels of metals and cVOCs
  - -Additional data/demonstrations needed and are underway

# **Future Directions**

- Develop innovative cost-effective methods to ensure contact between the microbial community, electron donors, and contaminants
  - -Fine-grained lower-permeability zones
- Improved understanding and modeling of bioaugmented cultures in aquifer
- Better understanding of long-term impacts of bioremediation
- Improved understanding and modeling of contributions of biotic versus abiotic processes

# **Additional Resources**

- NAVFAC (2016) Design Considerations for Enhanced Reductive Dechlorination
- SERDP (2016) Numerical Modeling of Post Remediation Impacts of Anaerobic Bioremediation on Groundwater Quality (Borden)
- SERDP (2014) Standardized Procedures for use of Nucleic Acid Based Tools (Lebron et al.)
- SERDP & ESTCP (2013) Bioaugmentation for Groundwater Remediation (Stroo et al.)
- U.S. EPA (2013) Introduction to In Situ Bioremediation of Groundwater
- SERDP & ESTCP (2010) In Situ Remediation of Chlorinated Solvents (Stroo and Ward)
- ESTCP (2010) Application of Nucleic Acid-Based Tools for Monitoring Monitored Natural Attenuation (MNA), Biostimulation and Bioaugmentation at Chlorinated Solvent Sites
- Interstate Technology and Regulatory Council (ITRC) (2008a) Guidance on Enhanced Attenuation of Chlorinated Organics
- AFCEC (2007) Protocol for In Situ Bioremediation of Chlorinated Solvents Using Edible Oil
- U.S. EPA (2006) Engineering Issue on In Situ and Ex Situ Biodegradation Technologies for Remediation of Contaminated Sites

# Additional Resources (cont.)

- ESTCP (2005) Technology White Paper on Chlorinated Solvent Bioaugmentation
- AFCEC et al. (2004) Principles and Practices of Enhanced Anaerobic Bioremediation of Chlorinated Solvents
- Mahendra S, Alvarez-Cohen L. 2005. Pseudonocardia dioxanivorans sp. nov., a novel actinomycete that grows on 1,4dioxane. Int. J. Syst. Evol. Microbiol.
- Zenker, M.J., R.C. Borden, and M.A. Barlaz. 2003. "Occurrence and Treatment of 1,4-Dioxane in Aqueous Environments," Env. Eng. Sci., 20(5), pp. 423-432.
- Sales CM, Mahendra S, Grostern A, Parales RE, Goodwin LA, Woyke T, Nolan M, Lapidus A, Chertkov O, Ovchinnikova G, Sczyrba A, Alvarez-Cohen L. 2011. Genome sequence of the 1,4-dioxane-degrading Pseudonocardia dioxanivorans strain CB1190.
- Yuncu, B., J.L. Keener, R.C. Borden, S.D. Richardson, K. Glover, and A. Bodour. 2014. "Bioremediation of Commingled 1,4-Dioxane and Chlorinated Solvent Plumes," In
- Proceedings of the Battelle Ninth International Conference on Remediation of Chlorinated and Recalcitrant Compounds, Monterey, CA, May 19-22.

# **NAVFAC Points of Contact**

- Arun Gavaskar (NAVFAC EXWC)
  - -(805) 982-1661
  - -arun.gavaskar@navy.mil
- Tony Danko (NAVFAC EXWC)
  - -(805) 982-4805
  - -anthony.danko@navy.mil



**ENGINEERING AND EXPEDITIONARY WARFARE CENTER** 

# **Questions and Answers**

94 Wrap-Up

**RITS 2017: Enhanced In Situ Bioremediation – State of the Practice**