Perfluoroalkyl Substances (PFAS) – Current Insights on the Collection and Analysis of Environmental Samples

LISA OLSEN, JAMES GRAY, AND JERRY CASILE USGS WATER MISSION AREA



## Why so complicated?

- 1. PFAS are complex analytes with unusual properties.
- 2. PFAS have interesting peculiarities in terms of distribution in the environment.
- 3. Our sampling supplies and equipment can be sources or have "active" surfaces.
- 4. Laboratory best practices and quality assurance are needed.
- 5. There is a tension between standardization of methods vs. changes that could result in improvement.

## Basis for this presentation

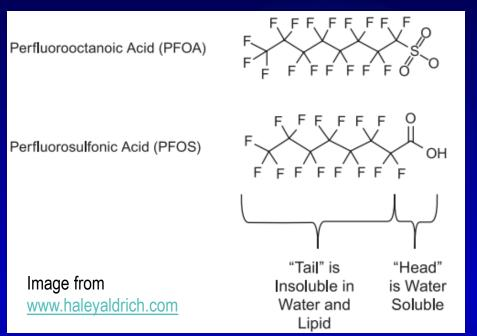
Past and present PFAS studies in the USGS

- DOD, USEPA, and States (DE, NJ, VT, NY, etc.)
- Monitoring & occurrence studies
- Comprehensive fate & transport (e.g., Cape Cod)
- Biodegradation and effects of mixtures
- Sampling protocols by Jerry Casile & others
- Laboratory method development by James Gray
- USGS PFAS Collaboration workgroup

# 1. PFAS are complex analytes with unusual properties.

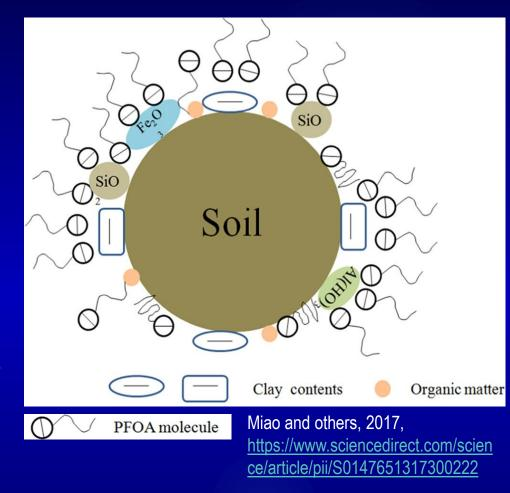
- PFAS compounds tend to be stable, resistant to breakdown, owing to the strength of the C-F bonds
- Many PFAS molecules act as surfactants, with a water-soluble "head" ...but the "tail" end is insoluble in water or oils





# 1. PFAS are complex analytes with unusual properties.

- Don't fit traditional K<sub>OC</sub>-based sorption isotherms
- Entropy-driven sorption in spite of anionic structure
- Simultaneously highly water soluble and highly particle reactive
- Tend to accumulate at interfaces



# 1. PFAS are complex analytes with unusual properties.

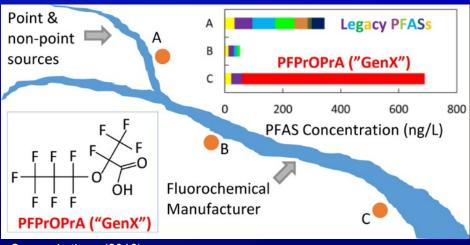
#### Long-chain (6 or more carbons)

- ▶ perfluoroalkyl carboxylic acids (PFCAs) with ≥8 carbons, including PFOA
- ▶ perfluoroalkane sulfonates (PFSAs) with ≥6 carbons, including perfluorohexane sulfonic acid (PFHxS) and perfluorooctane sulfonic acid (PFOS).

#### Short-chain (< 6 carbons)</p>

- Precursors, including fluorotelomer alcohols
- Branched vs. straight-chain isomers

#### Degradates



"The number of PFAS compounds that might be a cause of concern is thought to be in the hundreds and continues to grow." Since the phase-out of PFOA and PFOS, companies have shifted to short-chain PFAS such as GenX, which is now a significant concern in the Cape Fear Watershed in North Carolina. -- https://www.asdwa.org/pfas/

Sun and others (2016)

# 2. PFAS have interesting peculiarities in terms of distribution in the environment.

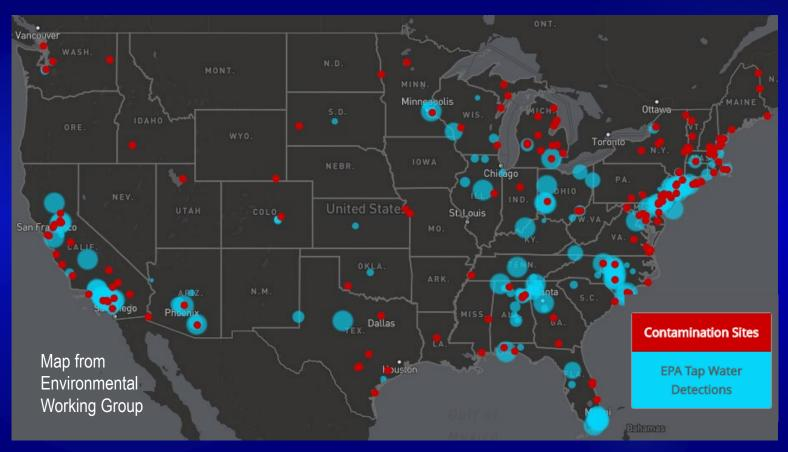


# 2. PFAS have interesting peculiarities in terms of distribution in the environment.

- Major sources of PFAS compounds include industrial and municipal wastewater treatment plants (WWTPs), fire-fighting incidents/training areas, and landfills (Eschauzier et al., 2012; Ahrens and Bundschuh, 2014; Hu et al., 2016)
- Point releases vs. areal releases vs. nonpoint
- Concentration thresholds relevant to human heath are very small: USEPA lifetime health advisory level for PFOS and PFOA (8-carbon homologues) is 0.070 µg/L

# 2. PFAS have interesting peculiarities in terms of distribution in the environment.

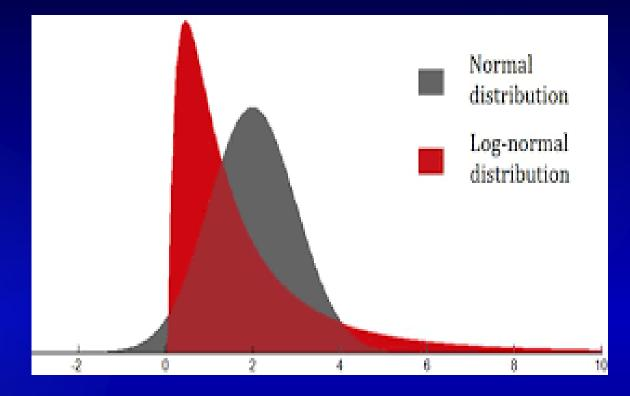
▶ Spills can have high concentrations (>2,000 µg/L)



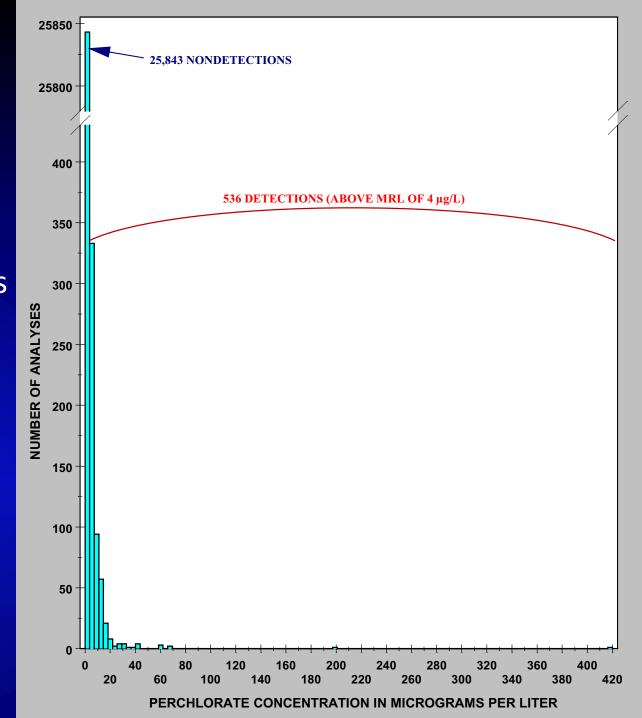
### **Contaminants that emanate from a point source:**

F

Contaminants from point sources usually don't follow a normal distribution.



Contaminants from point sources usually don't follow a normal distribution.



x					Х																X				
							Х							Х											
		Х							Х							Х							Х		
				Х							Х							Х							
													Х							Х					Х
	Х					Х																Х			
								Х							Х										
			Х							Х							Х							Х	
												х							x						
х					Х																Х				
							х							X	<b>U</b>										
		Х							Х							X							Х		
				Х							X							X							
																				Х					Х
	Х					Х							Х									Х			
								Х							Х										
			Х							Х							Х							Х	
												Х							Х						
Х					Х									Х							Х				
							Х																		
		Х							х							х							Х		
											Х							Х							х

- Repulsions and attractions, not just "sorption"
- Materials that can sorb PFAS
  - Glass
  - Low-density polyethylene (LDPE) plastic
  - Polypropylene (depending on chain length of the molecule)
- Most commonly used filters use these materials.
- Centrifugation vs. filtering to remove particles.

- Materials that can leach PFAS
  - ► Fluoropolymers: Teflon, PTFE, FEP, etc.
  - Anything with "fluoro" in its name.
  - Any material that sorbed PFAS and is reused.
- Blank water and reagents should be PFAS-free and freshly opened.
  - ► Fisher "Optima" LC/MS-grade blank water
  - ▶ If in doubt, test it.

Protocols in the literature

USEPA Method 537 & USEPA Technical Brief

- DOD (<u>https://www.denix.osd.mil/army-pfas/home/</u>)
- States (for example, Massachusetts DEP)
- ▶ NGWA, ITRC, TetraTech, etc.

- Waterproof items clothing, boots, treated fabrics in vehicles, waterproof labels, paper, etc.
- New clothing / washed with fabric softener.
- Personal care items Some cosmetics, insect repellant, sunscreen.
- Unwashed hands

What's in contact with the sample?

### Materials that can be used

- Stainless steel, brass, copper
- ► HDPE plastic, silicone
- Nitrile or polyethylene (for gloves)
- Bennett pump (as produced)
- Materials that are tested prior to use



Copper tubing (reusable)



HDPE tubing (disposable)



Stainless-steel Swagelok fitting (reusable)



Tufflite adapter (disposable)



# 4. Laboratory best practices and quality assurance are needed.

### ► Field QC

- Equipment blanks for supplies and materials (or combinations thereof)
- Field blanks to assess effectiveness of SOPs at preventing contamination (especially at low levels)
- If contamination is identified, need enough field blanks for characterizing the frequency and magnitude of the contamination.
- Replicates and spare samples are particularly important when working in difficult matrixes, such as wastewater effluent, sediment, or tissue.

## 4. Laboratory best practices and quality assurance are needed.

### Laboratory Practices

- Method in development at USGS National Water Quality Laboratory (NWQL) for >20 compounds.
- LC/MS/MS with negative electrospray ionization conditions (Agilent 6495 triple-quadrupole)
- ▶ Plan to use weak-ion-exchange (WAX) SPE
- All consumables are polypropylene or similar plastic (no PTFE or glass). Removed all PTFE tubing from LC flow path, replaced with PEEK or stainless steel
- Eliminated filtration Using centrifugation for particle removal

# 4. Laboratory best practices and quality assurance are needed.

### Laboratory Practices

- New NWQL method will be extensively tested prior to making it available for USGS studies.
- Weber & others (ES&T 2017) method used for Cape Cod study



Photo credit: Denis LeBlanc, USGS

# 5. There is a tension between standardization vs. changes that could result in improvement.

- Monitoring for regulatory compliance? Use labs and methods approved by the regulatory entity.
  - ▶ USEPA Method 537 from a laboratory accredited for UCMR.
  - Department of Defense (DOD) PFAS laboratory accreditation program
- Modifications of EPA 537 for additional matrixes, compounds, etc.

"EPA is not aware of a standardized description of the modified methods, nor is the Agency aware of studies that have validated the performance of these modified methods across multiple laboratories. Therefore, EPA cannot address the performance of "Modified Method 537" in a general manner. If you are considering using a modified method 537 to analyze a sample, EPA recommends that you evaluate its appropriateness relative to your goals for the data and data-quality objectives." 5. There is a tension between standardization vs. changes that could result in improvement.

- Modifications of EPA SW 846 Method
- Full-scan vs. selected-ion monitoring
- Total organic fluorine (TOF)

#### How to balance?

- Use a combination of multiple methods.
- Ensure that the laboratory provides sufficient QC (e.g., use of isotopically labeled standards, etc.)
- ▶ Use field QC to supplement the laboratory QC.

## Thank you!!

### LISA OLSEN, JAMES GRAY, AND JERRY CASILE USGS WATER MISSION AREA

